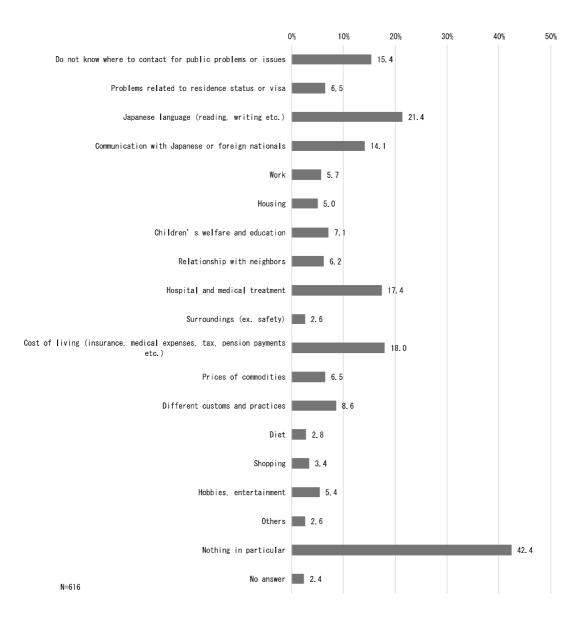
3. Daily Life Problems and Community Activities

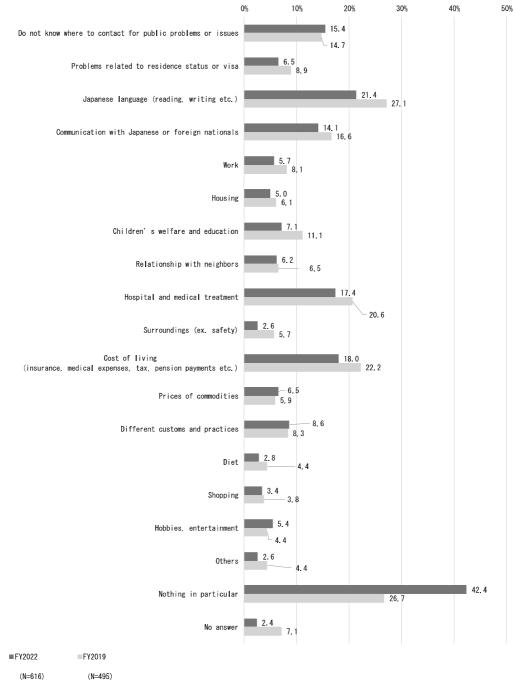
Q14 Do you have any inconveniences or problems in your daily life? (Circle all applicable answers)

Excluding "nothing in particular," the most common response was "Japanese language (reading, writing, etc.)" at 21.4%, followed by "Cost of living (including insurance, medical expenses, tax, pension payments, etc.)" at 18.0% and "hospital and medical treatment" at 17.4%.

Compared to theprevious survey, "Japanese language (reading, writing, etc.)" decreased by 5.7 points, "Hospitals and medical treatment" decreased by 3.2 points, "Not knowing where to contact for public problems or issues" increased by 0.7 points.



Comparison with the previous survey



(N=616)

94

										(%)
Nationality	Do not know where to contact for public problems or issues	Problems related to residence status or visa	Japanese language (reading, writing etc.)	Communicati on with Japanese or foreign nationals	Work	Housing		Relationship with neighbors	Hospital and medical treatment	Surroundings (ex.safety)
Total(N=616)	15.4	6.5	21.4	14.1	5.7	5.0	7.1	6.2	17.4	2.6
North America (N=104)	12.5	4.8	26.0	15.4	5.8	4.8	2.9	1.9	18.3	0.0
Republic of Korea/North Korea(N=76)	15.8	10.5	7.9	3.9	5.3	5.3	9.2	3.9	15.8	3.9
China/Taiw an (N=199)	15.1	8.5	8.5	11.1	4.5	4.0	9.0	9.0	17.1	3.0
Europe(N=105)	13.3	2.9	31.4	19.0	6.7	6.7	7.6	5.7	17.1	1.9
Other Asian Oceanic RegionN=109)	20.2	6.4	34.9	19.3	8.3	5.5	5.5	7.3	19.3	4.6
Others (N=28)	17.9	0.0	42.9	21.4	3.6	7.1	7.1	3.6	10.7	0.0
Nationality	Cost of living (insurance, medical expenses, tax, pension payments etc.)	Prices of commodities	Different customs and practices	Diet	Shopping	Hobbies, entertainment	Others	Nothing in particular	No answer	
Total(N=616)	18.0	6.5	8.6	2.8	3.4	5.4	2.6	42.4	2.4	
North America (N=104)	15.4	1.0	5.8	2.9	3.8	5.8	2.9	46.2	1.9	
Republic of Korea/North Korea(N=76)	19.7	7.9	10.5	1.3	0.0	3.9	1.3	48.7	1.3	
China/Taiw an (N=199)	17.1	5.5	10.1	1.5	3.0	4.0	1.0	46.7	2.0	l
Europe(N=105)	15.2	2.9	11.4	2.9	3.8	10.5	5.7	41.9	1.0	
Other Asian Oceanic RegionN=109)	22.0	14.7	5.5	4.6	5.5	3.7	3.7	30.3	2.8	
Others (N=28)	25.0	10.7	3.6	7.1	3.6	7.1	0.0	32.1	7.1	1

Inconveniences or problems in daily life x Residency status

										(%)
Residency status in Japan	Do not know where to contact for public problems or issues	Problems related to residence status or visa	Japanese language (reading, writing etc.)	Communicati on with Japanese or foreign nationals	Work	Housing	Children's welfare and education	Relationship with neighbors	Hospital and medical treatment	Surroundings (ex.safety)
Total (N=616)	15.4	6.5	21 4	14 1	57	5.0	71	6.2	17 4	26
Permanent Resident(N=258)	13.2	3.1	14.0	8.1	4.7	4.7	8.9	4.7	11.2	4.3
Dependent(N=55)	20.0	3.6	40.0	30.9	10.9	0.0	7.3	5.5	25.5	0.0
Engineer/Specialist in Technologies/Humanities/International Services(N=101)	15.8	8.9	17.8	15.8	9.9	8.9	4.0	13.9	20.8	1.0
Special Permanent Resident(N=12)	0.0	0.0	0.0	0.0	0.0	0.0	0.0	0.0	0.0	0.0
Management(N=28)	28.6	10.7	17.9	7.1	7.1	7.1	17.9	7.1	25.0	0.0
Spouse or Child of Japanese National (N=22)	18.2	22 7	36 4	13.6	4 5	4 5	0.0	0.0	13.6	0.0
Intra-company Transferee(N=18)	22.2	5.6	27.8	27.8	0.0	0.0	11 1	0.0	33.3	0.0
Designated Activities (N=13)	7.7	7.7	53.8	15.4	7.7	15.4	0.0	15.4	15.4	15.4
Student(N=22)	91	27.3	91	91	0.0	0.0	0.0	4 5	18.2	0.0
Long-Term resident (N=21)	4.8	4.8	23.8	9.5	9.5	4.8	4.8	0.0	28.6	0.0
Highly skilled professional (N=35)	17.1	5.7	34.3	25.7	0.0	2.9	5.7	5.7	22.9	0.0
Special fields Worker (N=6)	0.0	0.0	50.0	50.0	0.0	0.0	16.7	16.7	33.3	0.0
Specified skilled w orker (N=3)	33.3	0.0	0.0	0.0	0.0	33.3	0.0	0.0	0.0	0.0
Spouse or Child of Permanent Resident (N=8)	37.5	0.0	25.0	12.5	0.0	12.5	12.5	12.5	25.0	0.0
Others (N=11)	36.4	9.1	54.5	36.4	9.1	9.1	9.1	0.0	27.3	18.2
Residencystatus in Japan	Cost of living (insurance, medical expenses, tax, pension	Prices of commodities	Different customs and	Diet	Shopping	Hobbies,	0.1	Nothing in		
	payments etc.)	commodities	practices	Dick	Shopping	entertainment	Others	particular	No answer	
Total(N=616)	payments	6. 5		2.8	3. 4	entertainment	Others	particular	No answer	
Total(N=616) Permanent Resident(N=258)	payments etc.)		practices							
	payments etc.) 18.0	6.5	practices 8.6	2.8	3.4	5.4	2.6	42.4	2.4	
Permanent Resident(N=258) Dependent(N=55) Engineer/Specialist in Technologies/Humanties/International Services(N=101)	payments etc.) 18.0 17.1	6.5 5.0 5.5 5.9	practices 8. 6 8. 5	2.8	<u>3.4</u> 1.9	<u>5.4</u> 1.9	2.6	42.4 51.2	<u>2.4</u> 3.5	
Permanent Resident(N=258) Dependent(N=55) Engineer/Spocialist in Technologies/Humanities/International Services(N=101) Special Permanent Resident(N=12)	payments etc.) 18.0 17.1 14.5	6.5 5.0 5.5	practices 8.6 8.5 9.1	2.8 1.2 3.6	<u>3.4</u> <u>1.9</u> 9.1	5.4 1.9 7.3	2.6 1.9 1.8	42.4 51.2 32.7	2.4 3.5 1.8	
Permanent Resident(N=258) Dependent(N=55) Engineer/Specialist in Technologies/Humanties/International Services(N=101)	payments etc.) 18.0 17.1 14.5 23.8	6.5 5.0 5.5 5.9	practices	2.8 1.2 3.6 5.0	3.4 1.9 9.1 1.0	5.4 1.9 7.3 9.9	2.6 1.9 1.8 3.0	42.4 51.2 32.7 36.6	2.4 3.5 1.8 2.0	
Permanent Resident(N=258) Dependent(N=55) Engineer/Spocialist in Technologies/Humanities/International Services(N=101) Special Permanent Resident(N=12)	payments etc.) 18. 0 17. 1 14. 5 23. 8 0. 0	6.5 5.0 5.5 5.9 8.3	practices 8.6 8.5 9.1 11.9 0.0	2 8 1 2 3 6 5 0 0 0	3.4 1.9 9.1 1.0 0.0	5.4 1.9 7.3 9.9 0.0	2.6 1.9 1.8 3.0 0.0	42.4 51.2 32.7 36.6 91.7	2.4 3.5 1.8 2.0 0.0	
Permanent Resident(N=258) Dependent(N=55) Engineer/Spocialst an Technologies/Humanites/International Services(N=107) Special Permanent Resident(N=12) Management(N=28)	payments etc.) 18.0 17.1 14.5 23.8 0.0 10.7	6.5 5.0 5.5 5.9 8.3 3.6	8.6 8.5 9.1 11.9 0.0 3.6	2.8 1.2 3.6 5.0 0.0 0.0	3.4 1.9 9.1 1.0 0.0 0.0 4.5 5.6	5.4 1.9 7.3 9.9 0.0 3.6	2.6 1.9 1.8 3.0 0.0 7.1	42.4 51.2 32.7 36.6 91.7 32.1	2.4 3.5 1.8 2.0 0.0 0.0	
Permanent Resident(N=258) Dependent(N=55) Ergheer/Specials In Technologies/Humitics/International Services(N=101) Special Permanent Resident(N=12) Management(N=28) Spouse or Child of Japanese National(N=22) Intra-company Transferee (N=18) Designated Activities (N=13)	payments etc.) 18.0 17.1 14.5 23.8 0.0 10.7 18.2 0.0 46.2	6.5 5.0 5.5 5.9 8.3 3.6 0.0	8.6 8.5 9.1 11.9 0.0 3.6 9.1	2.8 1.2 3.6 5.0 0.0 0.0 0.0	3.4 1.9 9.1 1.0 0.0 0.0 4.5	5.4 1.9 7.3 9.9 0.0 3.6 0.0	2.6 1.9 1.8 3.0 0.0 7.1 0.0	42.4 51.2 32.7 36.6 91.7 32.1 36.4	2.4 3.5 1.8 2.0 0.0 0.0 0.0	
Permanent Resident(N=258) Dependent(N=55) Engineer/Speciale In Technologies/Humanites/International Services(N=107) Special Permanent Resident(N=12) Management(N=28) Spouse or Child of Japanese National(N=22) Intra-company Transferee (N=18) Designated Activities (N=13) Student(N=22)	payments etc.) 18. 0 17. 1 14. 5 23. 8 0, 0 10. 7 18. 2 0, 0	6.5 5.0 5.5 5.9 8.3 3.6 0.0 11.1	practices 8.6 8.5 9.1 11.9 0.0 3.6 9.1 5.6	2.8 1.2 3.6 5.0 0.0 0.0 0.0 0.0 5.6	3.4 1.9 9.1 1.0 0.0 0.0 4.5 5.6	5.4 1.9 7.3 9.9 0.0 3.6 0.0 11.1	2.6 1.9 1.8 3.0 0.0 7.1 0.0 16.7	42.4 51.2 32.7 36.6 91.7 32.1 36.4 38.9	2.4 3.5 1.8 2.0 0.0 0.0 0.0 0.0	
Permanent Resident(N=258) Dependent(N=55) Engineer/spoolate in Technologies/turnarities/International Services(N=107) Special Permanent Resident(N=12) Management(N=28) Spouse or Child of Japanese National(N=22) Intra-company Transferee (N=18) Designated Activities (N=13) Student(N=22) Long-Term resident(N=21)	payments etc.) 18.0 17.1 14.5 23.8 0.0 10.7 18.2 0.0 46.2	6.5 5.0 5.5 5.9 8.3 3.6 0.0 11.1 38.5	8.6 8.5 9.1 11.9 0.0 3.6 9.1 5.6 15.4 5.6 5.4	2.8 1.2 3.6 5.0 0.0 0.0 0.0 5.6 7.7	3. 4 1. 9 9. 1 1. 0 0. 0 0. 0 4. 5 5. 6 15. 4	5. 4 1. 9 7. 3 9. 9 0. 0 3. 6 0. 0 11. 1 15. 4	2.6 1.9 1.8 3.0 0.0 7.1 0.0 16.7	42.4 51.2 32.7 36.6 91.7 32.1 36.4 38.9 7.7	2.4 3.5 1.8 2.0 0.0 0.0 0.0 0.0 0.0	
Permanent Resident(N=258) Dependent(N=55) Engineer/specialar transformational services (N=107) Special Permanent Resident(N=12) Management(N=28) Spouse or Child of Japanese National(N=22) Intra-company Transferee (N=18) Designated Activities (N=13) Student(N=22) Long-Term resident(N=21) Highly skilled professional (N=35)	payments etc.) 18.0 17.1 14.5 23.8 0.0 10.7 18.2 0.0 46.2 27.3 28.6 17.1	6.5 5.0 5.5 5.9 8.3 3.6 0.0 11.1 38.5 9.1	8 6 8 5 9 1 11 9 0 0 3 6 9 1 5 6 15 4 4 5 9 2 9 2	2.8 1.2 3.6 5.0 0.0 0.0 0.0 5.6 7.7 4.5 0 2.9	3.4 1.9 9.1 1.0 0.0 4.5 5.6 15.4 0.0	5.4 1.9 7.3 9.9 0.0 3.6 0.0 11.1 15.4 9.1 4.8 11.4	2.6 1.9 1.8 3.0 0.0 7.1 0.0 16.7 0.0 0.0	42. 4 51. 2 32. 7 36. 6 91. 7 32. 1 36. 4 38. 9 7. 7 45. 5 38. 1 37. 1	2.4 3.5 1.8 2.0 0.0 0.0 0.0 0.0 0.0 0.0 0.0	
Permanent Resident(N=258) Dependent(N=55) Engineer/spoolate in Technologies/turnarities/International Services(N=107) Special Permanent Resident(N=12) Management(N=28) Spouse or Child of Japanese National(N=22) Intra-company Transferee (N=18) Designated Activities (N=13) Student(N=22) Long-Term resident(N=21)	payments etc.) 18.0 17.1 14.5 23.8 0.0 10.7 18.2 0.0 46.2 27.3 28.6	6.5 5.0 5.5 3.6 0.0 11.1 38.5 9.1 4.8	8.6 8.5 9.1 11.9 0.0 3.6 9.1 5.6 1.5.4 4.5 9.5	2.8 1.2 3.6 5.0 0.0 0.0 0.0 5.6 7.7 4.5 0.0	3.4 1.9 9.1 1.0 0.0 4.5 5.6 15.4 0.0 4.8	5.4 1.9 7.3 9.9 0.0 3.6 0.0 11.1 15.4 9.1 4.8	2.6 1.9 1.8 3.0 0.0 7.1 0.0 16.7 0.0 0.0 0.0	42.4 51.2 32.7 36.6 91.7 32.1 36.4 38.9 7.7 45.5 38.1	2.4 3.5 1.8 2.0 0.0 0.0 0.0 0.0 0.0 0.0 0.0 4.8	
Permanent Resident(N=258) Dependent(N=55) Engineer/specialar transformational services (N=107) Special Permanent Resident(N=12) Management(N=28) Spouse or Child of Japanese National(N=22) Intra-company Transferee (N=18) Designated Activities (N=13) Student(N=22) Long-Term resident(N=21) Highly skilled professional (N=35)	payments etc.) 18.0 17.1 14.5 23.8 0.0 10.7 18.2 0.0 46.2 27.3 28.6 17.1	$\begin{array}{c} 6.5\\ 5.0\\ 5.5\\ 5.9\\ 3.3.6\\ 0.0\\ 11.1\\ 38.5\\ 9.1\\ 4.8\\ 8.6\\ 0.0\\ 0.0\\ \end{array}$	8 6 8 5 9 1 11 9 0 0 3 6 9 1 5 6 15 4 4 5 9 2 9 2	2.8 1.2 3.6 5.0 0.0 0.0 0.0 5.6 7.7 4.5 4.5 0 2.9	3 4 1.9 9.1 0.0 0.0 4.5 5.6 15.4 0.0 4.8 8.6	5.4 1.9 7.3 9.9 0.0 3.6 0.0 11.1 15.4 9.1 4.8 11.4	2.6 1.9 1.8 3.0 0.0 7.1 1 0.0 0 0.0 0.0 0.0 0.0 0.0 0.0 0.0	42. 4 51. 2 32. 7 36. 6 91. 7 32. 1 36. 4 38. 9 7. 7 45. 5 38. 1 37. 1	2 4 3 5 1 8 2 0 0 0 0 0 0 0 0 0 0 0 0 0 0 0 0 0 0 0	
Permanent Resident(N=258) Dependent(N=55) Engewei/Spacials in Technologie/ImmatuseInternational Services (N=107) Special Permanent Resident(N=12) Management (N=28) Spouse or Child of Japanese National (N=22) Intra-company Transferee (N=18) Designated Activities (N=13) Student (N=22) Long-Term resident (N=21) Highly skilled professional (N=35) Special fields Worker (N=6)	paynents etc.) 18.0 17.1 14.5 23.8 0,0 10.7 18.2 0,0 46.2 27.3 28.6 17.1 16.7	6.5 5.0 5.5 5.9 8.3 3.6 0.0 11.1 38.5 9.1 4.8 8.6 0.0	8 6 8 5 9 1 11 9 0 0 3 6 9 1 5 6 15 4 4 5 9 5 2 9 16 7	2.8 1.2 3.6 5.0 0.0 0.0 5.6 7.7 4.5 0.0 2.9 16.7	3.4 1.9 9.1 1.0 0.0 4.5 5.6 15.4 0.0 4.8 8.6 0.0	5.4 1.9 7.3 9.9 0.0 3.6 0.0 11.1 15.4 9.1 4.8 11.4 16.7	2.6 1.9 1.8 3.0 0.0 7.1 0.0 16.7 0.0 0.0 0.0 0.0 0.0 0.0 0.0	42 4 51.2 32.7 36.6 91.7 32.1 36.4 38.9 7.7 45.5 38.1 37.1 33.3	2.4 3.5 1.8 2.0 0.0 0.0 0.0 0.0 0.0 0.0 0.0 0.0 0.0	

Inconveniences or problems in daily life x Years of living in Japan

										(%)
Total number of years you have lived in Japan	Do not know where to contact for public problems or issues	Problems related to residence status or visa	Japanese language (reading, writing etc.)	Communicati on with Japanese or foreig n nationals	Work	Housing	Children's welfare and education	Relationship with neighbors	Hospital and medical treatment	Surroundings (ex.safety)
Total (N=616)	15.4	6.5	21.4	14.1	5.7	5.0	7.1	6.2	17.4	2.6
Less than 1 year (N=56)	26.8	3.6	41.1	26.8	5.4	0.0	0.0	5.4	25.0	0.0
1 to 3 years (N=80)	18.8	8.8	38.8	28.8	8.8	5.0	6.3	10.0	27.5	2.5
3 to 5 years (N=68)	20.6	5.9	33.8	19.1	5.9	8.8	2.9	5.9	20.6	4.4
5 to 10 years (N=112)	11.6	7.1	15.2	15.2	6.3	5.4	11.6	9.8	17.0	1.8
10 to 20 years (N=125)	17.6	5.6	14.4	11.2	7.2	8.0	13.6	7.2	19.2	4.0
20 years or more (N=157)	8.3	7.0	9.6	2.5	2.5	2.5	4.5	1.9	7.6	1.3
Total number of years you have lived in Japan	Cost of living (insurance, medical expenses, tax, pension payments etc.)	Prices of commodities	practices		Shopping	Hobbies, entertainment		Nothing in particular	No answer	
Total (N=616)	18.0							42.4	2.4	
Less than 1 year (N=56)	5.4	8.9	7.1	3.6	7.1	7.1	3.6	32.1	1.8	ļ
1 to 3 years (N=80)	18.8	10.0	12.5	7.5	10.0	12.5	5.0	27.5	0.0	ł
3 to 5 years (N=68)	26.5	4.4	17.6	2.9	0.0	1.5	1.5	30.9	1.5	ł
5 to 10 years (N=112)	19.6	3.6	8.0	1.8	3.6	8.0	1.8	42.9	1.8	ł
10 to 20 years (N=125)	24.8	8.0	8.8	3.2	3.2	6.4	4.0	38.4	0.8	4
20 years or more (N=157)	12.7	5.1	3.8	0.6	0.6	0.6	0.6	63. 7	4.5	1

Inconveniences or problems in daily life x Area of residence

The area you live in	Do not know where to contact for public problems or issues	Problems related to residence status or visa	Japanese language (reading, writing etc.)	Communica tion with Japanese or foreign nationa l s	Work	Housing	welfare and	Relationship with neighbors		Surroundir s (ex safety)
Total (N=616)	15.4	6.5	21.4	14.1	5.7	5.0	7.1	6.2	17.4	2.
Shiba area (N=138)	11.6	7.2	20.3	13.0	7.2	5.1	10.1	6.5	15.9	1
Azabu area (N=203)	14.8	5.4	26.1	17.7	5.4	4.9	5.4	4.9	21.7	3.
Akasaka area (N=83)	13.3	9.6	21.7	4.8	3.6	2.4	3.6	3.6	13.3	3.
Takanawa area (N=89)	16.9	5.6	19.1	13.5	6.7	7.9	4.5	7.9	10.1	2.
Shibaura Konan area(N=100)	23.0	6.0	15.0	16.0	5.0	5.0	12.0	9.0	21.0	3.
The area you live in	medical expenses, tax, pension payments etc.)	Prices of commoditie s	Different customs and practices	Diet	Shopping	Hobbies, entertainme nt	Others	Nothing in particular	No answer	1
Total (N=616)	18.0					5.4		42.4	2.4	
Shiba area (N=138)	21.0	5.8	10.1	0.7	5.1	4.3	1.4	40.6	2.9	
Azabu area (N=203)	17.2	6.4	6.9	2.5	2.5	5.9	3.0	41.9	1.0	
Akasaka area (N=83)	9.6	3.6	2.4	1.2	2.4	3.6	6.0	44.6	3.6	
Takanawa area (N=89)	20.2	6.7	9.0	3.4	3. 4	4.5	2. 2	49.4	1.1	
Shibaura Konan area (N=100)	21.0	10.0	15.0	7.0	4.0	8.0	1.0	39.0	3.0	

Inconveniences or problems in daily life x Annual income

										(%)
Annual income	Do not know where to contact for public problems or issues	Problems related to residence status or visa	Japanese language (reading, writing etc.)	Communica tion with Japanese or foreign nationals	Work	Housing		with		Surrounding s (ex. safety)
Total (N=616)	15.4	6.5	21.4	14.1	5.7	5.0	7.1	6.2	17.4	2.6
¥2,000,000 or less (N=133)	15.8	6.8	23.3	14.3	7.5	4.5	8.3	2.3	16.5	3.0
¥2,000,000~¥5,000,000 (N=103)	11.7	8.7	23.3	13.6	11.7	4.9	7.8	10.7	13.6	2.9
¥5,000,000~¥8,000,000 (N=65)	6.2	7.7	10.8	6.2	3.1	4.6	0.0	1.5	10.8	1.5
¥8,000,000~¥10,000,000 (N=48)	12.5	6.3	12.5	16.7	2.1	6.3	6.3	8.3	10.4	2.1
¥10,000,000 or more (N=239)	19. 2	4.6	24. 3	16.3	3.8	4.6	7.5	7.1	23.4	2.5
Annual income	Cost of living (insurance, medical expenses, tax, pension payments etc.)	Prices of commoditie s	Different customs and practices	Diet	Shopping	Hobbies, entertainme nt	Others	Nothing in particular	No answer	
Total (N=616)	18.0	6.5		2.8		5.4	2.6	42.4	2.4	
¥2,000,000 or less (N=133)	22.6	10.5	4.5	2.3	3.8	4.5	0.8	39.1	2.3	
¥2,000,000~¥5,000,000 (N=103)	25.2	9.7	10.7	2.9	2.9	3.9	1.0	37.9	1.9	
¥5,000,000~¥8,000,000 (N=65)	18.5	3.1	12.3	1.5	1.5	6.2	1.5	61.5	1.5	
¥8.000.000~¥10.000.000 (N=48) ¥10.000.000 or more (N=239)	14.6 13.0	6.3 4.2	14.6	6.3 2.9	4.2	4.2 6.3	0.0	50.0 41.0	0.0	

Q14-2 For respondents who chose 1~17 in Q14. Could you describe it specifically? (in either Japanese, English, Korean or Chinese)

We have received 259 responses. The following are some of the replies.

Do not know where to contact for public problems or issues

Admin matters (especially related to public institutions/financial institutions) are usually difficult to understand for foreigners and involve a lot of inefficiency (i.e. unable to submit things online etc.) (Female/40 to 49/Other Asian and Oceanic Regions/Shiba area)

Because all notices regarding tax are written in Japanese, I don't understand what it written or what I am required to do, very often. (Female/30 to 39/Other/Shibaura-konan area)

Japanese language (reading, writing etc.)

I don't understand Japanese very well, so I try not to get involved with people too much in order to avoid getting into trouble.

(Male/30 to 39/Europe/Shiba area)

I can't speak Japanese well, so I face many difficulties. I would love to learn Japanese through an online evening class for free, so that I can eliminate inconveniences and misunderstandings. (Female/30 to 39/Europe/Takanawa area)

Communication with Japanese or foreign nationals

I don't have many opportunities to make Japanese friends, and I feel that my interaction with my Japanese colleagues is almost limited to work. I think it would be helpful if there is a local event where both foreigners and Japanese people in the area could gather and participate easily. (Male/30 to 39/China/Taiwan/Shibaura-konan area)

I always face some kind of problems. Thanks to the kindness of the Japanese people most of the problems are solved.

(Male/70 or over/Europe/Azabu area)

Public signs and notices are mainly in Japanese. It would be helpful for foreigners if they were written with English as well.

(Female/40 to 49/Other Asian and Oceanic Regions/Shiba area)

I often feel lonely in Japan. I don't know which sport or entertainment to participate in. (Female/30 to 39/Other/Shibaura-konan area)

Due to my poor Japanese ability, I often have difficulty communicating with Japanese people at work. (Male/20 to 29/China/Taiwan/Shiba area)

Children's welfare and education

Including the entrance exam for junior high school, there are many difficulties regarding children's education, especially when considering the direction and plans afterward. I would like more various information about education paths regarding attending public schools.

(Female/40 to 49/Korea/North Korea/Azabu area)

Hospital and medical treatment

I don't know where to contact in an emergency, and which medical department I should visit. Since I cannot explain my symptoms correctly in Japanese, I would need to find a hospital or a clinic where I can use English or Chinese.

(Feamale/30 to 39/China/Taiwan/Akasaka area)

Environment (ex.safety)

Minato City has no initiatives for sustainability. There are few actions taken for energy saving, circular economy or any measures for better recycling. (Male/40 to 49/Europe/Akasaka area)

On Daily Lives

Prices of commodities

Prices in Minato City are higher than in other areas, so I don't think I will live in Minato City if it is possible.

(Female/60 to 69/China/Taiwan/Azabu area)

Diet

Many ingredients I am used to in my home country are not available. (Female/20 to 29/Europe/Shibaura-konan area)

Shopping

There is no big supermarket nearby, so it is inconvenient for shopping. (Female/60 to 69/China/Taiwan/Azabu area)

Different customs and practices

I don't know how to get along with my neighbors because Japanese customs are different. Whether or not to say hello after moving in, and so on. (Male/20 to 29/China/Taiwan/Shibaura-konan area)

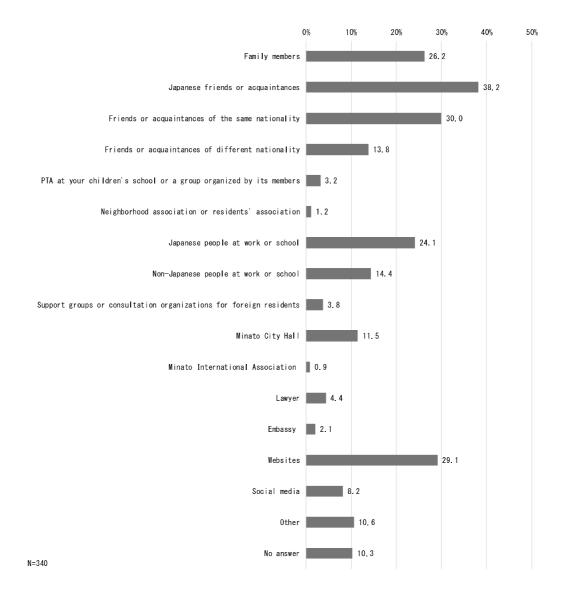
Hobbies and entertainment

Finding information about entertainment is difficult. I want to learn Japanese culture such as Japanese painting and flower arrangement, but there are very few classes in English and the cost is high. It would be great if Minato City could offer classes on Japanese hobbies and arts at low prices.

(Female/30 to 39/Other Asian and Oceanic Regions/Akasaka area)

Q14-3 For respondents who chose 1~17 in Q14. Who did you consult to solve the problems? (Circle all applicable answers)

Many people seem to rely on Japanese friends and acquaintances as a way to solve the "inconveniences in life" listed in Question 14. "Japanese friends or acquaintances" was the as a solution to the problem for 38.2% of respondent. A large number of respondents (30.0%) answered, "Friends or acquaintances of the same nationality." It can be said that friends and acquaintances are reliable for people. In addition, 37.3% of respondents answered that they looked up "Websites" or "Social media," and it can be inferred that website and social media are playing a major role as a way to obtain information related to life in Japan.



99

A solution to the problem x Nationality or region

-			•	•					
									(%)
Nationality	Family members	Japanese friends or acquaintanc es	acquaintanc	Friends or acquaintanc es of different nationality	PTA at your children's school or a group organized by its members	Neighborho od association or residents' association	Japanese	Non- Japanese people at work or school	Support groups or consultation organizatio ns for foreign residents
Total (N=340)	26.2	38-2	30 0	13 8	32	12	24 1	14 4	38
North America (N=54)	35.2	57.4	22.2	14.8	7.4	3.7	50.0	20.4	7.4
Republic of Korea/North Korea (N=38)	21.1	28.9	21.1	7.9	0.0	0.0	10.5	5.3	0.0
China/Taiwan (N=102)	21.6	32.4	33.3	5.9	0.0	1.0	15.7	9.8	1.0
Europe (N=60)	33.3	46.7	38.3	26.7	3.3	0.0	33.3	18.3	1.7
Other Asian Oceanic Region (N=73)	24.7	31.5	27.4	13.7	4.1	0.0	13.7	12.3	5.5
Others (N=17)	17.6	29.4	35.3	23.5	11.8	5.9	29.4	35.3	17.6
Nationality	Minato City Ha ll	Minato Internationa I Association	Lawyer	Embassy	Websites	Social media	Other	No answer	
Total (N=340)	11 5	09	44	2 1	29 1	8 2	10 6	10 3]
North America (N=54)	11.1	0.0	13.0	3.7	24.1	5.6	11.1	7.4]
Republic of Korea/North Korea(N=38)	2.6	0.0	2.6	0.0	31.6	5.3	5.3	34.2	
China/Taiwan (N=102)	8.8	1.0	2.0	1.0	38.2	3.9	13.7	8.8]
Europe(N=60)	11.7	1.7	5.0	1.7	25.0	11.7	6.7	6.7]
Other Asian Oceanic Region(N=73)	13.7	1.4	1.4	2.7	20.5	13.7	9.6	8.2	l
Others (N=17)	35.3	0.0	5.9	5.9	29.4	11.8	23.5	0.0	

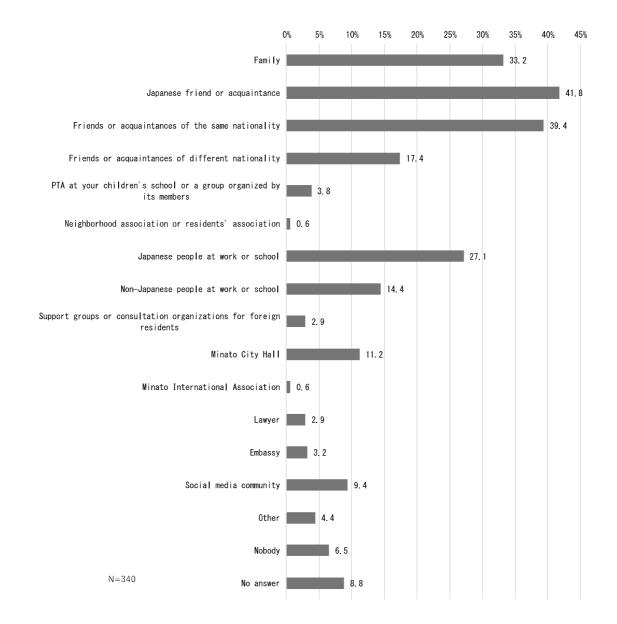
A solution to the problem x Residency status

									(%)
Residency status in Japan	Family members	Japanese friends or acquaintanc es	Friends or acquaintand es of the same nationality	Friends or acquaintanc es of different nationality	PTA at your children's school or a group organized by its members	Neighborho od association or residents' association	Japanese	Non- Japanese people at work or school	Support groups or consultation organizatio ns for foreign residents
Total (N=616)	26.2	38.2	30 0	13 8	32	12	24 1	14 4	38
Permanent Resident (N=117)	38 5	37.6	18.8		0.2	0.9	22.2	94	0.9
Dependent (N=36)	25.0	47 2	38.9	19.4	11 1	5.6	13.9	11 1	13.9
EngineerSpecialist in Technologies/Humanities/International Services (N=52)	12 9	41 9	40.3	21 0	4.8	0.0	33.9	17.7	4 8
Special Permanent Resident (N=1)	0.0	0.0	0.0	0.0	0.0	0.0	0.0	0.0	0.0
Management (N=19)	21 1	42 1	15.8	5.3	0.0	0.0	36.8	5.3	5.3
Spouse or Child of Japanese National (N=14)	71 4	14.3	42.9	28.6	0.0	0.0	7 1	14.3	71
Intra-company Transferee (N=11)	27.3	63 6	45.5	36.4	91	0.0	63 6	27.3	0.0
Designated Activities (N=12)	8.3	25.0	33 3	0.0	8.3	0.0	0.0	16.7	0.0
Student (N=12)	8.3	8.3	66 7	0.0	0.0	0.0	0.0	0.0	0.0
Long-Term resident (N=12)	25.0	50 0	16 7	83	0.0	0.0	25.0	83	8.3
Highly skilled professional (N=22)	4.5	45.5	27.3	13.6	0.0	4 5	31.8	31.8	4.5
Special fields Worker (N=4)	0.0	25.0	50 0	25.0	25.0	0.0	25.0	50 0	0.0
Specified skilled worker (N=1)	0.0	0.0	0.0	0.0	0.0	0.0	0.0	0.0	0.0
Spouse or Child of Permanent Resident (N=7)	42 9	28.6	42 9	28.6	0.0	0.0	14.3	28.6	0.0
Others (N=9)	11 1	33 3	22.2	22 2	0.0	0.0	33 3	33 3	0.0
Residencystatus in Japan	Minato City Ha ll	Minato Internationa I Association	Lawyer	Embassy	Websites	Social media	Other	No answer	
Total (N=616)	11.5	0.9	4.4	2.1	29.1	8.2	10.6	10.3	
Permanent Resident (N=117)	13.7	0.9	6.8	0.0	23.9	6.0	11.1	7.7	
Dependent(N=36)	11.1	2.8	2.8	8.3	38.9	19.4	11.1	2.8	
EngineerSpecialist in Technologies/HumanitiesInternational Services (N=62)	6.5	1.6	6.5	1.6	37.1	9.7	6.5	14.5	
Special Permanent Resident (N=1)	0.0	0.0	0.0	0.0	0.0	0.0	0.0	100.0	
Management(N=19)	15.8	0.0	0.0	0.0	21.1	5.3	5.3	10.5	
Spouse or Child of Japanese National (N=14)	7.1	0.0	7.1	0.0	35.7	7.1	7.1	7.1	
Intra-company Transferee (N=11)	9.1	0.0	0.0	9.1	36.4	0.0	0.0	18.2	1
Designated Activities (N=12)	8.3	0.0	0.0	0.0	8.3	8.3	16.7	25.0	1
Student (N=12)	8.3	0.0	0.0	0.0	25.0	0.0	16.7	8.3]
Long-Term resident(N=12)	16.7	0.0	0.0	0.0	25.0	0.0	16.7	25.0	
Highly skilled professional (N=22)	9.1	0.0	0.0	4.5	36.4	4.5	18.2	0.0	1
Special fields Worker (N=4)	50.0	0.0	0.0	0.0	25.0	25.0	50.0	0.0	1
Specified skilled worker (N=1)	0.0	0.0	0.0	0.0	100.0	0.0	0.0	0.0	1
Spouse or Child of Permanent Resident (N=7)	14.3	0.0	14.3	0.0	28.6	14.3	0.0	14.3]
Others (N=9)	11.1	0.0	0.0	11.1	22.2	22.2	11.1	11 1]

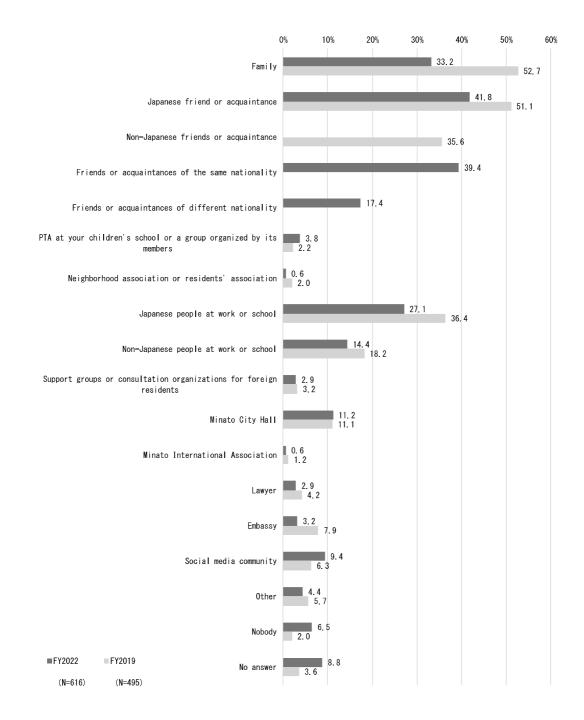
Q14-4For respondents who chose 1~17 in Q14.Do you have anybody you can ask for help when experiencing inconvenience or
trouble? Who are they?(Circle all applicable answers)

"Japanese friends or acquaintances" accounted for the highest percentage at 41.8%, followed by "Friends or acquaintances of the same nationality" at 39.4% and "Family" at 33.2%.

Compared to the previous survey, "Social media community" increased by 3.1 points from 6.3% to 9.4% (in this survey.) while "Family" decreased by 19.5 points from 52.7% to 33.2% (in this survey.)



Comparison with the previous survey



									(%)
Nationality	Family	Japanese friend or acquaintanc e	Friends or acquaintanc es of the same nationality	Friends or acquaintanc es of different nationality	PTA at your children's school or a group organized by its members	Neighborho od association or residents' association *	Japanese people at work or school	Non- Japanese people at work or school	Support groups or consultation organizations for foreign residents
Total (N=340)	33.2	41.8	39.4	17.4	3.8	0.6	27.1	14.4	2.9
North America (N=54)	44.4	53. 7	37.0	22.2	9.3	1.9	53.7	29.6	5.6
Republic of Korea/North Korea (N=38)	31.6	42. 1	28.9	7.9	0.0	0.0	18.4	10.5	0.0
China/Taiwan (N=102)	31.4	32.4	53.9	7.8	0.0	0.0	14.7	9.8	1.0
Europe (N=60)	38.3	55. 0	38.3	31.7	3.3	0.0	35.0	8.3	5.0
Other Asian Oceanic Region (N=73)	26.0	37. 0	28.8	15.1	4.1	1.4	21.9	12.3	4.1
Others (N=17)	29.4	41.2	29.4	47.1	17.6	0.0	41.2	41.2	0.0
Nationality	Minato City Hall	Minato Internationa I Association	Lawyer	Embassy	Social media community	Other	Nobody	No answer	
Total (N=340)	11.2	0.6	2.9	3.2	9.4	4.4	6.5	8.8	
North America (N=54)	9.3	0.0	5.6	3.7	9.3	9.3	3.7	5.6	
Republic of Korea/North Korea (N=38)	7.9	0.0	2.6	5.3	7.9	0.0	2.6	26.3	
China/Taiwan (N=102)	11.8	0.0	2.0	1.0	12.7	3. 9	6.9	8.8	
Europe (N=60)	10.0	0.0	5.0	1.7	6.7	5.0	6.7	1.7	
Other Asian Oceanic Region (N=73)	9.6	1.4	0.0	5.5	8.2	4.1	8.2	11.0	
Others (N=17)	35.3	5.9	5.9	5.9	5.9	0.0	11.8	0.0]

Person whom you can consult about a problem x Residency status

									(%)
Residency status in Japan	Family	Japanese friend or acquaintanc e	Friends or acquaintanc es of the same nationality	Friends or acquaintanc es of different nationality	PTA at your children's school or a group organized by its members	Neighborho od association or residents' association *	Japanese people at work or school	Non- Japanese people at work or school	Support groups or consultation organizations for foreign residents
Total(N=340)	33.2	41.8	39.4	17.4	3.8	0.6	27.1	14.4	2.9
Permanent Resident (N=117)	49.6	39.3	31.6	10.3	2.6	0.0	19.7	11.1	0.9
Dependent (N=36)	16.7	50. 0	44.4	30.6	11.1	2.8	22.2	11.1	8.3
Engineer/Specialist in Technologies/Humanities/International Services (N=62)	25.8	40.3	51.6	25.8	4.8	1.6	37.1	16.1	3.2
Special Permanent Resident (N=1)	0.0	0.0	0.0	0.0	0.0	0.0	0.0	0.0	0.0
Management (N=19)	15.8	47. 4	15.8	5.3	0.0	0.0	36.8	5.3	5.3
Spouse or Child of Japanese National (N=14)	78.6	28.6	35.7	14.3	0.0	0.0	0.0	7.1	0.0
Intra-company Transferee (N=11)	36.4	72. 7	54.5	27.3	9.1	0.0	72.7	36.4	0.0
Designated Activities (N=12)	8.3	50. 0	25.0	0.0	0.0	0.0	0.0	16.7	8.3
Student (N=12)	8.3	25.0	83. 3	8.3	0.0	0.0	25.0	8.3	0.0
Long-Term resident (N=12)	50.0	58.3	50.0	25.0	0.0	0.0	41.7	25.0	8.3
Highlyskilled professional (N=22)	0.0	45.5	40.9	22.7	4.5	0.0	50.0	22.7	0.0
Special fields Worker (N=4)	0.0	25.0	50.0	25.0	25.0	0.0	25.0	50.0	0.0
Specified skilled worker (N=1)	0.0	0.0	0.0	0.0	0.0	0.0	0.0	0.0	0.0
Spouse or Child of Permanent Resident (N=7)	71.4	42.9	42.9	42.9	0.0	0.0	0.0	14.3	14.3
Others (N=9)	22.2	22. 2	22. 2	11.1	0.0	0.0	33.3	22.2	0.0
Residencystatus in Japan	Minato City Hall	Minato Internationa I Association	Lawyer	Embassy	Social media community	Other	Nobody	No answer	
Total(N=340)	11.2	0.6	2.9	3.2	9.4	4.4	6.5	8.8	
Permanent Resident (N=117)	13.7	0.9	3.4	0.9	7.7	3.4	6.8	8.5	
Dependent (N=36)	2.8	0.0	5.6	5.6	13.9	5.6	5.6	8.3	1
Engineer/Specialist in Technologies/Humanities/International Services (N=62)	6.5	1.6	3.2	4.8	14.5	4.8	1.6	8.1	1
Special Permanent Resident (N=1)	0.0	0.0	0.0	0.0	0.0	0.0	0.0	100.0	1
Management (N=19)	10.5	0.0	5.3	0.0	5.3	0.0	21.1	10.5	1
Spouse or Child of Japanese National (N=14)	14.3	0.0	0.0	0.0	14.3	7.1	0.0	7.1	1
Intra-company Transferee (N=11)	9.1	0.0	0.0	9.1	9.1	0.0	9.1	0.0]
Designated Activities (N=12)	16.7	0.0	0.0	0.0	0.0	0.0	8.3	16.7]
Student (N=12)	16.7	0.0	0.0	8.3	0.0	8.3	0.0	0.0]
Long-Term resident (N=12)	25.0	0.0	0.0	8.3	0.0	8.3	0.0	16.7]
Highlyskilled professional (N=22)	13.6	0.0	0.0	4.5	13.6	9.1	4.5	4.5	1
Special fields Worker (N=4)	25.0	0.0	0.0	0.0	0.0	0.0	25.0	25.0]
Specified skilled worker (N=1)	0.0	0.0	0.0	0.0	100.0	0.0	0.0	0.0	1
Spouse or Child of Permanent Resident (N=7)	14.3	0.0	14.3	0.0	14.3	0.0	0.0	0.0]
Others (N=9)	0.0	0.0		1		11.1	33.3		1

									(%)
Total number of years you have lived in Japan	Family	Japanese friend or acquaintanc e	Friends or acquaintanc es of the same nationality	Friends or acquaintanc es of different nationality	PTA at your children's school or a group organized by its members	Neighborho od association or residents' association	Japanese people at work or school	Non- Japanese people at work or school	Support groups or consultation organizations for foreign residents
Total (N=616)	33.2	41.8	39.4	17.4	3.8	0.6	27. 1	14.4	2.9
Less than 1 year (N=37)	10.8	32.4	43.2	21.6	8.1	2.7	35.1	27.0	8.1
1 to 3 years (N=58)	13.8	53.4	41.4	20. 7	5.2	0.0	37. 9	10. 3	6.9
3 to 5 years (N=46)	39.1	43.5	63.0	34.8	2. 2	2. 2	23. 9	17.4	0.0
5 to 10 years (N=62)	29.0	35.5	43.5	17.7	3.2	0.0	30.6	16.1	1.6
10 to 20 years (N=76)	44.7	46.1	34.2	11.8	3.9	0.0	23.7	11.8	1.3
20 years or more (N=50)	54.0	36.0	18.0	4.0	2.0	0.0	16.0	10. 0	2.0
Total number of years you have lived in Japan	Minato City Hall	Minato Internationa I Association	Lawyer	Embassy	Social media community	Other	Nobody	No answer	
Total (N=616)	11.2	0.6	2.9	3.2	9.4	4.4	6.5	8.8	
Less than 1 year (N=37)	8.1	2.7	2.7	10.8	5.4	2.7	8.1	2.7	
1 to 3 years (N=58)	12.1	0.0	1.7	1.7	13.8	6.9	8.6	3. 4	
3 to 5 years (N=46)	8.7	0.0	0.0	4.3	15.2	8.7	2. 2	2. 2	
5 to 10 years (N=62)	9.7	1.6	3.2	1.6	11.3	6.5	6.5	14. 5	
10 to 20 years (N=76)	9.2	0.0	3.9	1.3	6.6	1.3	7.9	11.8	
20 years or more (N=50)	18.0	0.0	6.0	4.0	6.0	2.0	6.0	12.0	

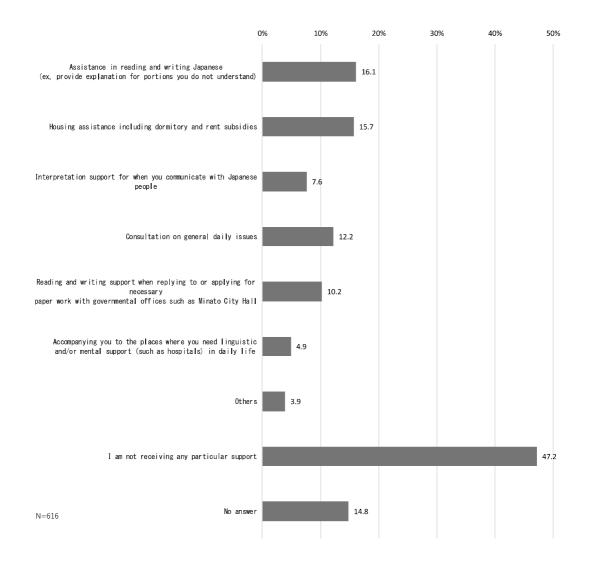
 Q15
 For workers and students.

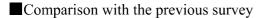
 What kind of support are you receiving from your work or school for your life in Japan

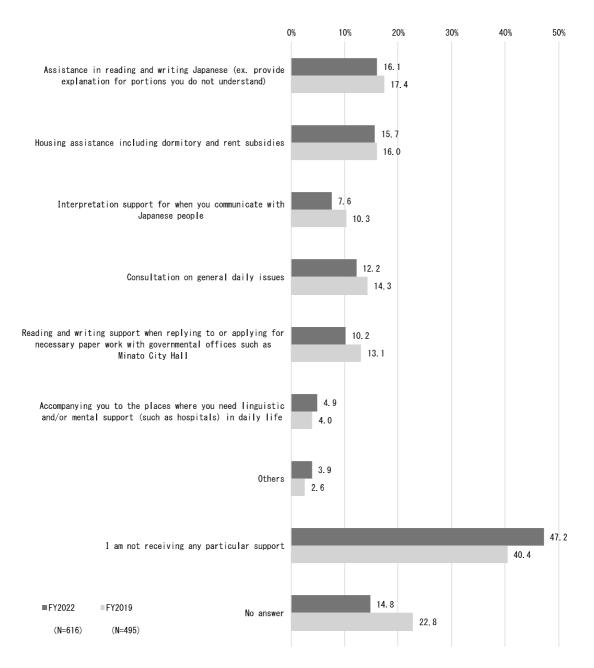
 (Circle all applicable answers)

Excluding those who selected "I am not receiving any particular support," the most common response was "Assistance in reading and writing Japanese (ex. provide explanation for portions you do not understand)" at 16.1%, followed by "Housing assistance including dormitory and rent subsidies" at 15.7%, "Consultation on general daily issues" at 12.2%, and "Reading and writing support when replying or applying for necessary paperwork with government offices such as Minato City Hall" at 10.2%.

As with the previous survey, many people answered that "I am not receiving any particular support," but we can see that there are a certain number of people who ask for assistance in reading and writing Japanese.







Support from work or educational facility x Nationality or region

									(%)
Nationality	Assistance in reading and writing Japanese (ex. provide explanation for portions you do not understand)	Housing assistance including dormitory and rent subsidies	Interpretation support for when you communicate with Japanese people	Consultation on general daily issues	Reading and writing support when replying for applying for necessary paper workwith governmental offices such offices such Minato City Hall	Accompanying you to the places where you need linguistic and/or mental support (such as hospitals) in daily life	Others	lam not receiving any particular support	No answ er
Total(N=616)	16.1	15. 7	7.6	12.2	10.2	4.9	3.9	47.2	14.8
North America (N=104)	14.4	18.3	7.7	11.5	14.4	1.9	1.9	55.8	11.5
Republic of Korea/North Korea(N=76)	7.9	10.5	3.9	3.9	1.3	0.0	5.3	60.5	13. 2
China/Taiwan(N=199)	15.6	14.6	3.0	14.1	3.0	4.0	4.0	48.7	12.1
Europe(N=105)	21.9	17. 1	10.5	11.4	16.2	8.6	1.9	40.0	22. 9
Other Asian Oceanic RegionN=109)	19.3	16.5	14.7	13.8	20.2	8.3	7.3	34.9	12.8
Others (N=28)	14.3	25.0	14.3	21.4	14.3	10.7	0.0	53.6	17.9

Support from work or educational facility x Residency status

									(%)
Residency status in Japan	Assistance in reading and writing Japanese (ex. provide explanation for portions you do not understand)	Housing assistance including dormitory and rent subsidies	Interpretation support for w hen you communicate w ith Japanese people	Consultation on general daily issues	Reading and writing support when replying for necessary paper work with governmental offices such as Minato City Hall	Accompanying you to the places where you need linguistic and/or mental support (such as hospitals) in daily life	Others	I am not receiving any particular support	No answ er
Total (N=616)	16.1	15.7	7.6	12.2	10.2	4.9	3.9	47. 2	14.8
Permanent Resident(N=258)	9.7	3.9	3.9	5.8	4.7	3.1	3.9	61. 2	17.4
Dependent(N=55)	9.1	7.3	7.3	16.4	7.3	3.6	5.5	27. 3	45.5
Engineer/Specialist in Technologies/Humanities/International Services (N=101)	19.8	24.8	6.9	19.8	13.9	4.0	5.0	41.6	3.0
Special Permanent Resident(N=12)	0.0	0.0	0.0	0.0	0.0	0.0	8.3	83. 3	8.3
Management(N=28)	39.3	32.1	32.1	14.3	25.0	10.7	3.6	21.4	3.6
Spouse or Child of Japanese National(N=22)	9.1	9.1	0.0	4.5	4.5	0.0	0.0	68. 2	18.2
Intra-company Transferee (N=18)	33.3	77. 8	16.7	27.8	33. 3	22. 2	0.0	16.7	0.0
Designated Activities (N=13)	15.4	0.0	0.0	0.0	15.4	23. 1	0.0	30. 8	23.1
Student(N=22)	45.5	22. 7	4.5	36.4	4.5	9.1	4.5	27.3	0.0
Long-Term resident(N=21)	23.8	28.6	9.5	9.5	19.0	0.0	4.8	42. 9	9.5
Highlyskilled professional (N=35)	22.9	42. 9	17.1	20.0	20. 0	5.7	5.7	28.6	8.6
Special fields Worker(N=6)	33.3	33. 3	50. 0	50.0	16.7	0.0	0.0	16.7	0.0
Specified skilled worker(N=3)	0.0	33. 3	0.0	0.0	0.0	0.0	0.0	66. 7	0.0
Spouse or Child of Permanent Resident (N=8)	12.5	12.5	0.0	0.0	0.0	0.0	0.0	62. 5	12.5
Others (N=11)	18.2	27.3	18.2	9.1	36.4	18.2	0.0	45. 5	0.0

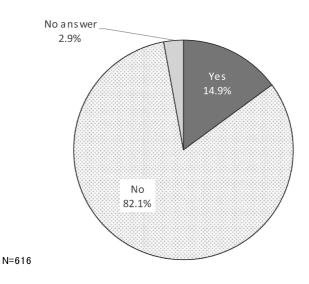
Support from work or educational facility x Years of living in Japan

									(%)
Total number of years you have lived in Japan	Assistance in reading and writing Japanese (ex. provide explanation for portions you do not understand)	Housing assistance including dormitory and rent subsidies	hterpretation support for w hen you communicate w ith Japanese people	Consultation on general daily issues	Reading and writing support when replying for necessary paper work with governmental offices such as Minato City Hall	Accompanying you to the places where you need ling uistic and/or mental support (such as hospitals) in daily life	Others	I am not receiving any particular support	No answ er
Total (N=616)	16.1	15.7	7.6	12.2	10.2	4.9	3.9	47.2	14.8
Less than 1 year (N=56)	23.2	42.9	23.2	26.8	32.1	16.1	5.4	19.6	16.1
1 to 3 years (N=80)	26.3	30.0	13.8	23. 8	13.8	8. 8	7.5	30.0	15.0
3 to 5 years (N=68)	25.0	20.6	4.4	10.3	7.4	4.4	4.4	41.2	7.4
5 to 10 years (N=112)	22.3	13.4	11.6	15.2	11.6	3.6	2. 7	43.8	10.7
10 to 20 years (N=125)	12.0	12.0	3.2	9.6	4.8	2.4	3. 2	57.6	8.8
20 years or more (N=157)	3.8	2.5	1.9	3. 2	6.4	2. 5	2. 5	65.0	21.0

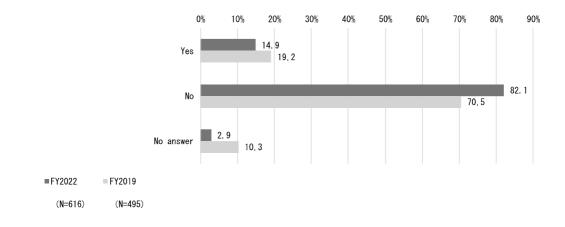
Q16 Do you participate in any local community or groups? (Circle one)

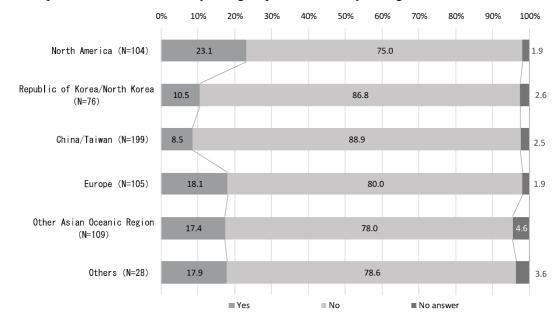
The answers to the question of whether or not they participate in any local community or groups were "No, I do not" at 82.1% and "Yes, I do" at 14.9%.

Compared to the previous survey, "Yes, I do" decreased by 4.3 points, while "No, I do not" increased by 11.6 points.



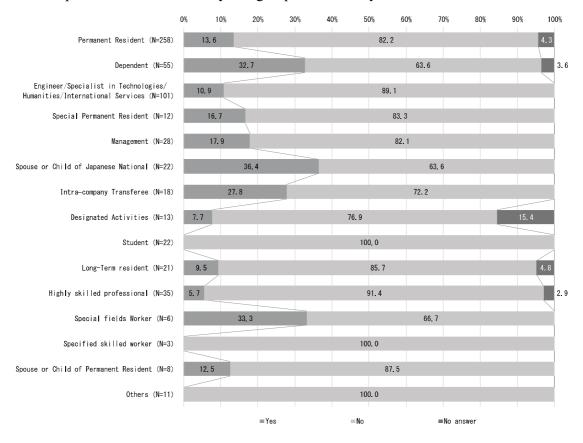
Comparison with the previous survey

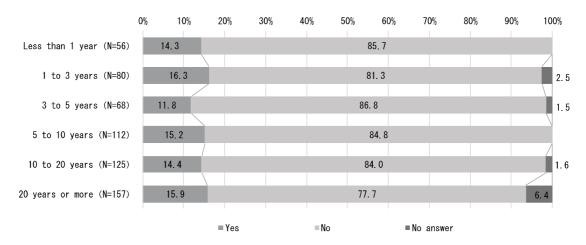




Participation in local community and groups x Nationality or region

Participation in local community and groups x Residency status





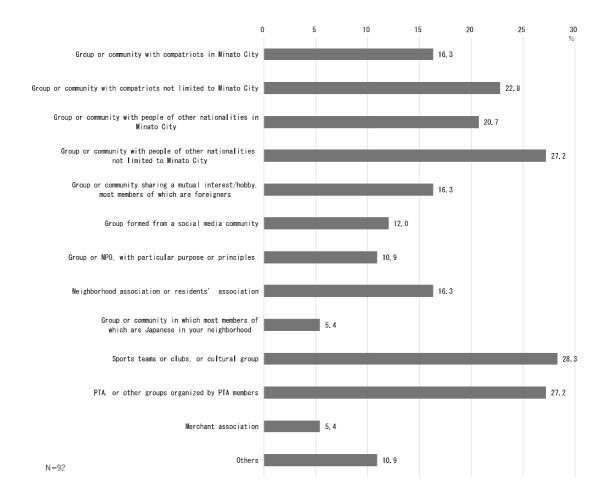
Participation in local community and groups x Years of living in Japan


Q16-2 For respondents who chose 1 in Q16. What kind of community or groups do you participate in?

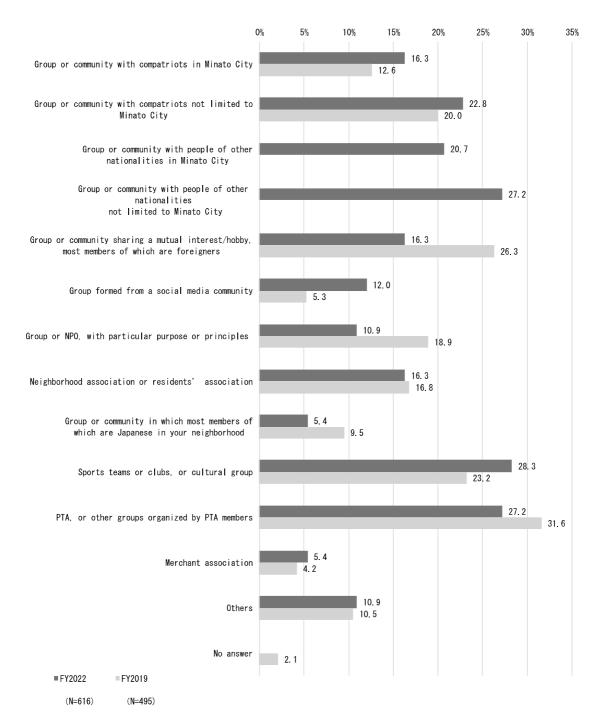
(Circle all applicable answers)

The most common response was "Sports teams or clubs, or cultural group" at 28.3%, followed by "Group or community with people of other nationalities not limited to Minato City" and "PTA, or other groups organized by PTA members" at 27.2%, and "Group or community with compatriots not limited to Minato City" at 22.8%.

Compared to the previous survey, "Sports teams or clubs, or cultural group" increased by 5.1 points, while the percentage of respondents who chose "Group or community sharing a mutual interests/hobby, most members of which are foreigners" decreased by 10 points.







	0 1	•	1		-	0	(%)
Nationality	Group or community w ith compatriots in Minato City	Group or community w ith compatriots not limited to Minato City	Group or community w ith people of other nationalities in Minato City	Group or community w ith people of other nationalities not limited to Minato City	Group or community sharing a mutual interest/hobb y, most members of w hich are foreigners	Group formed from a social media community	Group or NPO, w ith particular purpose or principles
Total (N=616)	16.3	22.8	20.7	27.2	16.3	12.0	10.9
North America (N=104)	20. 8	25.0	20.8	37.5	8.3	16.7	8.3
Republic of Korea/North Korea(N=76)	0.0	12.5	12.5	0.0	0.0	0.0	25.0
China/Taiwan(N=199)	11.8	17.6	17.6	17.6	11.8	5.9	11.8
Europe(N=105)	15.8	36.8	26.3	42.1	36.8	15.8	5.3
Other Asian Oceanic Region (NN=109)	15.8	15.8	21.1	15.8	15.8	10.5	15.8
Others (N=28)	40. 0	20.0	20.0	40.0	20.0	20.0	0.0
Nationality	Neighborhood association or residents' association*	Group or community in w hich most members of w hich are Japanese in your neighborhood	Sports teams or clubs, or cultural group	PTA, or other groups organized by PTA members	Merchant association	Others	
Total (N=616)	16.3	5.4	28.3	27.2	5.4	10.9	
North America (N=104)	12.5	0.0	37. 5	37.5	4.2	12.5	
Republic of Korea/North Korea(N=76)	37. 5	0.0	12.5	12.5	0.0	12.5	
China/Taiwan(N=199)	29.4	11.8	23.5	17.6	11.8	0.0	
Europe(N=105)	10.5	0.0	26.3	21.1	5.3	21.1	
Other Asian Oceanic Region (NN=109)	5.3	10.5	31.6	31.6	5.3	10.5	
Others (N=28)	20.0	20.0	20.0	40.0	0.0	0.0	

Community activities and groups you participate in x Residency status

							(%)
Residencystatus in Japan	Group or community with compatriots in Minato City	Group or community with compatriots not limited to Minato City	Group or community with people of other nationalities in Minato City	Group or community with people of other nationalities not limited to Minato City	Group or community sharing a mutual interest/hob by, most members of which are foreigners	media	Group or NPO, with particular purpose or principles
Total (N=616)	16.3	22.8	20.7	27.2	16.3	12.0	10.9
Permanent Resident(N=258)	14.3	22.9	22.9	22.9	8.6	5.7	14.3
Dependent(N=55)	16.7	33.3	16.7	33.3	27.8	16.7	5.6
Engineer/Specialist in Technologies/Humanities/International Services(N=101)	27.3	18.2	27.3	27.3	27.3	9.1	0.0
Special Permanent Resident(N=12)	0.0	0.0	0.0	0.0	0.0	0.0	50.0
Management(N=28)	20.0	0.0	0.0	0.0	0.0	0.0	40. 0
Spouse or Child of Japanese National(N=22)	12.5	25.0	25.0	50.0	12.5	25.0	0.0
Intra-company Transferee (N=18)	0.0	40.0	20.0	40.0	20.0	20.0	0.0
Designated Activities (N=13)	0.0	0.0	100. 0	0.0	0.0	0.0	0.0
Student(N=22)	0.0	0.0	0.0	0.0	0.0	0.0	0.0
Long-Term resident(N=21)	50.0	50.0	50.0	100.0	100. 0	50.0	50.0
Highlyskilled professional(N=35)	0.0	0.0	0.0	0.0	0.0	50.0	0.0
Special fields Worker(N=6)	50.0	0.0	0.0	0.0	0.0	0.0	0.0
Specified skilled worker(N=3)	0.0	0.0	0.0	0.0	0.0	0.0	0.0
Spouse or Child of Permanent Resident(N=8)	0.0	0.0	0.0	0.0	0.0	0.0	0.0
Others (N=11)	0.0	0.0	0.0	0.0	0.0	0.0	0.0
Residencystatus in Japan	Neighborho od association or residents' association *	Group or community in w hich most members of w hich are Japanese in your neighborhood	Sports teams or clubs, or cultural group	PTA, or other groups organized by PTA members	Merchant association	Others	
Total (N=616)	16.3	5.4	28.3	27.2	5.4	10.9	1
Permanent Resident(N=258)	22.9	8.6	34.3	20.0	11.4	8.6	1
Dependent(N=55)	0.0	0.0	22.2	61.1	0.0	5.6	1
Engineer/Specialist in Technologies/Humanities/International Services (N=101)	9.1	9.1	45.5	9.1	0.0	18.2	1
Special Permanent Resident(N=12)	100.0	0.0	0.0	0.0	0.0	0.0	
Management(N=28)	0.0	0.0	20.0	0.0	20.0	20.0	
Spouse or Child of Japanese National(N=22)	25.0	0.0	20.0	37.5	0.0	0.0	
Intra-company Transferee (N=18)	-	1	40.0			1	
Designated Activities (N=13)	0.0	0.0		20.0	0.0	20.0	
<u> </u>	0.0	0.0	0.0	0.0	0.0	0.0	
Student(N=22)	0.0	0.0	0.0	0.0	0.0	0.0	
Long-Term resident(N=21)	50.0	0.0	0.0	0.0	0.0	100.0	
Highly skilled professional (N=35)	0.0	50.0	0.0	50.0	0.0	0.0	
Special fields Worker(N=6)	0.0	0.0	0.0	50.0	0.0	0.0	
Specified skilled worker(N=3)	0.0	0.0	0.0	0.0	0.0	0.0	
Spouse or Child of Permanent Resident (N=8)	100.0	0.0	0.0	0.0	0.0	0.0	
Others (N=11)	0.0	0.0	0.0	0.0	0.0	0.0	

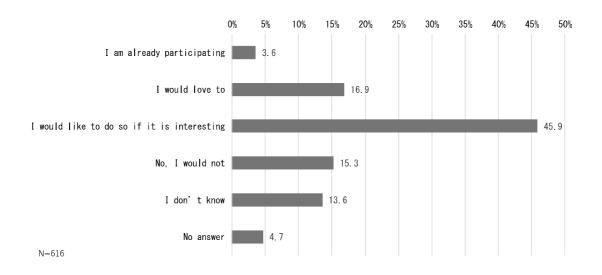
Community activities and groups you participate in x Years of living in Japan

2	0 1	• 1	1		C	1	(%)
Total number of years you have lived in Japan	Group or community with compatriots in Minato City	Group or community with compatriots not limited to Minato City	Group or community with people of other nationalities in Minato City	Group or community with people of other nationalities not limited to Minato City	Group or community sharing a mutual interest/hob by, most members of which are foreigners	media	Group or
Total(N=92)	16.3	22.8	20. 7	27. 2	16.3	12.0	10.9
Less than 1 year (N=8)	37.5	62.5	25.0	62. 5	25.0	12.5	0. 0
1 to 3 years (N=13)	15.4	46.2	38.5	38. 5	23.1	30. 8	7.7
3 to 5 years (N=8)	25.0	0.0	12.5	37. 5	50.0	25. 0	0.0
5 to 10 years (N=17)	17.6	11.8	5.9	11.8	11.8	17.6	0.0
10 to 20 years (N=18)	5.6	11.1	11.1	27. 8	11.1	5.6	16.7
20 years or more (N=25)	8.0	20.0	24.0	16.0	4.0	0. 0	24. 0
Total number of years you have lived in Japan	Neighborho od association or residents' association	Group or community in w hich most members of w hich are Japanese in your neighborhood	Sports teams or clubs, or cultural group	PTA, or other groups organized by PTA members	Merchant association	Others	
Total(N=92)	16.3	5.4	28.3	27.2	5.4	10.9	
Less than 1 year (N=8)	0.0	0.0	62.5	62. 5	0.0	0.0	
1 to 3 years (N=13)	0.0	0.0	15.4	23. 1	0.0	30.8	
3 to 5 years (N=8)	12.5	12.5	25.0	12. 5	0.0	12.5	
5 to 10 years (N=17)	5.9	0.0	23.5	35. 3	0.0	11.8	
10 to 20 years (N=18)	16.7	0.0	27.8	27. 8	16.7	11.1	
20 years or more (N=25)	36.0	12.0	28.0	20. 0	8.0	4.0	

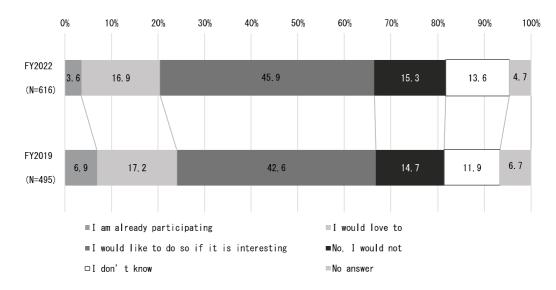
Q17 Would you like to take part in local or community development activities? (Circle one)

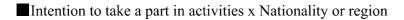
The most common response was "I would like to do so if it is interesting" at 45.9%, followed by "I would love to" at 16.9% and "No, I would not" at 15.3%.

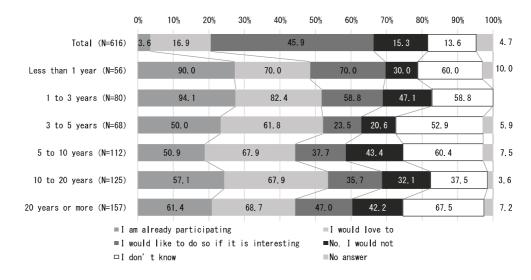
Compared to the previous survey, the total of "I am already participating," "I would love to," and "I would like to do so if it is interesting" decreased 0.3 points.

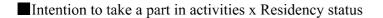


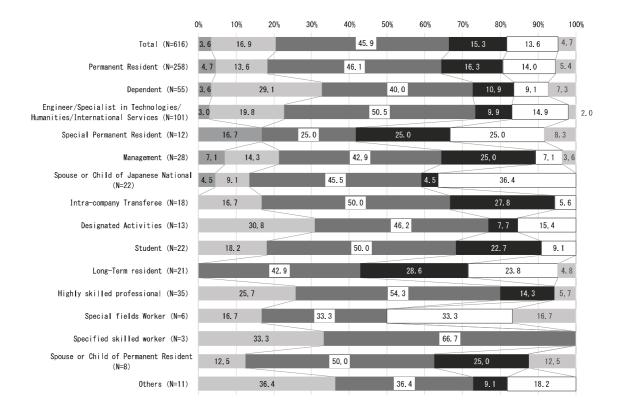
Comparison with the previous survey



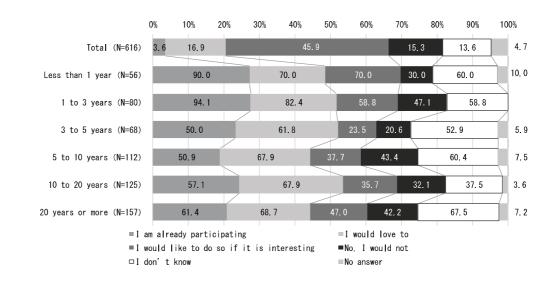






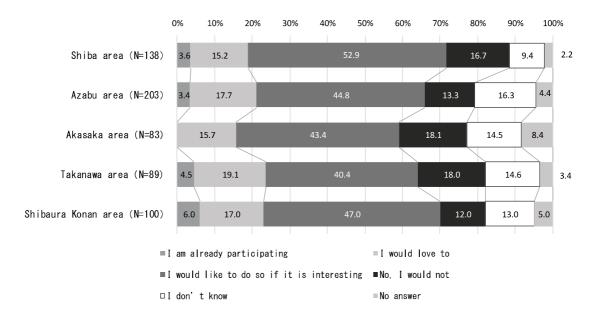


■I am already participating ■I would love to ■I would like to do so if it is interesting ■No, I would not □I don't know ■No answer



Intention to take a part in activities x Years of living in Japan

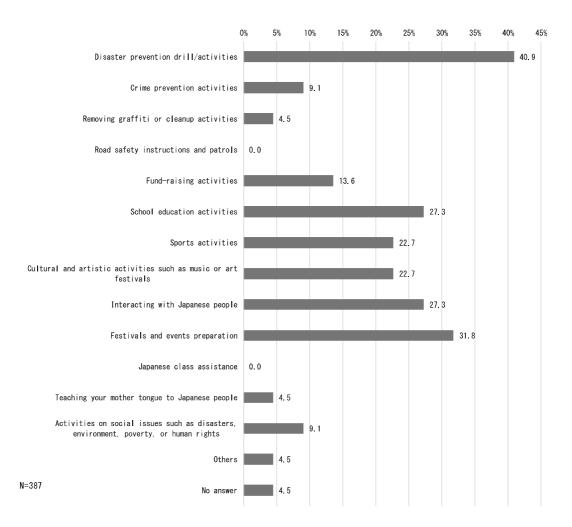
Intention to take a part in activities x Area of residence



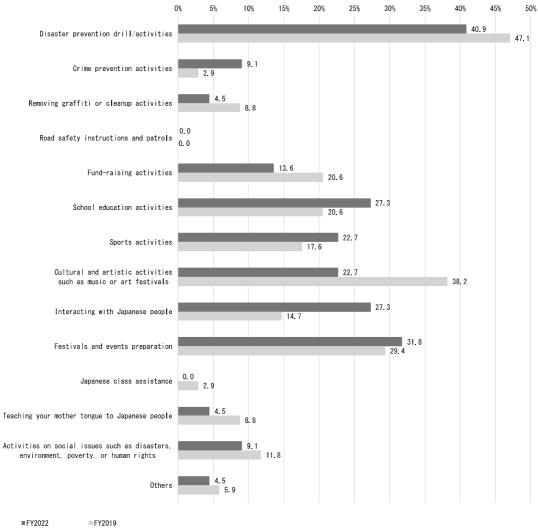
Q17-2 For respondents who chose 1 in Q17.	
What activities are you participating in?	(Circle all applicable answers)

"Disaster prevention drill/activities" accounted for the highest percentage at 40.9%, followed by "Festivals and events preparation" at 31.8% and "School education activities" at 27.3%.

Compared to the previous survey, "School education activities" and "Sports activities" increased by 6.7 and 5.1 points, respectively, while "Cultural and artistic activities such as music or art festivals" decreased significantly by 15.5 points from 38.2% to 22.7% (in this survey.) "Disaster prevention drill/activities" also decreased by 6.2 points from 47.1% to 40.9% (in this survey.)



Comparison with the previous survey



(N=616) (N=495)

Activities in which you participate x Nationality or region

								(%)
Nationality	Disaster prevention drill/activitie s	Crime prevention activities	Removing graffiti or cleanup activities	Road safety instructions and patrols		School education activities	Sports activities	Cultural and artistic activities such as music or art festivals
Total (N=22)	40.9	9.1	4.5	0.0	13.6	27.3	22.7	22.7
North America (N=7)	14.3	0.0	0.0	0.0	14.3	42.9	42.9	28.6
Republic of Korea/North Korea (N=3)	100. 0	33.3	33.3	0.0	0.0	0.0	0.0	33. 3
China/Taiwan (N=7)	42. 9	14.3	0.0	0.0	14.3	28.6	28.6	14.3
Europe (N=3)	33. 3	0.0	0.0	0.0	33. 3	33.3	0.0	0.0
Other Asian Oceanic Region (N=2)	50.0	0.0	0.0	0.0	0.0	0.0	0.0	50.0
Others (N=0)	0.0	0.0	0.0	0.0	0.0	0.0	0.0	0.0
Nationality	Interacting with Japanese people	Festivals and events preparation	Japanese class assistance	Teaching your mother tongue to Japanese people	Activities on social issues such as disasters, environment, poverty, or human rights	Others	No answer	
Total (N=22)	27.3	31.8	0.0	4.5	9.1	4.5	4.5	
North America (N=7)	57. 1	42.9	0.0	0.0	14.3	0.0	14.3	l
Republic of Korea/North Korea (N=3)	0.0	33.3	0.0	0.0	0.0	0.0	0.0	
China/Taiwan (N=7)	28.6	28.6	0.0	14.3	14.3	14.3	0.0	
Europe (N=3)	0.0	0.0	0.0	0.0	0.0	0.0	0.0	
Other Asian Oceanic Region (N=2)	0.0	50.0	0.0	0.0	0.0	0.0	0.0	
Others (N=0)	0.0	0.0	0.0	0.0	0.0	0.0	0.0	

Activities in which you participate x Residency status

								(%
Residency status in Japan	Disaster prevention drill/activitie s	Crime prevention activities	Removing graffiti or cleanup activities	Road safety instructions and patrols		School education activities	Sports activities	Cultural and artistic activities such as music or art festivals
Total (N=22)	40.9	9.1	4.5	0.0	13.6	27.3	22.7	22.7
Permanent Resident (N=12)	41.7	8.3	8.3	0.0	8.3	16.7	16.7	25.0
Dependent (N=2)	0.0	0.0	0.0	0.0	50.0	50.0	0.0	0.0
Engineer/Specialist in Technologies/Humanities/International Services (N=3)	0.0	0.0	0.0	0.0	0.0	33.3	66.7	33.3
Special Permanent Resident (N=2)	100. 0	50.0	0.0	0.0	0.0	0.0	0.0	50.0
Management (N=2)	50. 0	0.0	0.0	0.0	0.0	50.0	0.0	0.0
Spouse or Child of Japanese National (N=1)	100.0	0.0	0.0	0.0	100. 0	100.0	100.0	0.0
Intra-company Transferee (N=0)	0.0	0.0	0.0	0.0	0.0	0.0	0.0	0.0
Designated Activities (N=0)	0.0	0.0	0.0	0.0	0.0	0.0	0.0	0.0
Student (N=0)	0.0	0.0	0.0	0.0	0.0	0.0	0.0	0.0
Long-Term resident (N=0)	0.0	0.0	0.0	0.0	0.0	0.0	0.0	0.0
Highlyskilled professional (N=0)	0.0	0.0	0.0	0.0	0.0	0.0	0.0	0.0
Special fields Worker (N=0)	0.0	0.0	0.0	0.0	0.0	0.0	0.0	0.0
Specified skilled worker (N=0)	0.0	0.0	0.0	0.0	0.0	0.0	0.0	0.0
Spouse or Child of Permanent Resident (N=0)	0.0	0.0	0.0	0.0	0.0	0.0	0.0	0.0
Others (N=0)	0.0	0.0	0.0	0.0	0.0	0.0	0.0	0.0
Residencystatus in Japan	Interacting with Japanese people	Festivals and events preparation	Japanese class assistance	Teaching your mother tongue to Japanese people	Activities on social issues such as disasters, environment, poverty, or human rights	Others	No answer	
Total (N=22)	27.3	31.8	0.0	4.5	9.1	4.5	4.5	1
Permanent Resident (N=12)	33.3	41.7	0.0	8.3	8.3	0.0	8.3	1
Dependent (N=2)	0.0	0.0	0.0	0.0	50.0	0.0	0.0	1
Engineer/Specialist in Technologies/Humanities/International Services (N=3)	33.3	0.0	0.0	0.0	0.0	33.3	0.0	1
Special Permanent Resident (N=2)	0.0	50.0	0.0	0.0	0.0	0.0	0.0]
Management (N=2)	0.0	0.0	0.0	0.0	0.0	0.0	0.0]
Spouse or Child of Japanese National (N=1)	100. 0	100.0	0.0	0.0	0.0	0.0	0.0]
Intra-company Transferee (N=0)	0.0	0.0	0.0	0.0	0.0	0.0	0.0]
Designated Activities (N=0)	0.0	0.0	0.0	0.0	0.0	0.0	0.0]
Student (N=0)	0.0	0.0	0.0	0.0	0.0	0.0	0.0]
Long-Term resident (N=0)	0.0	0.0	0.0	0.0	0.0	0.0	0.0	
Highlyskilled professional (N=0)	0.0	0.0	0.0	0.0	0.0	0.0	0.0	
Special fields Worker (N=0)	0.0	0.0	0.0	0.0	0.0	0.0	0.0]
Specified skilled worker (N=0)	0.0	0.0	0.0	0.0	0.0	0.0	0.0]
Spouse or Child of Permanent Resident (N=0)	0.0	0.0	0.0	0.0	0.0	0.0	0.0]
Others (N=0)	0.0	0.0	0.0	0.0	0.0	0.0	0.0	1

Activities in which you participate x Years of living in Japan

	_	1		-	-			(%)
Total number of years you have lived in Japan	Disaster prevention drill/activitie s	Crime prevention activities	Removing graffiti or cleanup activities		Fund- raising activities	School education activities	Sports activities	Cultural and artistic activities such as music or art festivals
Total (N=22)	40. 9	9.1	4.5	0.0	13.6	27.3	22. 7	22. 7
Less than 1 year (N=1)	0.0	0.0	0.0	0.0	0.0	100. 0	100. 0	100. 0
1 to 3 years (N=1)	0.0	0.0	0.0	0.0	100. 0	0.0	0.0	0.0
3 to 5 years (N=1)	0.0	0.0	0.0	0.0	0.0	0.0	0.0	0.0
5 to 10 years (N=3)	66. 7	0.0	0.0	0.0	0.0	0.0	0.0	0.0
10 to 20 years (N=5)	0.0	0.0	0.0	0.0	0.0	40.0	20.0	20.0
20 years or more (N=11)	63.6	18.2	9.1	0.0	18. 2	27.3	27. 3	27.3

Total number of years you have lived in Japan	Interacting with Japanese people	Festivals and events preparation	Japanese class assistance	Teaching your mother tongue to Japanese people	Activities on social issues such as disasters, environment, poverty, or human rights	Others	No answer
Total (N=22)	27. 3	31.8	0.0	4.5	9.1	4.5	4.5
Less than 1 year (N=1)	100. 0	0.0	0.0	0.0	0.0	0.0	0.0
1 to 3 years (N=1)	0.0	0.0	0.0	0.0	0.0	0.0	0.0
3 to 5 years (N=1)	0.0	0.0	0.0	0.0	0.0	100. 0	0.0
5 to 10 years (N=3)	33. 3	0.0	0.0	0.0	0.0	0.0	0.0
10 to 20 years (N=5)	0.0	0.0	0.0	0.0	20.0	0.0	20. 0
20 years or more (N=11)	36.4	63.6	0.0	9.1	9.1	0.0	0.0

Activities in which you participate x Area of residence

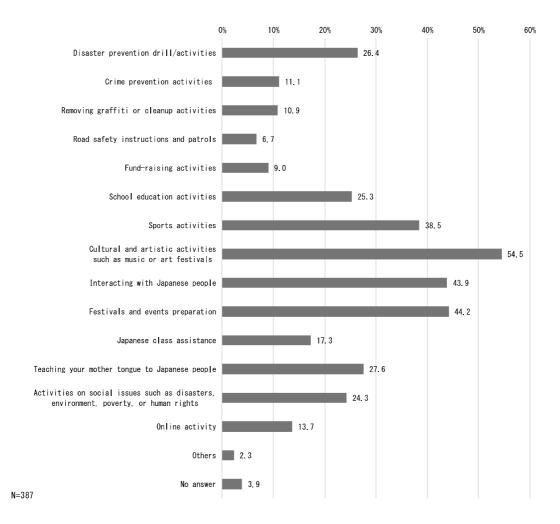
								(%)
The area you live in	Disaster prevention drill/activitie s	Crime prevention activities	Removing graffiti or cleanup activities		Fund- raising activities	School education activities	Sports activities	Cultural and artistic activities such as music or art festivals
Total(N=22)	40. 9	9.1	4.5	0.0	13.6	27.3	22. 7	22. 7
Shiba area(N=5)	20.0	20.0	0.0	0.0	20.0	20.0	40.0	20. 0
Azabu area(N=7)	28.6	0.0	0.0	0.0	14.3	57. 1	28.6	28.6
Akasaka area(N=0)	0.0	0.0	0.0	0.0	0.0	0.0	0.0	0.0
Takanawa area(N=4)	25. 0	0.0	0.0	0.0	0.0	0.0	25. 0	25. 0
Shibaura Konan area(N=6)	83. 3	16.7	16.7	0.0	16.7	16.7	0.0	16.7
The area you live in	Interacting with Japanese people	Festivals and events preparation	Japanese class assistance	Teaching your mother tongue to Japanese people	Activities on social issues such as disasters, environment, poverty, or human rights	Others	No answer	
Total(N=22)	27.3	31.8	0.0	4.5	9.1	4.5	4.5	
Shiba area(N=5)	40.0	60.0	0.0	0.0	20.0	20.0	0.0	
Azabu area(N=7)	28.6	28.6	0.0	0.0	14.3	0.0	14. 3]
Akasaka area(N=0)	0.0	0.0	0.0	0.0	0.0	0.0	0.0]
Takanawa area(N=4)	25. 0	0.0	0.0	0.0	0.0	0.0	0.0	
Shibaura Konan area(N=6)	16.7	33.3	0.0	16.7	0.0	0.0	0.0	

Q17-3 For respondents who chose 2 and 3 in Q17.What kind of activities would you like to participate in?

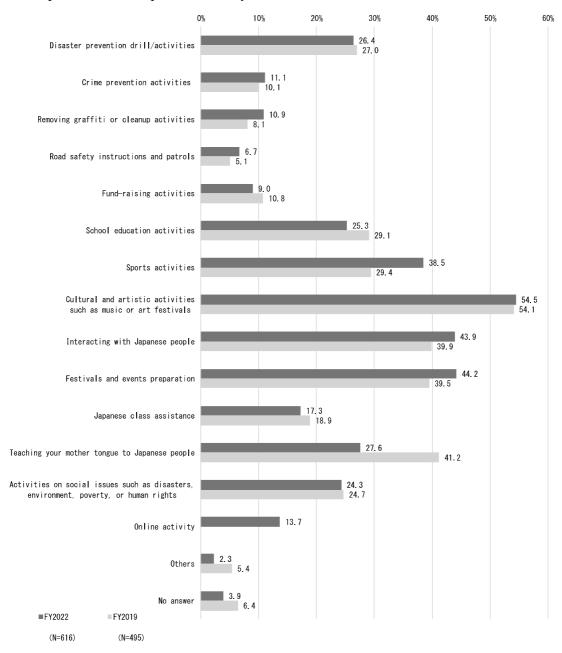
(Circle all applicable answers)

"Cultural and artistic activities such as music or art festivals" was the most popular activity at 54.5%, followed by "Festivals and events preparation" at 44.2%, "Interacting with Japanese people" at 43.9%, and "Sports activities" at 38.5%.

Compared to the previous survey, "Cultural and artistic activities such as music or art festivals" increased by 0.4 points from 54.1% to 54.5% (in this survey), "Sports activities" increased by 9.1 points from 29.4% to 38.5% (in this survey), and "Teaching your mother tongue to Japanese people," "School education activities" and "Fund-raising activities" decreased.



Comparison with the previous survey



								(%)
Nationality	Disaster prevention drill/activitie s	Crime prevention activities	Removing graffiti or cleanup activities	Road safety instructions and patrols	Fund- raising activities	School education activities	Sports activities	Cultural and artistic activities such as music or art festivals
Total (N=387)	26.4	11.1	10.9	6.7	9.0	25. 3	38.5	54.5
North America (N=63)	22. 2	12. 7	19.0	4.8	3. 2	33. 3	41.3	58.7
Republic of Korea/North Korea (N=37)	24. 3	5.4	2.7	2.7	0.0	16.2	37.8	51.4
China/Taiwan (N=137)	30. 7	10. 2	5.8	6.6	7.3	21. 9	32.8	60.6
Europe (N=62)	17.7	9.7	9.7	6.5	11.3	25. 8	51.6	66.1
Other Asian Oceanic Region (N=72)	29. 2	13.9	13.9	11.1	16.7	26. 4	34.7	34.7
Others (N=18)	27. 8	16.7	27.8	5.6	22. 2	38.9	44.4	38.9
Nationality	Interacting with Japanese people	Festivals and events preparation	Japanese class assistance	Teaching your mother tongue to Japanese people	Activities on social issues such as disasters, environment, poverty, or human rights	Online activity	Others	No answer
Total (N=387)	43.9	44. 2	17.3	27.6	24.3	13. 7	2.3	3.9
North America (N=63)	39.7	39.7	15.9	30.2	17.5	7.9	4.8	3.2
Republic of Korea/North Korea (N=37)	40.5	37. 8	24.3	21.6	21.6	10. 8	2.7	2.7
China/Taiwan (N=137)	45.3	40. 1	19.7	25.5	25. 5	19. 7	1.5	4.4
Europe (N=62)	58.1	50. 0	14.5	33.9	22.6	16.1	1.6	0.0
Other Asian Oceanic Region (N=72)	38. 9	54. 2	16.7	29. 2	25. 0	8.3	2.8	6.9
Others (N=18)	27.8	44.4	5.6	16.7	44.4	11.1	0.0	5.6

Activities in which you would be interested in x Residency status

								(%)
Residencystatus in Japan	Disaster prevention drill/activitie s	Crime prevention activities	Removing graffiti or cleanup activities	Road safety instructions and patrols		School education activities	Sports activities	Cultural and artistic activities such as music or art festivals
Total (N=387)	26.4	11.1	10.9	6.7	9.0	25.3	38.5	54. 5
Permanent Resident (N=154)	30.5	13.0	6.5	6.5	5.8	24.0	30.5	53 2
Dependent (N=38)	34.2	13.2	18.4	7.9	15.8	34.2	34.2	42.1
Engineer/Specialist in Technologies/Humanities/International Services (N=71)	19.7	7.0	9.9	4.2	7.0	22.5	50.7	56.3
Special Permanent Resident (N=3)	100. 0	66.7	0.0	0.0	0.0	33.3	33.3	33.3
Management (N=16)	25.0	12.5	12.5	12.5	18.8	12.5	37.5	68.8
Spouse or Child of Japanese National (N=12)	8.3	8.3	8.3	0.0	0.0	33.3	33.3	50.0
Intra-company Transferee (N=12)	8.3	0.0	8.3	8.3	0.0	16.7	33.3	75.0
Designated Activities (N=10)	20.0	10.0	10.0	20.0	20.0	20.0	50.0	30.0
Student (N=15)	26.7	13.3	26.7	13.3	13.3	53.3	33.3	73.3
Long-Term resident (N=9)	11.1	11.1	22.2	0.0	11.1	11.1	33.3	66.7
Highlyskilled professional (N=28)	28.6	7.1	14.3	3.6	14.3	25.0	64.3	46.4
Special fields Worker (N=3)	0.0	0.0	0.0	0.0	0.0	33.3	66.7	0.0
Specified skilled worker (N=3)	0.0	0.0	0.0	0.0	66.7	33.3	100.0	100.0
Spouse or Child of Permanent Resident (N=5)	40.0	20.0	40.0	20.0	20.0	40.0	0.0	60.0
Others (N=8)	25.0	12.5	12.5	12.5	0.0	12.5	25.0	87.5
Residency status in Japan	Interacting with	Festivals	Japanese	Teaching your mother	Activities on social issues such as disasters,	Online	Others	
	Japanese people	and events preparation	class assistance	tongue to Japanese people	environment, poverty, or human rights	activity	Others	No answer
Total (N=387)	1 '			Japanese	environment, poverty, or	activity	2. 3	No answer
	people	preparation	assistance	Japanese people	environment, poverty, or human rights			
Total (N=387)	people 43.9	preparation 44.2	assistance 17.3	Japanese people 27.6	environment, poverty, or human rights 24. 3	13.7	2.3	3.9
Total (N=387) Permanent Resident (N=154)	people 43.9 41.6	preparation 44.2 39.6	assistance 17.3 16.9	Japanese people 27.6 23.4	environment, poverty, or human rights 24. 3 24. 0	13.7 13.6	2.3	3.9 4.5
Total (N=387) Permanent Resident (N=154) Dependent (N=38)	people 43.9 41.6 39.5	preparation 44.2 39.6 39.5	assistance 17.3 16.9 23.7	Japanese people 27. 6 23. 4 36. 8	environment, poverty, or human rights 24. 3 24. 0 31. 6	13.7 13.6 10.5	2.3 1.9 2.6	3.9 4.5 5.3
Total (N=387) Permanent Resident (N=154) Dependent (N=38) Erginaut/Specifiet in Technologie/Numarities/Informational Services (N=71)	people 43.9 41.6 39.5 53.5	preparation 44. 2 39. 6 39. 5 54. 9	assistance 17.3 16.9 23.7 21.1	Japanese people 27. 6 23. 4 36. 8 32. 4	environment, poverty, or human rights 24. 3 24. 0 31. 6 23. 9	13.7 13.6 10.5 12.7	2.3 1.9 2.6 0.0	3.9 4.5 5.3 2.8
Total (N=387) Permanent Resident (N=154) Dependent (N=38) EngineerSpecifies in Technologies/Humanitee/International Services (N=71) Special Permanent Resident (N=3)	people 43.9 41.6 39.5 53.5 0.0	preparation 44.2 39.6 39.5 54.9 33.3	assistance 17.3 16.9 23.7 21.1 0.0	Japanese people 27. 6 23. 4 36. 8 32. 4 0. 0	environment, poverty, or human rights 24. 3 24. 0 31. 6 23. 9 33. 3	13.7 13.6 10.5 12.7 0.0	2.3 1.9 2.6 0.0 0.0	3.9 4.5 5.3 2.8 0.0
Total (N=387) Permanent Resident (N=154) Dependent (N=38) Ergner:Social in Technologies/Normanited/Informational Services (N=71) Special Permanent Resident (N=3) Management (N=16)	people 43. 9 41. 6 39. 5 53. 5 0. 0 31. 3	preparation 44.2 39.6 39.5 54.9 33.3 50.0	17.3 16.9 23.7 21.1 0.0 18.8	Japanese people 27. 6 23. 4 36. 8 32. 4 0. 0 18. 8	environment, poverty, or human rights 24. 3 24. 0 31. 6 23. 9 33. 3 25. 0	13.7 13.6 10.5 12.7 0.0 12.5	2.3 1.9 2.6 0.0 0.0 0.0 6.3	3.9 4.5 5.3 2.8 0.0 0.0
Total (N=387) Permanent Resident (N=154) Dependent (N=38) Engineer/Specifiel in Technologies/Humanities/Informational Services (N=71) Special Permanent Resident (N=3) Management (N=16) Spouse or Child of Japanese National (N=12)	people 43. 9 41. 6 39. 5 53. 5 0. 0 31. 3 25. 0	preparation 44.2 39.6 39.5 54.9 33.3 50.0 33.3	17.3 16.9 23.7 21.1 0.0 18.8 16.7	Japanese people 27. 6 23. 4 36. 8 32. 4 0. 0 18. 8 25. 0	environment, poverty, or human rights 24. 3 24. 0 31. 6 23. 9 33. 3 25. 0 16. 7	13.7 13.6 10.5 12.7 0.0 12.5 0.0	2.3 1.9 2.6 0.0 0.0 0.0 6.3 8.3	3.9 4.5 5.3 2.8 0.0 0.0 0.0
Total (N=387) Permanent Resident (N=154) Dependent (N=38) Erginer:Specifiet in Technologies/Humanitec/Infernational Services (N=71) Special Permanent Resident (N=3) Management (N=16) Spouse or Child of Japanese National (N=12) Intra-company Transferee (N=12)	people 43.9 41.6 39.5 53.5 0.0 31.3 25.0 50.0	preparation 44.2 39.6 39.5 54.9 33.3 50.0 33.3 50.0	17.3 16.9 23.7 21.1 0.0 18.8 16.7 0.0	Japanese people 27. 6 23. 4 36. 8 32. 4 0. 0 18. 8 25. 0 8. 3	environment, poverty, or human rights 24. 3 24. 0 31. 6 23. 9 33. 3 25. 0 16. 7 0. 0	13.7 13.6 10.5 12.7 0.0 12.5 0.0 8.3	2.3 1.9 2.6 0.0 0.0 6.3 8.3 8.3 8.3	3.9 4.5 5.3 2.8 0.0 0.0 0.0 0.0
Total (N=387) Permanent Resident (N=154) Dependent (N=38) EngineerSpecifiet in TechnologierMunarket/International Services (N=70) Special Permanent Resident (N=3) Management (N=16) Spouse or Child of Japanese National (N=12) Intra-company Transferee (N=12) Designated Activities (N=10)	People 43.9 41.6 39.5 53.5 0.0 31.3 25.0 50.0 50.0 20.0	preparation 44.2 39.6 39.5 54.9 33.3 50.0 33.3 50.0 30.0	17.3 16.9 23.7 21.1 0.0 18.8 16.7 0.0 10.0	Japanese people 27. 6 23. 4 36. 8 32. 4 0. 0 18. 8 25. 0 8. 3 30. 0	environment, poverty, or human rights 24. 3 24. 0 31. 6 23. 9 33. 3 25. 0 16. 7 0. 0 30. 0	13.7 13.6 10.5 12.7 0.0 12.5 0.0 8.3 10.0	2.3 1.9 2.6 0.0 0.0 0.0 6.3 8.3 8.3 8.3 0.0	3.9 4.5 5.3 2.8 0.0 0.0 0.0 0.0 0.0 0.0 20.0
Total (N=387) Permanent Resident (N=154) Dependent (N=38) ErgineerSpecifie in Technologies/HumarKet/Hermition/Services (N=70) Special Permanent Resident (N=3) Management (N=16) Spouse or Child of Japanese National (N=12) Intra-company Transferee (N=12) Designated Activities (N=10) Student (N=15)	People 43.9 41.6 39.5 53.5 0.0 0 31.3 25.0 50.0 50.0 20.0 80.0	preparation 44. 2 39. 6 39. 5 54. 9 33. 3 50. 0 33. 3 50. 0 30. 0 46. 7	17.3 16.9 23.7 21.1 0.0 18.8 16.7 0.0 10.0 20.0	Japanese people 27. 6 23. 4 36. 8 32. 4 0. 0 18. 8 25. 0 8. 3 30. 0 66. 7	environment, poverty, or humen rights 24. 3 24. 0 31. 6 23. 9 33. 3 25. 0 16. 7 0. 0 30. 0 46. 7	13.7 13.6 10.5 12.7 0.0 12.5 0.0 8.3 10.0 26.7	2.3 1.9 2.6 0.0 0.0 6.3 8.3 8.3 0.0 6.7	3.9 4.5 5.3 2.8 0.0 0.0 0.0 0.0 0.0 0.0 0.0 0.0 0.0 0
Total (N=387) Permanent Resident (N=154) Dependent (N=38) Engineer/Specific in Technologies/Numarities/Informational Services (N=70) Special Permanent Resident (N=3) Management (N=16) Spouse or Child of Japanese National (N=12) Intra-company Transferee (N=12) Designated Activities (N=10) Student (N=15) Long-Term resident (N=9)	People 43.9 41.6 39.5 53.5 0.0 0 31.3 25.0 50.0 20.0 80.0 22.2	preparation 44. 2 39. 6 39. 5 54. 9 33. 3 50. 0 33. 3 50. 0 30. 0 46. 7 33. 3	17.3 16.9 23.7 21.1 0.0 18.8 16.7 0.0 10.0 20.0 22.2	Japanese people 27. 6 23. 4 36. 8 32. 4 0. 0 18. 8 25. 0 8. 3 30. 0 66. 7 22. 2	environment, poverty, or human rights 24. 3 24. 0 31. 6 23. 9 33. 3 25. 0 16. 7 0. 0 30. 0 46. 7 11. 1	13.7 13.6 10.5 12.7 0.0 12.5 0.0 8.3 10.0 26.7 11.1	2.3 1.9 2.6 0.0 0.0 6.3 8.3 0.0 6.7 0.0	3.9 4.5 5.3 2.8 0.0 0.0 0.0 0.0 0.0 0.0 0.0 0.0 0.0 0
Total (N=387) Permanent Resident (N=154) Dependent (N=38) Erginer/Specific in Technologien/Annanties/Informational Services (N=70) Special Permanent Resident (N=3) Management (N=16) Spouse or Child of Japanese National (N=12) Intra-company Transferee (N=12) Designated Activities (N=10) Student (N=15) Long-Term resident (N=9) Highly skilled professional (N=28)	People 43.9 41.6 39.5 53.5 0.0 31.3 25.0 50.0 20.0 80.0 22.2 57.1	preparation 44. 2 39. 6 39. 5 54. 9 33. 3 50. 0 33. 3 50. 0 30. 0 46. 7 33. 3 50. 0	17.3 16.9 23.7 21.1 0.0 18.8 16.7 0.0 10.0 20.0 22.2 14.3	Japanese people 27. 6 23. 4 36. 8 32. 4 0. 0 18. 8 25. 0 8. 3 30. 0 66. 7 22. 2 28. 6	environment, poverty, or human rights 24. 3 24. 0 31. 6 23. 9 33. 3 25. 0 16. 7 0. 0 30. 0 46. 7 11. 1 21. 4	13.7 13.6 10.5 12.7 0.0 12.5 0.0 8.3 10.0 26.7 11.1 25.0	2.3 1.9 2.6 0.0 6.3 8.3 8.3 0.0 6.7 0.0 0.0	3.9 4.5 5.3 2.8 0.0 0.0 0.0 0.0 0.0 0.0 0.0 0.0 0.0 11.1
Total (N=387) Permanent Resident (N=154) Dependent (N=38) Erginer/Specifie in Technologies/Numarities/Informations/Services (N=70) Special Permanent Resident (N=3) Management (N=16) Spouse or Child of Japanese National (N=12) Intra-company Transferee (N=12) Designated Activities (N=10) Student (N=15) Long-Term resident (N=9) Highly skilled professional (N=28) Special fields Worker (N=3)	people 43.9 41.6 39.5 53.5 0.0 31.3 25.0 50.0 20.0 80.0 22.2 57.1 33.3	preparation 44. 2 39. 6 39. 5 54. 9 33. 3 50. 0 33. 3 50. 0 30. 0 46. 7 33. 3 50. 0 30. 0 40. 7 33. 3 50. 0 0. 0	17.3 16.9 23.7 21.1 0.0 18.8 16.7 0.0 10.0 20.0 22.2 14.3 0.0	Japanese people 27. 6 23. 4 36. 8 32. 4 0. 0 18. 8 25. 0 18. 8 25. 0 8. 3 30. 0 66. 7 22. 2 28. 6 0. 0	environment, poverty, or human rights 24. 3 24. 0 31. 6 23. 9 33. 3 25. 0 16. 7 0. 0 30. 0 46. 7 11. 1 21. 4 0. 0	13.7 13.6 10.5 12.7 0.0 12.5 0.0 8.3 10.0 26.7 11.1 25.0 33.3	2.3 1.9 2.6 0.0 6.3 8.3 8.3 0.0 6.7 0.0 0.0 0.0 0.0	3.9 4.5 5.3 2.8 0.0 0.0 0.0 20.0 0.0 0.0 0.0 0.0 11.1 0.0 0.0

	-							(%)
Total number of years you have lived in Japan	Disaster prevention drill/activitie s	Crime prevention activities	Removing graffiti or cleanup activities	Road safety instructions and patrols		School education activities	Sports activities	Cultural and artistic activities such as music or art festivals
Total (N=387)	26.4	11.1	10.9	6.7	9.0	25.3	38.5	54. 5
Less than 1 year (N=41)	19.5	9.8	14.6	12.2	12.2	24.4	41.5	56. 1
1 to 3 years (N=54)	27.8	3.7	14.8	7.4	11.1	18.5	61.1	55.6
3 to 5 years (N=50)	18.0	6.0	10.0	4.0	4.0	22.0	30.0	60.0
5 to 10 years (N=80)	28.8	12.5	12.5	5.0	17.5	36.3	45.0	56. 3
10 to 20 years (N=76)	26.3	11.8	10.5	7.9	6.6	25. 0	36.8	57.9
20 years or more (N=78)	32. 1	17.9	5.1	6.4	1.3	23. 1	21.8	46.2
Total number of years you have lived in Japan	Interacting with Japanese people	Festivals and events preparation	Japanese class assistance	Teaching your mother tongue to Japanese people	Activities on social issues such as disasters, environment, poverty, or human rights	Online activity	Others	No answer
Total (N=387)	43.9	44.2	17.3	27.6	24.3	13.7	2.3	3.9
Less than 1 year (N=41)	51.2	39.0	17.1	41.5	31.7	12.2	2. 4	4. 9
1 to 3 years (N=54)	57.4	51.9	18.5	31.5	24. 1	18.5	1.9	1. 9
3 to 5 years (N=50)	42.0	50.0	24.0	32.0	14.0	12.0	0.0	4. 0
5 to 10 years (N=80)	46.3	47.5	17.5	30.0	35.0	18.8	3.8	0.0
10 to 20 years (N=76)	35.5	39.5	14.5	22.4	15.8	10.5	1.3	6.6
20 years or more (N=78)	35.9	39.7	16.7	19.2	23.1	11.5	3. 8	5.1

Activities in which you would be interested in x Years of living in Japan

Activities in which you would be interested in x Area of residence

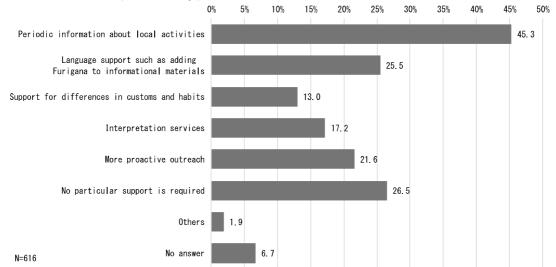
								(%)
The area you live in	Disaster prevention drill/activitie s	Crime prevention activities	Removing graffiti or cleanup activities	Road safety instructions and patrols		School education activities	Sports activities	Cultural and artistic activities such as music or art festivals
Total(N=387)	26.4	11.1	10.9	6.7	9.0	25.3	38.5	54. 5
Shiba area(N=94)	26.6	12.8	9.6	4.3	5.3	27.7	29.8	52. 1
Azabu area(N=127)	26.0	11.0	11.0	6.3	7.1	25. 2	46.5	57.5
Akasaka area(N=49)	26.5	14.3	12.2	10.2	14.3	28.6	32. 7	59. 2
Takanawa area(N=53)	26.4	7.5	13.2	9.4	15.1	28.3	35.8	49.1
Shibaura Konan area(N=64)	26.6	9.4	9.4	6.3	9.4	17.2	42. 2	53.1

The area you live in	Interacting with Japanese people	Festivals and events preparation	Japanese class assistance	Teaching your mother tongue to Japanese people	Activities on social issues such as disasters, environment, poverty, or human rights	Online activity	Others	No answer
Total(N=387)	43.9	44.2	17.3	27.6	24.3	13.7	2.3	3.9
Shiba area(N=94)	35.1	41.5	16.0	18.1	20.2	17.0	3.2	2. 1
Azabu area(N=127)	38.6	48.8	15.0	27.6	22.8	10.2	2.4	4.7
Akasaka area(N=49)	46.9	51.0	28.6	32.7	28.6	20. 4	2.0	2. 0
Takanawa area(N=53)	50. 9	37.7	17.0	35.8	32. 1	9.4	3.8	5. 7
Shibaura Konan area(N=64)	59.4	39.1	15.6	31.3	23.4	14.1	0.0	4.7

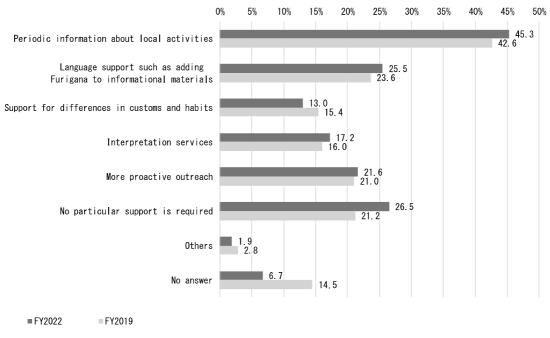
Q18 What kind of support do you need when taking part in local activities? (Circle all applicable answers)

"Periodic information about local activities" was the most common response, at 45.3%, followed by "No particular support is required," at 26.5%, "Language support such as adding Furigana to informational materials," at 25.5%, and "More active outreach," at 21.6%.

Compared to the previous survey, "Periodic information about local activities" increased by 2.7 points, from 42.6% to 45.3% (in this survey), while "No particular support is required" increased by 5.3 points from 21.2% to 26.5% (in this survey.)



Comparison with the previous survey



(N=616)

(N=495)

130

Necessary support when taking a part in local activities x Nationality or region

								(%)
Nationality	Periodic information about local activities		Support for differences in customs and habits	Interpretatio	IMore	No particular support is required	Others	No answer
Total (N=616)	45. 3	25.5	13.0	17.2	21.6	26.5	1.9	6.7
North America (N=104)	52. 9	29.8	9.6	18.3	27.9	26.0	1.0	8.7
Republic of Korea/North Korea(N=76)	31.6	21.1	5.3	11.8	22.4	38. 2	2.6	6.6
China/Taiwan(N=199)	47.7	15.6	14.6	7.0	21.6	31.2	0.5	4.0
Europe(N=105)	50. 5	27.6	13.3	22.9	25.7	25. 7	1.9	6.7
Other Asian Oceanic Region (NN=109)	35.8	39. 4	17.4	31.2	12. 8	12. 8	5.5	8.3
Others (N=28)	60. 7	28.6	17.9	28.6	17.9	17.9	0.0	7.1

Necessary support when taking a part in local activities x Residency status

								(%)
Residencystatus in Japan	Periodic information about local activities	Language support such as adding Furigana to informational materials	Support for differences in customs and habits	Interpretatio n services	More proactive outreach	No particular support is required	Others	No answer
Total (N=616)	45.3	25.5	13.0	17.2	21.6	26.5	1.9	6.7
Permanent Resident(N=258)	41.9	17.8	11.6	10.1	18.2	31.4	1.6	7.4
Dependent(N=55)	45.5	47.3	27.3	40.0	21.8	12.7	3.6	9.1
Engineer/Specialist in Technologies/Humanities/International Services(N=101)	52. 5	24.8	10.9	12.9	29.7	21.8	2.0	4.0
Special Permanent Resident(N=12)	0.0	0.0	0.0	0.0	0.0	83.3	8.3	8.3
Management(N=28)	50. 0	32.1	17.9	25.0	3.6	28.6	3.6	3.6
Spouse or Child of Japanese National(N=22)	54. 5	36.4	9.1	13.6	40. 9	27.3	0.0	0.0
Intra-company Transferee (N=18)	50.0	33.3	5.6	22.2	33.3	33.3	0.0	5.6
Designated Activities (N=13)	15.4	15.4	0.0	30.8	7.7	7.7	15.4	15.4
Student(N=22)	54. 5	22.7	9.1	9.1	31.8	36.4	0.0	0.0
Long-Term resident(N=21)	52. 4	33.3	9.5	19.0	23.8	19.0	0.0	9.5
Highlyskilled professional (N=35)	54.3	34.3	8.6	22.9	34. 3	20.0	0.0	2.9
Special fields Worker(N=6)	33. 3	16.7	50.0	50.0	0.0	16.7	0.0	0.0
Specified skilled worker(N=3)	33. 3	33.3	33.3	33.3	0.0	33.3	0.0	33.3
Spouse or Child of Permanent Resident(N=8)	62.5	37.5	0.0	12.5	12.5	12.5	0.0	12.5
Others (N=11)	54.5	45.5	36.4	63.6	18.2	0.0	0.0	9.1

Necessary support when taking a part in local activities x Years of living in Japan

			-					(%)
Total number of years you have lived in Japan	Periodic information about local activities	Language support such as adding Furigana to informational materials	Support for differences in customs and habits	Interpretatio n services	More proactive outreach	No particular support is required	Others	No answer
Total (N=616)	45.3	25.5	13.0	17.2	21.6	26.5	1.9	6.7
Less than 1 year (N=56)	53.6	28.6	14.3	30.4	25.0	12.5	0.0	17.9
1 to 3 years (N=80)	50.0	45.0	21.3	36.3	30.0	15.0	3.8	5.0
3 to 5 years (N=68)	60.3	39.7	17.6	20.6	27.9	13.2	0.0	4.4
5 to 10 years (N=112)	48. 2	25.9	15.2	15.2	25.9	26.8	0.9	0.0
10 to 20 years (N=125)	43. 2	16.0	12.0	11.2	18.4	31.2	1.6	6.4
20 years or more (N=157)	35. 7	15.9	6.4	8.9	14.0	40. 1	1.9	7.6

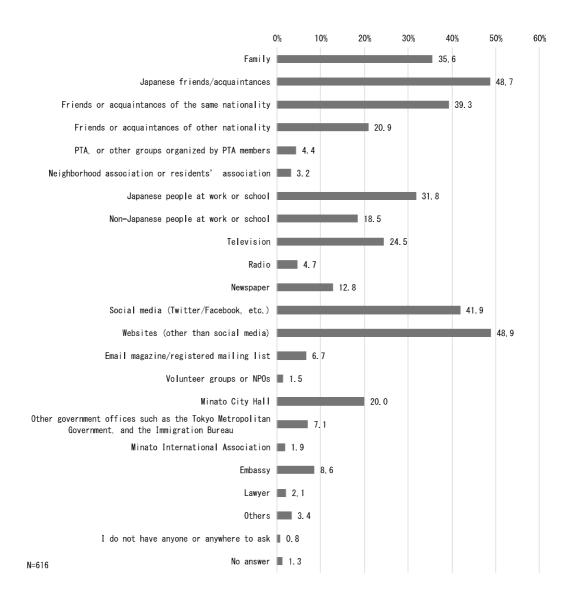
								(%)
The area you live in	Periodic information about local activities	Language support such as adding Furigana to informational materials	Support for differences in customs and habits	Unterpretatio	More proactive outreach	No particular support is required	Others	No answer
Total (N=616)	45.3	25. 5	13.0	17.2	21.6	26.5	1.9	6.7
Shiba area(N=138)	54. 3	26.8	10.1	11.6	19.6	26. 1	2. 2	2.9
Azabu area(N=203)	46.8	32. 0	14.8	21.2	24. 1	23.6	2.0	7.4
Akasaka area(N=83)	41.0	21.7	12.0	22.9	14.5	31.3	0.0	8.4
Takanawa area(N=89)	39. 3	19.1	10.1	15.7	23.6	31.5	2. 2	3.4
Shibaura Konan area(N=100)	40. 0	20. 0	17.0	14.0	24.0	25.0	3.0	9.0

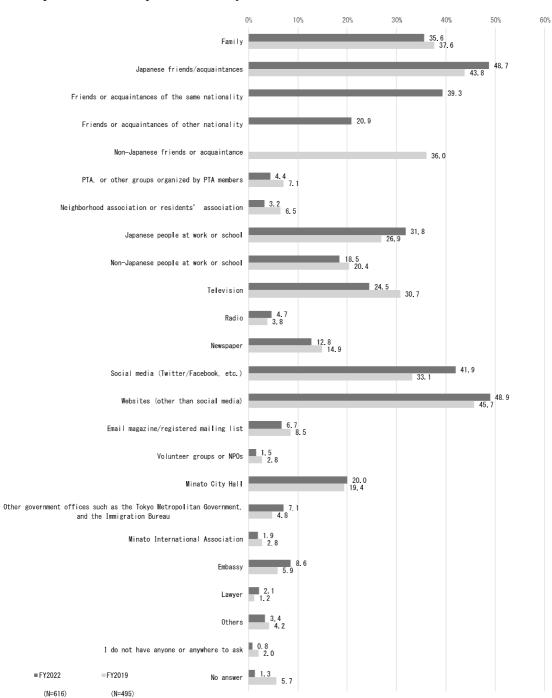
Q19 When you need information, where do you usually get it from?

(Circle all applicable answers)

"Websites (other than social media)" accounted for the highest percentage at 48.9%, followed by "Japanese friends/acquaintances" at 48.7%, "Social media (Twitter, Facebook, etc.)" at 41.9%, and "friends or acquaintances of the same nationality" at 39.3%.

Compared to the previous survey, "Social media (Twitter, Facebook, etc.)" increased by 8.8 points, while "Japanese friends/acquaintances" increased by 4.9 points. "Television" decreased by 6.2 points.





Comparison with the previous survey

Information collection method x Nationality or region

					anty e							(%)
Nationality	Family	Japanese friends/acq uaintances	Friends or acquaintanc es of the same nationality	acquaintanc	PTA, or other groups organized by PTA members	Neighborho od association or residents' association	Japanese	Non- Japanese people at work or school	Television	Radio	Newspaper	Social media (Twitter/Fac ebook, etc.)
Total (N=616)	35.6	48.7	39.3	20. 9	4.4	3. 2	31.8	18.5	24.5	4.7	12.8	41.9
North America (N=104)	47.1	64.4	36.5	23. 1	6. 7	4.8	45.2	25.0	17.3	1.0	12.5	37.5
Republic of Korea/North Korea (N=76)	34.2	47.4	31.6	6, 6	2, 6	2, 6	30, 3	7.9	39.5	7.9	17.1	38.2
China/Taiwan (N=199)	35.7	39.2	45. 7	16. 1	4. 0	4. 0	20. 6	17.1	34. 2	6.0	14.6	43.7
Europe (N=105)	35.2	59.0	43.8	32.4	3.8	1.0	41.9	21.9	13.3	4.8	13.3	41.9
Other Asian Oceanic Region (N=109)	25.7	45.0	32.1	22. 9	2.8	3.7	31.2	15.6	15.6	2.8	6.4	43.1
Others (N=28)	32.1	46.4	39.3	46.4	10. 7	0. 0	39.3	42. 9	25.0	7.1	10.7	53.6
Nationality	Websites (other than social media)			Minato City Hall	Other government offices such as the Tokyo Metropolitan Government, and the Immigration Bureau	Minato Internationa I Association	Embassy	Lawyer	Others	l do not have anyone or anywhere to ask	No answer	
Total (N=616)	48.9	6.7	1.5	20. 0	7.1	1. 9	8.6	2.1	3.4	0.8	1.3	1
North America (N=104)	54.8	8.7	0.0	20. 2	9.6	1.0	11.5	2. 9	7.7	1.9	1.9]
Republic of Korea/North Korea (N=76)	39.5	5.3	1.3	18.4	9. 2	1.3	5.3	3. 9	5.3	1.3	0.0]
China/Taiwan (N=199)	42.2	9.0	3.0	19. 1	7.0	2. 0	4.5	0. 0	1.0	0.0	2.0]
Europe (N=105)	63.8	3.8	1.0	20. 0	8, 6	3.8	14. 3	5.7	4.8	1.0	0.0	
Other Asian Oceanic Region (N=109)	43.1	3.7	0.9	19. 3	3. 7	1.8	9.2	0. 0	1.8	0. 9	0.9	
Others (N=28)	71.4	10.7	0.0	35. 7	10. 7	0. 0	14. 3	3.6	0.0	0.0	0.0	

Information collection method x Residency status

												(%)
Residencystatus in Japan	Family	Japanese friends/acq uaintances	Friends or acquaintanc es of the same nationality	acquaintanc es of other	PTA, or other groups organized by PTA members	Neighborho od association or residents' association	Japanese people at work or school	Non- Japanese people at work or school	Television	Radio	Newspaper	Social media (Twitter/Fac ebook, etc.)
Total (N=616)	35,6	48.7	39,3	20.9	4.4	3.2	31.8	18.5	24.5	4.7	12, 8	41,9
Permanent Resident (N=258)	47.7	46.5	33.3	15.9	3.5	3.1	24.8	14.7	34.5	7.0	17.4	32.6
Dependent (N=55)	23.6	45.5	50.9	30.9	14.5	0.0	14.5	12.7	7.3	0.0	5.5	49.1
Engineen/Specialist in Technologies/Humanities International Services (N=109	21.8	48.5	50.5	28.7	2.0	4.0	44.6	23.8	20.8	2. 0	12.9	55.4
Special Permanent Resident (N=12)	41.7	33.3	16.7	8.3	0.0	16.7	25.0	0.0	41.7	25.0	25.0	58.3
Management (N=28)	17.9	57.1	28.6	17.9	0.0	0.0	39.3	10.7	21.4	3.6	10.7	42.9
Spouse or Child of Japanese National (N=22)	81.8	45.5	27.3	22.7	4.5	4.5	27.3	22.7	31.8	4.5	13.6	36.4
Intra-company Transferee (N=18)	22. 2	66.7	50.0	33. 3	16.7	0.0	77.8	38.9	33.3	0. 0	11.1	55.6
Designated Activities (N=13)	15.4	46.2	30.8	0.0	0.0	0.0	0.0	7.7	7.7	7.7	15.4	46.2
Student (N=22)	13.6	40.9	36.4	9.1	0.0	0.0	18.2	13.6	4.5	4.5	0.0	36.4
Long-Term resident (N=21)	47.6	76.2	38.1	14.3	0.0	9.5	57.1	19.0	28.6	4.8	4.8	28.6
Highlyskilled professional (N=35)	5.7	57.1	51.4	37.1	8.6	8.6	57.1	37.1	5.7	2. 9	8.6	51.4
Special fields Worker (N=6)	16.7	66.7	50.0	16.7	16.7	0.0	50.0	33.3	0.0	0.0	16.7	50.0
Specified skilled worker (N=3)	33, 3	33. 3	33, 3	0.0	0.0	0.0	66.7	33.3	33.3	0.0	0.0	100.0
Spouse or Child of Permanent Resident (N=8)	87, 5	37.5	50.0	37.5	0.0	0.0	0.0	25.0	0, 0	0.0	0, 0	50.0
Others (N=11)	18.2	27.3	45.5	18.2	0.0	0.0	36.4	36.4	9.1	0. 0	0.0	45.5
Residencystatus in Japan	Websites (other than social media)	Email magazine/r egistered mailing list	Volunteer groups or NPOs	Minato City Hall	Other government offices such as the Tokyo Metropolitan Government, and the Immigration Bureau	Minato Internationa I Association	Embassy	Lawyer	Others	l do not have anyone or anywhere to ask	No answer	
Total (N=616)	48.9	6.7	1.5	20.0	7.1	1.9	8.6	2.1	3.4	0.8	1.3	1
Permanent Resident (N=258)	48.1	7.8	1.9	22.1	7.4	1.2	7.4	2.7	3.1	0.8	2.3	1
Dependent (N=55)	45.5	7.3	0.0	16.4	1.8	1.8	14.5	1.8	3.6	1.8	1.8	1
Engineen/Specialist in Technologies/Humanities International Services $(N=10)$	53. 5	5.9	2.0	20.8	11.9	3.0	10.9	3.0	2.0	0. 0	0.0	
Special Permanent Resident (N=12)	33. 3	0.0	0.0	33. 3	0.0	8.3	0.0	0.0	0. 0	0. 0	0.0	
Management (N=28)	53.6	7.1	7.1	7.1	3.6	3.6	7.1	0.0	3.6	3.6	0.0	
Spouse or Child of Japanese National (N=22)	63.6	13.6	0.0	18.2	4.5	0.0	9.1	4.5	9.1	0.0	0.0	
Intra-company Transferee (N=18)	55.6	0.0	0.0	5.6	5.6	5.6	16.7	0.0	5.6	0. 0	0.0	
Designated Activities (N=13)	30.8	0.0	0.0	7.7	0.0	0.0	0.0	0.0	0.0	0.0	0.0	
Student (N=22)	40.9	0.0	0.0	13.6	13.6	0.0	0.0	0.0	9.1	4.5	0.0	
Long-Term resident (N=21)	52.4	9.5	0.0	38.1	4.8	4.8	4.8	0.0	9.5	0.0	0.0	
Highlyskilled professional (N=35)	51.4	8.6	0.0	20.0	11.4	0.0	8.6	0.0	2. 9	0.0	0.0	1
Special fields Worker (N=6)	33.3	0.0	0.0	33.3	0.0	16.7	33.3	0.0	0.0	0.0	0.0	1
Specified skilled worker (N=3)	66.7	0.0	0.0	0.0	0.0	0.0	0.0	0.0	0.0	0.0	0.0	4
Spouse or Child of Permanent Resident (N=8)	25.0	0.0	0.0	37.5	12.5	0.0	12.5	12.5	0.0	0.0	0.0	
Others (N=11)	63.6	0.0	0.0	0.0	0.0	0.0	0.0	0.0	0.0	0.0	0.0	J

Information collection method x Years of living in Japan
--

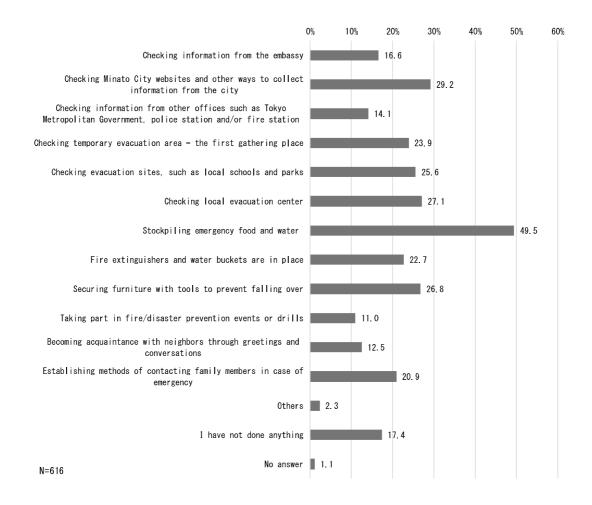
												(%)
Total number of years you have lived in Japan	Family	Japanese friends/acq uaintances	Friends or acquaintanc es of the same nationality	Friends or acquaintanc es of other nationality	other	Neighborho od association or residents' association	Japanese people at work or school	Non- Japanese people at work or school	Television	Radio	Newspaper	Social media (Twitter/Fac ebook, etc.)
Total (N=616)	35.6	48.7	39.3	20.9	4.4	3. 2	31.8	18.5	24. 5	4.7	12.8	41.9
Less than 1 year (N=56)	12.5	42.9	48.2	33.9	5.4	0.0	48.2	35.7	10.7	1.8	5.4	37.5
1 to 3 years (N=80)	16.3	60.0	52.5	26.3	6.3	3.8	38.8	25.0	11.3	2.5	8.8	57.5
3 to 5 years (N=68)	33. 8	42.6	52.9	22.1	4.4	1.5	27. 9	19.1	19.1	2.9	8.8	54.4
5 to 10 years (N=112)	27. 7	51, 8	39.3	29, 5	4.5	3.6	38.4	20.5	17, 9	1.8	8.0	46.4
10 to 20 years (N=125)	45. 6	48.8	37.6	16.8	5.6	1.6	33.6	18.4	27. 2	2.4	12.0	44. 8
20 years or more (N=157)	51.0	43.3	24.2	11.5	1.9	6.4	21.0	8.9	38.9	11.5	24.8	26.8
Tdal number of years you have lived in Japan	Websites (other than social media)	Email magazine/r egistered mailing list	Volunteer groups or NPOs	Minato City Ha ll	Other government offices such as the Tokyo Metropolitian Government, and the Immigration Bureau	Minato Internationa I Association	Embassy	Lawyer	Others	I do not have anyone or anywhere to ask	No answer	
Total (N=616)	48.9	6.7	1.5	20.0	7.1	1.9	8.6	2.1	3, 4	0.8	1.3	
Less than 1 year (N=56)	60. 7	1.8	0.0	10.7	3.6	1.8	8.9	0.0	3.6	1.8	1.8	
1 to 3 years (N=80)	47. 5	10.0	1.3	13.8	5.0	2.5	10.0	1.3	6.3	2.5	0.0	
							0.0	1.5	2.9	0.0	0.0	
3 to 5 years (N=68)	55. 9	7.4	1.5	25.0	8.8	7.4	2.9	1.0	Z. 9	0.0	0.0	
3 to 5 years (N=68) 5 to 10 years (N=112)	55. 9 50. 0	7.4 5.4	1.5 1.8	25.0 13.4	8.8 8.0	7.4	2.9	2.7	3.6	0.0	0.0	

4. Creating a Community that is Well-Prepared for Disasters

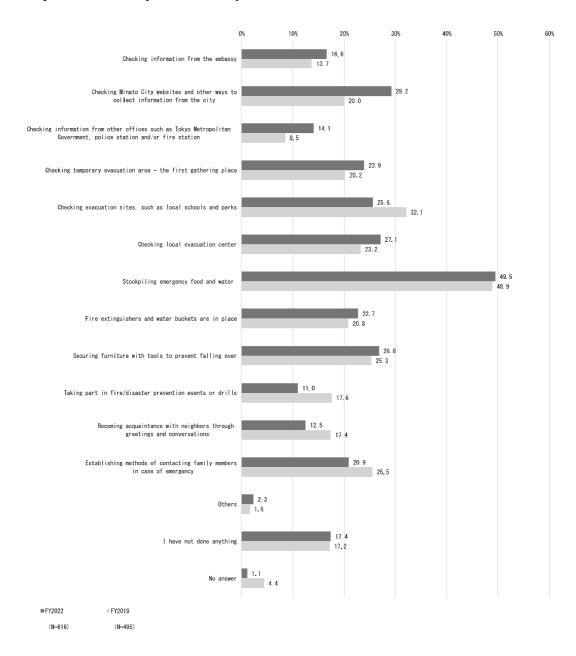
Q20 What preparations do you do for an earthquake or other disaster?

(Circle all applicable answers)

The most common response was "Stockpiling emergency food and water" at 49.5%, followed by "Checking Minato City websites and other ways to collect information from the city" at 29.2%, "Checking local evacuation center" at 27.1%, and "Securing furniture with tools to prevent falling over" at 26.8%. Compared to the previous survey, "Checking Minato City websites and other ways to collect information from the city" increased by 9.2 points, "Checking information from other offices such as Tokyo Metropolitan Government, police station and/or fire station" increased by 5.6 points, and "Taking part in fire/disaster prevention events or drills" decreased by 6.6 points.



Comparison with the previous survey



Preparation measures regarding natural disasters x Nationality or region

								(%)
Nationality	Checking information from the embassy	Checking Minato City websites and other ways to collect information from the city	Checking information from other offices such as Tokyo Metropolitan Government, police station and/or fire station	Checking temporary evacuation area - the first gathering place	Checking evacuation sites, such as local schools and parks	Checking local evacuation center	Stockpiling emergency food and water	Fire extinguisher s and water buckets are in place
Total (N=616)	16.6	29.2	14.1	23.9	25.6	27.1	49.5	22.7
North America (N=104)	33. 7	31.7	18.3	27.9	26. 9	12.5	59.6	30.8
Republic of Korea/North Korea (N=76)	7.9	22.4	7.9	14.5	31.6	31.6	48.7	14.5
China/Taiwan (N=199)	7.5	29.6	13.6	22.6	29.6	42.2	47.7	23.6
Europe (N=105)	26. 7	31.4	11.4	26. 7	19.0	13.3	50.5	20. 0
Other Asian Oceanic Region (N=109)	14.7	27.5	17.4	24.8	18.3	22.0	44.0	23.9
Others (N=28)	7.1	32.1	17.9	25.0	28.6	35.7	46.4	21.4
Nationality	Securing furniture with tools to prevent falling over	Taking part in fire/disaster prevention events or drills	Becoming acquaintance with neighbors through greetings and conversations	Establishing methods of contacting family members in case of emergency	Others	I have not done anything	No answer	
Total (N=616)	26.8	11.0	12.5	20. 9	2. 3	17.4	1.1	
North America (N=104)	28.8	9.6	18.3	24.0	4.8	16.3	0.0	
Republic of Korea/North Korea (N=76)	30. 3	10.5	14.5	18.4	3.9	19.7	2.6	
China/Taiwan (N=199)	24. 1	10.6	8.0	24.6	0.0	14.6	1.0	
Europe (N=105)	30.5	11.4	10.5	20.0	2.9	19.0	0.0	
Other Asian Oceanic Region (N=109)	24. 8	12.8	12.8	16.5	2.8	21.1	1.8	
Others (N=28)	28.6	14.3	25.0	14.3	3.6	14.3	0.0	

Preparation measures regarding natural disasters x Residency status

1	U	C			•			
	1		1	1			1	(%)
Residency status in Japan	Checking information from the embassy	Checking Minato City websites and other ways to collect information from the city		Checking temporary evacuation area - the first gathering place	Checking evacuation sites, such as local schools and parks	Checking local evacuation center	Stockpiling emergency food and water	Fire extinguishe s and water buckets are in place
Total (N=616)	16.6	29.2	14.1	23.9	25.6	27.1	49.5	22.7
Permanent Resident (N=258)	13.6	31.4	15.5	25.2	29.8	32.6	52.7	23.6
Dependent (N=55)	21.8	29.1	18.2	25.5	25.5	27.3	54.5	34.5
Engineer/Specialist in Technologies/Humanities/International Services (N=101)	18.8	27.7	12.9	23.8	26.7	23.8	39.6	14.9
Special Permanent Resident (N=12)	8.3	25.0	0.0	33.3	33.3	41.7	33.3	8.3
Management (N=28)	14.3	17.9	14.3	14.3	14.3	7.1	60.7	21.4
Spouse or Child of Japanese National (N=22)	9.1	27.3	13.6	27.3	22.7	22.7	54.5	40.9
Intra-company Transferee (N=18)	27.8	33.3	11.1	16.7	27.8	22.2	72.2	33.3
Designated Activities (N=13)	15.4	38.5	7.7	15.4	7.7	15.4	30.8	23.1
Student (N=22)	18.2	31.8	27.3	22.7	13.6	40.9	40.9	9.1
Long-Term resident (N=21)	23.8	33.3	19.0	33.3	28.6	38.1	66. 7	23.8
Highlyskilled professional (N=35)	22. 9	31.4	5.7	20.0	14.3	11.4	42.9	28.6
Special fields Worker (N=6)	50.0	33.3	33.3	50.0	16.7	33.3	66.7	16.7
Specified skilled worker (N=3)	0.0	33.3	0.0	66. 7	66. 7	66.7	33.3	0.0
Spouse or Child of Permanent Resident (N=8)	25.0	25.0	0.0	12.5	12.5	0.0	25.0	12.5
Others (N=11)	0.0	0.0	0.0	0.0	18.2	0.0	27.3	0.0
Residency status in Japan	Securing furniture with tools to prevent falling over	Taking part in fire/disaster prevention events or drills	Becoming acquaintance with neighbors through greetings and conversations	Establishing methods of contacting family members in case of emergency	Others	l have not done anything	No answer	
Total (N=616)	26.8	11.0	12.5	20.9	2.3	17.4	1.1	
Permanent Resident (N=258)	30.6	12.0	15.1	24.8	2.3	14.7	1.6	
Dependent (N=55)	29.1	10.9	20.0	20.0	3.6	12.7	0.0	1
Engineer/Specialist in Technologies/Humanities/International Services (N=101)	20.8	8.9	5.0	20.8	2.0	20.8	1.0]
Special Permanent Resident (N=12)	16.7	16.7	16.7	8.3	8.3	16.7	0.0	
Management (N=28)	28.6	21.4	14.3	21.4	3.6	17.9	0.0]
Spouse or Child of Japanese National (N=22)	50.0	13.6	22.7	13.6	0.0	13.6	0.0	
Intra-company Transferee (N=18)	38.9	16.7	5.6	27.8	0.0	5.6	5.6	
Designated Activities (N=13)	23. 1	7.7	15.4	7.7	0.0	30.8	0.0	
Student (N=22)	13.6	9.1	9.1	13.6	0.0	4.5	0.0	
Long-Term resident (N=21)	28.6	9.5	9.5	33.3	0.0	9.5	0.0	
Highlyskilled professional (N=35)	14.3	5.7	8.6	8.6	2.9	31.4	0.0	
Special fields Worker (N=6)	16.7	16.7	16.7	16.7	0.0	0.0	0.0	
Specified skilled worker (N=3)	0.0	0.0	0.0	0.0	0.0	33.3	0.0	
Spouse or Child of Permanent Resident (N=8)	25.0	0.0	0.0	37. 5	0.0	37.5	0.0	

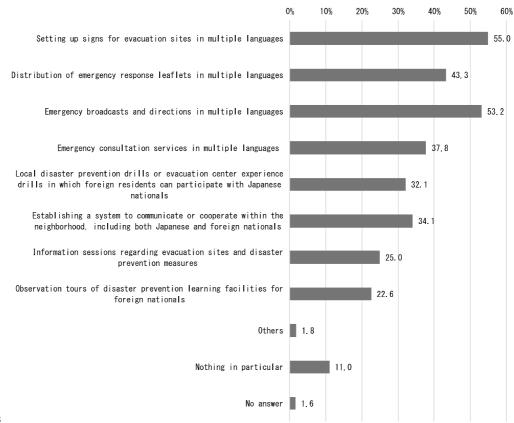
Preparation measures regarding natural disasters x Years of living in Japan

								(%)
Total number of years you have lived in Japan	Checking information from the embassy	Checking Minato City websites and other ways to collect information from the city	Checking information from other offices such as Tokyo Metropolitan Government, police station and/or fire station	Checking temporary evacuation area - the first gathering place	Checking evacuation sites, such as local schools and parks	Checking local evacuation center	Stockpiling emergency food and water	Fire extinguisher s and water buckets are in place
Total (N=616)	16.6	29.2	14.1	23.9	25.6	27.1	49.5	22. 7
Less than 1 year (N=56)	19.6	28.6	10.7	23. 2	16.1	16.1	28.6	17.9
1 to 3 years (N=80)	23.8	23.8	11.3	21.3	16.3	10.0	53.8	26.3
3 to 5 years (N=68)	14.7	33.8	11.8	22.1	32.4	22. 1	45.6	30. 9
5 to 10 years (N=112)	12.5	25.0	17.0	20.5	28.6	37.5	50.9	17.9
10 to 20 years (N=125)	21.6	34.4	14.4	25.6	29.6	26. 4	55. 2	18.4
20 years or more (N=157)	12.7	29.3	15.9	27.4	25.5	35.7	52. 9	24. 8
Total number of years you have lived in Japan	Securing furniture with tools to prevent falling over	Taking part in fire/disaster prevention events or drills	Becoming acquaintance with neighbors through greetings and conversations	Establishing methods of contacting family members in case of emergency	Others	l have not done anything	No answer	
Total (N=616)	26.8	11.0	12.5	20. 9	2.3	17.4	1.1	
Less than 1 year (N=56)	19.6	5.4	14.3	10.7	3.6	30. 4	0.0	
1 to 3 years (N=80)	22.5	8.8	13.8	17.5	2.5	22. 5	1.3	
3 to 5 years (N=68)	25.0	13.2	11.8	20.6	2.9	17.6	0.0	
5 to 10 years (N=112)	32.1	11.6	8.0	25.9	3.6	14.3	0.0	
10 to 20 years (N=125)	28.0	10.4	7.2	17.6	0.0	14. 4	0. 8	
20 years or more (N=157)	28. 7	12.7	18.5	26.1	1.9	14.0	1.9	

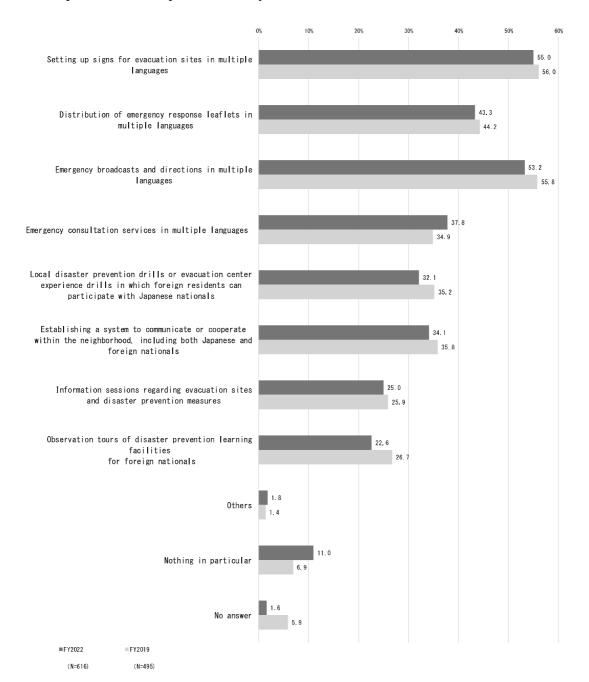
Q21 In case of disaster, people work together with the community. What measures would you like Minato City to take? (Circle all applicable answers)

The most common response, at 55.0%, was "Setting up signs for evacuation sites in multiple languages," followed by "Emergency broadcasts and directions in multiple languages" at 53.2%, and "Distribution of emergency response leaflets in multiple languages" at 43.3%.

In the previous survey, 56% answered that "Setting up signs for evacuation sites in multiple languages" and 55.8% answered that "Emergency broadcasts and directions in multiple languages." The demand for multilingual information in the event of a disaster continues to be high at approximately 60 %.



N=616



Comparison with the previous survey

		-		-	-	(%)
Nationality	Setting up signs for evacuation sites in multiple languages	Distribution of emergency response leaflets in multiple languages	Emergency broadcasts and directions in multiple languages	Emergency consultation services in multiple languages	Local disaster prevention drills or evacuation center experience drills in which foreign residents can participate with Japanese nationals	communicate or cooperate within
Total (N=616)	55.0	43.3	53. 2	37.8	32.1	34.1
North America (N=104)	63. 5	51.0	58.7	37.5	29.8	38.5
Republic of Korea/North Korea (N=76)	43. 4	32.9	43. 4	30.3	28.9	23.7
China/Taiwan (N=199)	47. 2	34.2	51.3	38.7	34. 7	35.7
Europe (N=105)	66. 7	51.4	66. 7	40.0	33.3	34.3
Other Asian Oceanic Region (N=109)	59.6	46.8	46.8	33.9	27.5	33. 9
Others (N=28)	57. 1	67.9	57. 1	64.3	42.9	42.9
Nationality	Information sessions regarding evacuation sites and disaster prevention measures	Observation tours of disaster prevention learning facilities for foreign nationals	Others	Nothing in particular	No answer	
Total (N=616)	25. 0	22.6	1. 8	11.0	1.6	
North America (N=104)	25. 0	22.1	0.0	9.6	1.0	
Republic of Korea/North Korea (N=76)	28. 9	18.4	1. 3	22.4	2.6	ļ
China/Taiwan (N=199)	20. 6	25.1	2. 0	11.1	1.0	ļ
Europe (N=105)	28.6	21.0	2.9	2.9	0.0	
Other Asian Oceanic Region (N=109)	24.8	19.3	2.8	11.0	2.8	ļ
Others (N=28)	35. 7	35.7	0.0	10.7	3.6	l

						(%)
Residency status in Japan	Setting up signs for evacuation sites in multiple languages	Distribution of emergency response leaflets in multiple languages	Emergency broadcasts and directions in multiple languages	Emergency consultation services in multiple languages	Local disaster prevention drills or ev acuation center experience drills in which foreign residents can participate with Japanese nationals	Establishing a system to communicate or cooperate within the neighborhood, including both Japanese and foreign nationals
Total (N=616)	55. 0	43.3	53. 2	37.8	32.1	34. 1
Permanent Resident (N=258)	51. 2	36.0	48.1	34.5	29.1	31.8
Dependent (N=55)	70. 9	58.2	65.5	54.5	38.2	34.5
Engineer/Specialist in Technologies/Humanities/International Services (N=101)	70. 9 56. 4	47.5	56.4	36.6	33.7	42.6
Special Permanent Resident (N=12)	33.3	25.0	8.3	16.7	8.3	25.0
Management (N=28)			67.9			
Spouse or Child of Japanese National (N=22)	53.6 59.1	46.4	67.9 59.1	39.3 27.3	28.6 27.3	32.1 22.7
Intra-company Transferee (N=18)		<u>40.9</u> 50.0	59. 1 72. 2	27.3	33.3	
Designated Activities (N=13)	38.9 53.8				46.2	44.4
Student (N=22)		<u>30.8</u> 40.9	38.5 54.5	23.1	46.2	23.1 36.4
Long-Term resident (N=21)	50.0			40.9		
Highly skilled professional (N=35)	52.4	47.6	47.6	28.6	23.8	28.6
Special fields Worker (N=6)	60.0	57.1	60.0	48.6	37.1	37.1
Specified skilled worker (N=3)	66.7	50.0	50.0	66.7	33.3	16.7
Spouse or Child of Permanent Resident (N=8)	66.7	66.7	100.0	66.7	66.7	66.7
Others (N=11)	75. 0 81. 8	50.0 63.6	50.0 54.5	62.5 54.5	50.0 36.4	50.0 36.4
	01.0	00.0	04.0	04.0	00.4	1
Residency status in Japan	Information sessions regarding evacuation sites and disaster prevention measures	Observation tours of disaster prevention learning facilities for foreign nationals	Others	Nothing in particular	No answer	
Total (N=616)						
	25. 0	22.6	1.8	11.0	1.6	
Permanent Resident (N=258)	25. 0 19. 4	22.6 18.2	1.8 2.7	11.0 12.4	1.6 3.1	
Permanent Resident (N=258) Dependent (N=55)						a
	19. 4 38. 2	18.2 30.9	2. 7 0. 0	12.4 3.6	3.1 0.0	
Dependent (N=55)	19. 4 38. 2 30. 7	18.2 30.9 25.7	2. 7 0. 0 1. 0	12.4 3.6 9.9	3.1 0.0 0.0	
Dependent (N=55) Engineer/Specialst in Technologies/Humanities/International Services (N=101) Special Permanent Resident (N=12)	19. 4 38. 2 30. 7 0. 0	18.2 30.9 25.7 8.3	2.7 0.0 1.0 0.0	12. 4 3. 6 9. 9 50. 0	3.1 0.0 0.0 0.0	
Dependent (N=55) Engineer/Specialet in Technologies/Humanities/International Services (N=101) Special Permanent Resident (N=12) Management (N=28)	19.4 38.2 30.7 0.0 25.0	18.2 30.9 25.7 8.3 14.3	2.7 0.0 1.0 0.0 3.6	12. 4 3. 6 9. 9 50. 0 7. 1	3. 1 0. 0 0. 0 0. 0 0. 0	• • •
Dependent (N=55) Engineer/Specialet in Technologies/Humanities/International Services (N=101) Special Permanent Resident (N=12) Management (N=28) Spouse or Child of Japanese National (N=22)	19.4 38.2 30.7 0.0 25.0 27.3	18.2 30.9 25.7 8.3 14.3 27.3	2.7 0.0 1.0 0.0 3.6 0.0	12.4 3.6 9.9 50.0 7.1 9.1	3.1 0.0 0.0 0.0 0.0 0.0	• • •
Dependent (N=55) Engineer/Specialist in Technologies/Humanities/International Services (N=101) Special Permanent Resident (N=12) Management (N=28) Spouse or Child of Japanese National (N=22) Intra-company Transferee (N=18)	19.4 38.2 30.7 0.0 25.0 27.3 16.7	18.2 30.9 25.7 8.3 14.3 27.3 22.2	2.7 0.0 1.0 0.0 3.6 0.0 0.0	12.4 3.6 9.9 50.0 7.1 9.1 11.1	3.1 0.0 0.0 0.0 0.0 0.0 0.0	
Dependent (N=55) Engineer/Speciales in Technologies/Humanities/International Services (N=101) Special Permanent Resident (N=12) Management (N=28) Spouse or Child of Japanese National (N=22) Intra-company Transferee (N=18) Designated Activities (N=13)	19.4 38.2 30.7 0.0 25.0 27.3 16.7 15.4	18.2 30.9 25.7 8.3 14.3 27.3 22.2 7.7	2.7 0.0 1.0 0.0 3.6 0.0 0.0 15.4	12.4 3.6 9.9 50.0 7.1 9.1 11.1 7.7	3.1 0.0 0.0 0.0 0.0 0.0 0.0 7.7	
Dependent (N=55) Engineer/Specialist in Technologies/Humanities/International Services (N=101) Special Permanent Resident (N=12) Management (N=28) Spouse or Child of Japanese National (N=22) Intra-company Transferee (N=18) Designated Activities (N=13) Student (N=22)	19.4 38.2 30.7 0.0 25.0 27.3 16.7 15.4 22.7	18.2 30.9 25.7 8.3 14.3 27.3 22.2 7.7 36.4	2.7 0.0 1.0 0.0 3.6 0.0 0.0 15.4 0.0	12.4 3.6 9.9 50.0 7.1 9.1 11.1 7.7 0.0	3.1 0.0 0.0 0.0 0.0 0.0 7.7 0.0	• • • • •
Dependent (N=55) Engineer/Specialet in Technologies/Humanites/International Services (N=101) Special Permanent Resident (N=12) Management (N=28) Spouse or Child of Japanese National (N=22) Intra-company Transferee (N=18) Designated Activities (N=13) Student (N=22) Long-Term resident (N=21)	19.4 38.2 30.7 0.0 25.0 27.3 16.7 15.4 22.7 28.6	18.2 30.9 25.7 8.3 14.3 27.3 22.2 7.7 36.4 23.8	2.7 0.0 1.0 0.0 3.6 0.0 0.0 15.4 0.0 0.0	12.4 3.6 9.9 50.0 7.1 9.1 11.1 7.7 0.0 14.3	3.1 0.0 0.0 0.0 0.0 0.0 7.7 0.0 0.0	
Dependent (N=55) Ergneer/Speciales in Technologies/Humanites/International Services (N=101) Special Permanent Resident (N=12) Management (N=28) Spouse or Child of Japanese National (N=22) Intra-company Transferee (N=18) Designated Activities (N=13) Student (N=22) Long-Term resident (N=21) Highly skilled professional (N=35)	19. 4 38. 2 30. 7 0. 0 25. 0 27. 3 16. 7 15. 4 22. 7 28. 6 37. 1	18.2 30.9 25.7 8.3 14.3 27.3 22.2 7.7 36.4 23.8 28.6	2.7 0.0 1.0 0.0 3.6 0.0 0.0 15.4 0.0 0.0 0.0 0.0	12.4 3.6 9.9 50.0 7.1 9.1 11.1 7.7 0.0 14.3 8.6	3.1 0.0 0.0 0.0 0.0 0.0 0.0 7.7 0.0 0.0 0.0	
Dependent (N=55) Engineer/Specials in Technologes/Humanites/International Services (N=101) Special Permanent Resident (N=12) Management (N=28) Spouse or Child of Japanese National (N=22) Intra-company Transferee (N=18) Designated Activities (N=13) Student (N=22) Long-Term resident (N=21) Highly skilled professional (N=35) Special fields Worker (N=6)	19. 4 38. 2 30. 7 0. 0 25. 0 27. 3 16. 7 15. 4 22. 7 28. 6 37. 1 33. 3	18.2 30.9 25.7 8.3 14.3 27.3 22.2 7.7 36.4 23.8 28.6 33.3	$\begin{array}{c} 2.7\\ 0.0\\ 1.0\\ 0.0\\ 3.6\\ 0.0\\ 0.0\\ 15.4\\ 0.0\\ 0.0\\ 0.0\\ 0.0\\ 0.0\\ 0.0\\ 0.0\\ 0$	12.4 3.6 9.9 50.0 7.1 9.1 11.1 11.1 7.7 0.0 14.3 8.6 33.3	$\begin{array}{c} 3.1\\ 0.0\\ 0.0\\ 0.0\\ 0.0\\ 0.0\\ 0.0\\ 0.0\\ 0$	
Dependent (N=55) Engneer/Specialet in Technologies/Humanities/International Services (N=101) Special Permanent Resident (N=12) Management (N=28) Spouse or Child of Japanese National (N=22) Intra-company Transferee (N=18) Designated Activities (N=13) Student (N=22) Long-Term resident (N=21) Highly skilled professional (N=35) Special fields Worker (N=6) Specified skilled worker (N=3)	19. 4 38. 2 30. 7 0. 0 25. 0 27. 3 16. 7 15. 4 22. 7 28. 6 37. 1 33. 3 66. 7	18.2 30.9 25.7 8.3 14.3 27.3 22.2 7.7 36.4 23.8 28.6 33.3 66.7	$\begin{array}{c} 2.7\\ 0.0\\ 1.0\\ 0.0\\ 3.6\\ 0.0\\ 0.0\\ 15.4\\ 0.0\\ 0.0\\ 0.0\\ 0.0\\ 0.0\\ 0.0\\ 0.0\\ 0$	12.4 3.6 9.9 50.0 7.1 9.1 11.1 11.1 7.7 0.0 14.3 8.6 33.3 0.0	3.1 0.0 0.0 0.0 0.0 0.0 0.0 7.7 0.0 0.0 0.0	
Dependent (N=55) Engineer/Specials in Technologes/Humanites/International Services (N=101) Special Permanent Resident (N=12) Management (N=28) Spouse or Child of Japanese National (N=22) Intra-company Transferee (N=18) Designated Activities (N=13) Student (N=22) Long-Term resident (N=21) Highly skilled professional (N=35) Special fields Worker (N=6)	19. 4 38. 2 30. 7 0. 0 25. 0 27. 3 16. 7 15. 4 22. 7 28. 6 37. 1 33. 3	18.2 30.9 25.7 8.3 14.3 27.3 22.2 7.7 36.4 23.8 28.6 33.3	$\begin{array}{c} 2.7\\ 0.0\\ 1.0\\ 0.0\\ 3.6\\ 0.0\\ 0.0\\ 15.4\\ 0.0\\ 0.0\\ 0.0\\ 0.0\\ 0.0\\ 0.0\\ 0.0\\ 0$	12.4 3.6 9.9 50.0 7.1 9.1 11.1 11.1 7.7 0.0 14.3 8.6 33.3	$\begin{array}{c} 3.1\\ 0.0\\ 0.0\\ 0.0\\ 0.0\\ 0.0\\ 0.0\\ 0.0\\ 0$	

(%)

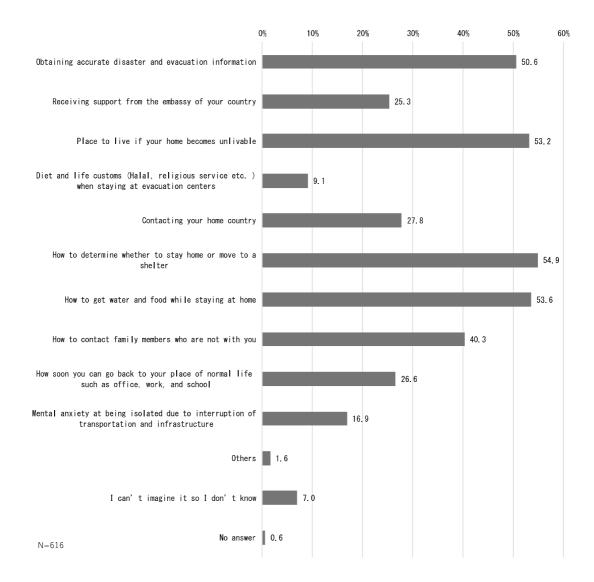
					-	(%)
Total number of years you have lived in Japan	Setting up signs for evacuation sites in multiple languages	Distribution of emergency response leaflets in multiple languages	Emergency broadcasts and directions in multiple languages	Emergency consultation services in multiple languages	Local disaster prevention drills or evacuation center experience drills in which foreign residents can participate with Japanese nationals	Establishing a system to communicate or cooperate within the neighborhood, including both Japanese and foreign nationals
Total (N=616)	55. 0	43.3	53. 2	37.8	32.1	34. 1
Less than 1 year (N=56)	58.9	60.7	73. 2	58.9	44.6	41.1
1 to 3 years (N=80)	71. 3	58.8	53.8	37.5	41.3	40.0
3 to 5 years (N=68)	52.9	50.0	72. 1	51.5	38.2	38. 2
5 to 10 years (N=112)	54.5	45.5	58.0	38.4	33.0	35.7
10 to 20 years (N=125)	54.4	32. 8	52.0	34.4	30.4	26.4
20 years or more (N=157)	46. 5	33.1	36.3	27.4	22.3	31.8

Total number of years you have lived in Japan	Information sessions regarding evacuation sites and disaster prevention measures	Observation tours of disaster prevention learning facilities for foreign nationals	Others	Nothing in particular	No answer
Total (N=616)	25.0	22.6	1.8	11.0	1.6
Less than 1 year (N=56)	35.7	28.6	0.0	1.8	1.8
1 to 3 years (N=80)	36.3	32.5	1.3	5.0	0.0
3 to 5 years (N=68)	26.5	32.4	1.5	5.9	0.0
5 to 10 years (N=112)	24. 1	20. 5	0.0	11.6	0.0
10 to 20 years (N=125)	20.8	19.2	4.0	12.0	0.0
20 years or more (N=157)	19. 7	15.9	1.3	17. 8	4.5

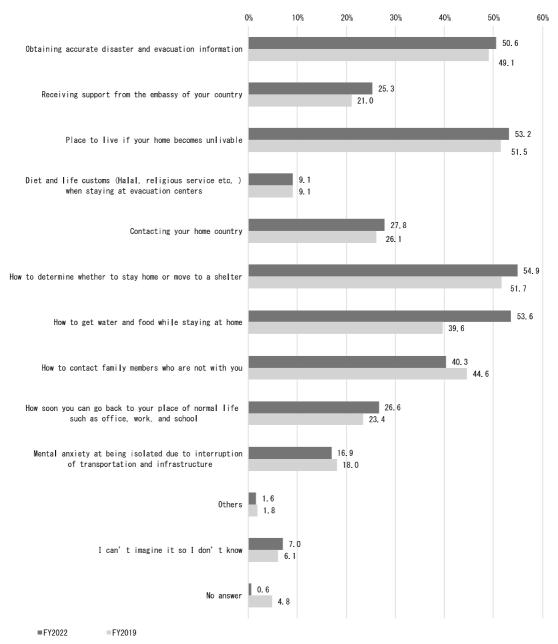
Q22 What kind of concerns do you have for emergencies such as earthquakes? (Circle all applicable answers)

Most respondents at 54.9% chose "How to determine whether to stay home or move to a shelter," followed by "How to get water and food while staying at home" at 53.6%, and "Place to live if your home becomes unlivable" at 53.2%.

Compared to the previous survey, "How to get water and food while staying at home" increased by 14 points from 39.6% to 53.6% (this survey), "Receiving support from the embassy of your country" increased by 4.3 points from 21.0% to 25.3% (this survey), and "How to contact family members who are not with you" decreased by 4.3 points from 44.6% to 40.3% (this survey).



Comparison with the previous survey



⁽N=616) (N=495)

Concerns about natural disasters x Nationality or region

							(%)
Nationality	Obtaining accurate disaster and evacuation information	Receiving support from the embassy of your country	Place to live if your home becomes unlivable	Diet and life customs (Halal, religious service etc.) when staying at evacuation centers	Contacting your home country	How to determine whether to stay home or move to a shelter	How to get water and food while staying at home
Total (N=616)	50.6	25.3	53.2	9.1	27. 8	54. 9	53.6
North America (N=104)	62.5	32.7	51.9	4.8	18. 3	51.9	59.6
Republic of Korea/North Korea (N=76)	51.3	27.6	56.6	7.9	21.1	57.9	55.3
China/Taiwan (N=199)	39.2	26.6	49.7	12.1	34. 2	52.8	47.7
Europe (N=105)	52.4	19.0	50.5	7.6	29.5	63.8	62.9
Other Asian Oceanic Region (N=109)	57.8	19.3	62.4	11.0	27.5	50.5	46.8
Others (N=28)	57. 1	25.0	53.6	3.6	28.6	64.3	60. 7
Nationality	How to contact family members who are not with you	How soon you can go back to your place of normal life such as office, work, and school	Mental anxiety at being isolated due to interruption of transportati on and infrastructur e	Others	l can't imagine it so I don't know	No answer	
Total (N=616)	40.3	26.6	16.9	1.6	7.0	0.6	
North America (N=104)	42.3	28.8	5.8	0.0	9.6	0.0	
Republic of Korea/North Korea (N=76)	38. 2	26.3	14.5	1.3	0.0	2.6	
China/Taiwan (N=199)	33.7	20.1	22.6	2.0	8.0	0.5	
Europe (N=105)	41.9	32.4	14.3	1.0	8.6	0.0	
Other Asian Oceanic Region (N=109)	43.1	31.2	16.5	2.8	6.4	0.0	
Others (N=28)	71.4	35.7	35.7	3.6	7.1	0.0	ļ

Concerns about natural disasters x Residency status

							(%)
Residency status in Japan	Obtaining accurate disaster and evacuation information	Receiving support from the embassy of your country	Place to live if your home becomes unlivable	Diet and life customs (Halal, religious service etc.) when staying at evacuation centers	Contacting your home country	How to determine whether to stay home or move to a shelter	How to get water and food while staying at home
Total (N=616)	50.6	25.3	53.2	9.1	27.8	54.9	53.6
Permanent Resident (N=258)	48.4	24.4	49.2	8.9	24.4	50.8	51.6
Dependent (N=55)	58.2	23.6	49.1	7.3	32. 7	65.5	50.9
Engineer/Specialist in Technologies/Humanities/International Services (N=101)	51.5	28.7	61.4	10.9	24.8	59.4	55.4
Special Permanent Resident (N=12)	50.0	0.0	25.0	8.3	0.0	75.0	66.7
Management (N=28)	57. 1	17.9	53.6	3.6	39.3	53.6	46.4
Spouse or Child of Japanese National (N=22)	54.5	27.3	63.6	0.0	18.2	40.9	50.0
Intra-company Transferee (N=18)	38.9	16.7	50.0	5.6	55.6	55.6	55.6
Designated Activities (N=13)	53.8	30.8	69.2	15.4	46.2	30.8	38.5
Student (N=22)	45.5	36.4	63.6	13.6	36.4	63.6	50.0
Long-Term resident (N=21)	57. 1	14.3	57. 1	14.3	23.8	52.4	61.9
Highlyskilled professional (N=35)	48.6	42.9	54.3	11.4	37. 1	65.7	65. 7
Special fields Worker (N=6)	33. 3	16.7	33. 3	16.7	16.7	16.7	33. 3
Specified skilled worker (N=3)	66.7	33.3	66. 7	33.3	66. 7	66.7	100. 0
Spouse or Child of Permanent Resident (N=8)	50.0	12.5	50.0	0.0	0.0	50.0	62.5
Others (N=11)	63.6	36.4	72. 7	9.1	45.5	72.7	72. 7

Residency status in Japan	How to contact family members who are not with you	How soon you can go back to your place of normal life such as office, work, and school	Mental anxiety at being isolated due to interruption of transportati on and infrastructur e	Others	l can't imagine it so I don't know	No answer
Total (N=616)	40.3	26.6	16.9	1.6	7.0	0.6
Permanent Resident (N=258)	41.5	23.3	15.9	1.9	7.4	1.2
Dependent (N=55)	65.5	23.6	14.5	1.8	3.6	0.0
Engineer/Specialist in Technologies/Humanities/International Services (N=101)	24.8	30.7	19.8	0.0	5.0	0.0
Special Permanent Resident (N=12)	41.7	8.3	16.7	0.0	8.3	0.0
Management (N=28)	42.9	25.0	14.3	0.0	7.1	0.0
Spouse or Child of Japanese National (N=22)	36.4	22.7	13.6	0.0	9.1	0.0
Intra-company Transferee (N=18)	38.9	55.6	22. 2	0.0	5.6	0.0
Designated Activities (N=13)	46.2	23.1	38.5	15.4	7.7	0.0
Student (N=22)	18. 2	18.2	22. 7	0.0	9.1	0.0
Long-Term resident (N=21)	52.4	38.1	4.8	0.0	9.5	0.0
Highlyskilled professional (N=35)	31.4	28.6	11.4	2.9	2. 9	0.0
Special fields Worker (N=6)	33. 3	33.3	0.0	16.7	33. 3	0.0
Specified skilled worker (N=3)	33. 3	66.7	33. 3	0.0	0.0	0.0
Spouse or Child of Permanent Resident (N=8)	87. 5	37.5	25.0	0.0	0.0	0.0
Others (N=11)	45.5	36.4	27.3	0.0	18. 2	0.0

Concerns about natural disasters x Years of living in Japan

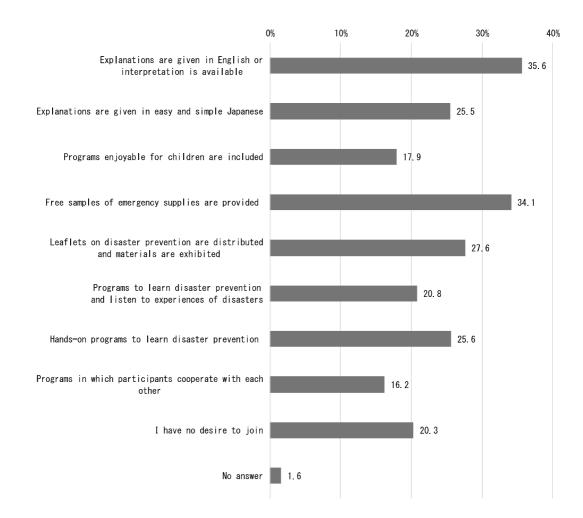
							(%)
Total number of years you have lived in Japan	Obtaining accurate disaster and evacuation information	Receiving support from the embassy of your country	Place to live if your home becomes unlivable	Diet and life customs (Halal, religious service etc.) w hen staying at evacuation centers	Contacting your home country	How to determine whether to stay home or move to a shelter	How to get water and food while staying at home
Total (N=616)	50.6	25.3	53. 2	9.1	27.8	54.9	53.6
Less than 1 year (N=56)	60. 7	39.3	66. 1	10.7	28.6	60. 7	66.1
1 to 3 years (N=80)	60. 0	25. 0	52. 5	8.8	33.8	60.0	55.0
3 to 5 years (N=68)	48. 5	23. 5	58. 8	5.9	32.4	61.8	54.4
5 to 10 years (N=112)	42.0	25.0	56. 3	9.8	36.6	59.8	52.7
10 to 20 years (N=125)	50.4	28. 8	49.6	9.6	24.0	49.6	53.6
20 years or more (N=157)	49.0	19 <u>.</u> 7	49.7	9.6	21.0	51.6	49.0
Total number of years you have lived in Japan	How to contact family members who are not with you	How soon you can go back to your place of normal life such as office, work, and school	Mental anxiety at being isolated due to interruption of transportation and infrastructure	Others	l can't imagine it so I don't know	No answer	
Total (N=616)	40.3	26.6	16.9	1.6	7.0	0.6	
Less than 1 year (N=56)	46.4	30. 4	21.4	0.0	3.6	0.0	
1 to 3 years (N=80)	32.5	30.0	20.0	0.0	11.3	0.0	
3 to 5 years (N=68)	48.5	33. 8	26. 5	0.0	4.4	0.0	
5 to 10 years (N=112)	36.6	26.8	14.3	2.7	5.4	0.0	
10 to 20 years (N=125)	37.6	24.0	11.2	4.0	6.4	0.0	
20 years or more (N=157)	43.9	22. 9	15.3	0.6	8.3	1.9	

Q23 What kind of local disaster prevention drills would you like to join?

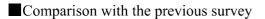
(Circle all applicable answers)

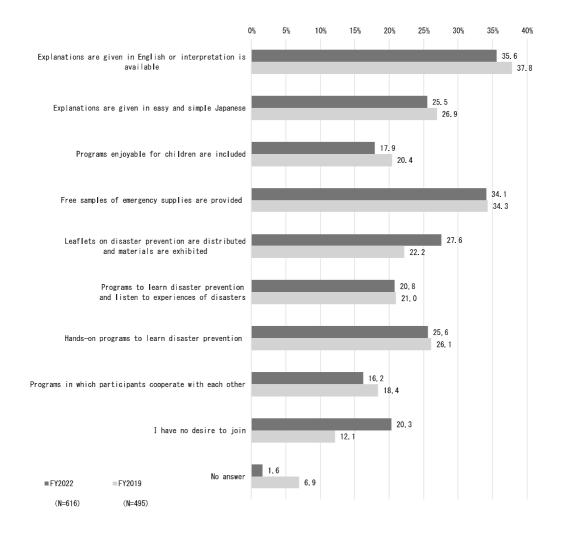
At 35.6%, the most common response was, "Explanations are given in English or interpretation is available," followed by 34.1%, who said, "Free samples of emergency supplies are provided." 27.6% answered that they will be distributed or exhibited.

Compared to the previous survey, "Leaflets on disaster prevention are distributed and materials are exhibited" increased by 5.4 points from 22.2% to 27.6% (this survey), and "Programs enjoyable for children are included" increased 2.5 points from 20.4% to 17.9% (this survey), and "Explanations are given in English or interpretation is available" decreased by 2.2 points from 37.8% to 35.6% (this survey).



N=616





Local disaster drills you like to participate in x Nationality or region

										(%)
Nationality	Explanation s are given in English or interpretatio n is available	in easyand simple	enjoyable	Free samples of emergency supplies are provided	Leaflets on disaster prevention are distributed and materials are exhibited	1	learn disaster	Programs in which participants cooperate with each other	I have no desire to join	No answer
Total (N=616)	35.6	25.5	17.9	34. 1	27.6	20.8	25.6	16.2	20.3	1.6
North America (N=104)	33. 7	31. 7	18.3	27. 9	26.9	12.5	59.6	30. 8	28.8	9.6
Republic of Korea/North Korea (N=76)	7.9	22.4	7.9	14.5	31.6	31.6	48.7	14.5	30.3	10.5
China/Taiwan (N=199)	7.5	29.6	13.6	22.6	29.6	42.2	47.7	23.6	24.1	10.6
Europe (N=105)	26.7	31.4	11.4	26.7	19.0	13.3	50.5	20.0	30.5	11.4
Other Asian Oceanic Region (N=109)	14.7	27.5	17.4	24.8	18.3	22.0	44.0	23. 9	24.8	12.8
Others (N=28)	7.1	32, 1	17.9	25.0	28.6	35.7	46.4	21.4	28.6	14.3

										(%)
Residencystatus in Japan		in easyand simple	enjoyable	Free samples of emergency supplies are provided	Leaflets on disaster prevention are distributed and materials are exhibited	Programs to learn disaster prevention and listen to experiences of disasters	Hands-on programs to learn disaster prevention	Programs in which participants cooperate with each other	I have no desire to join	No answer
Total (N=616)	35.6	25.5	17.9	34. 1	27.6	20.8	25.6	16.2	20.3	1.6
Permanent Resident (N=258)	19.0	25.6	15.5	36.4	23.3	16.3	25.6	16.3	23.6	2.3
Dependent (N=55)	69.1	27.3	38.2	29.1	40.0	27.3	29.1	18.2	12.7	0.0
Engineer/Specialist in Technologies/Humanities/International Services (N=101)	41.6	26.7	13.9	33.7	28.7	17.8	28.7	18.8	21.8	0.0
Special Permanent Resident (N=12)	0.0	8.3	0.0	16.7	16.7	16.7	16.7	0.0	41.7	8.3
Management (N=28)	32.1	17.9	10.7	39.3	28.6	28.6	17.9	10.7	21.4	3.6
Spouse or Child of Japanese National (N=22)	36.4	22. 7	13.6	36.4	22.7	13.6	31.8	22. 7	27.3	0.0
Intra-company Transferee (N=18)	61.1	16.7	22.2	27.8	27.8	33.3	27.8	22. 2	0.0	0.0
Designated Activities (N=13)	76.9	15.4	23.1	38.5	15.4	30.8	15.4	23. 1	7.7	0.0
Student (N=22)	13.6	40. 9	0.0	36.4	27.3	31.8	36.4	22. 7	18.2	0.0
Long-Term resident (N=21)	57.1	23.8	19.0	38. 1	42.9	28.6	14.3	9.5	28.6	0.0
Highlyskilled professional (N=35)	51.4	25. 7	25.7	31.4	34.3	28.6	22.9	11.4	14.3	2.9
Special fields Worker (N=6)	50.0	33. 3	33.3	16.7	50.0	16.7	16.7	16.7	0.0	0.0
Specified skilled worker (N=3)	0.0	66. 7	0.0	33. 3	33.3	66. 7	33.3	0.0	0.0	0.0
Spouse or Child of Permanent Resident (N=8)	75.0	37.5	50.0	25.0	25.0	12.5	25.0	12.5	0.0	0.0
Others (N=11)	81.8	18.2	27.3	36.4	36.4	18.2	27.3	9.1	9.1	0.0

Local disaster drills you like to participate in x Residency status

Local disaster drills you like to participate in x Years of living in Japan

										(%)
Total number of years you have lived in Japan	Explanation s are given in English or interpretatio n is available	in easy and	Programs enjoyable for children are included	Free samples of emergency supplies are provided			programs to learn disaster	Programs in which participants cooperate with each other	I have no desire to join	No answer
Total (N=616)	16.6	29. 2	14.1	23.9	25.6	27. 1	49.5	22. 7	26.8	11.0
Less than 1 year (N=56)	67.9	19.6	17.9	30.4	33.9	35.7	25.0	12.5	12.5	0.0
1 to 3 years (N=80)	62.5	21.3	16.3	40. 0	38.8	22. 5	30.0	18. 8	15.0	0. 0
3 to 5 years (N=68)	44.1	35.3	20.6	36.8	30.9	23.5	26.5	22. 1	4.4	0.0
5 to 10 years (N=112)	35.7	34.8	24.1	37.5	31.3	25.0	33.0	17.9	26.8	0.0
10 to 20 years (N=125)	30.4	27.2	25.6	25.6	16.8	12.8	20.0	8.8	24.8	1.6
20 years or more (N=157)	12.7	16.6	8.3	35. 0	24.8	15.9	24.8	19.1	23.6	4.5

Local disaster drills you like to participate in x Area of residence

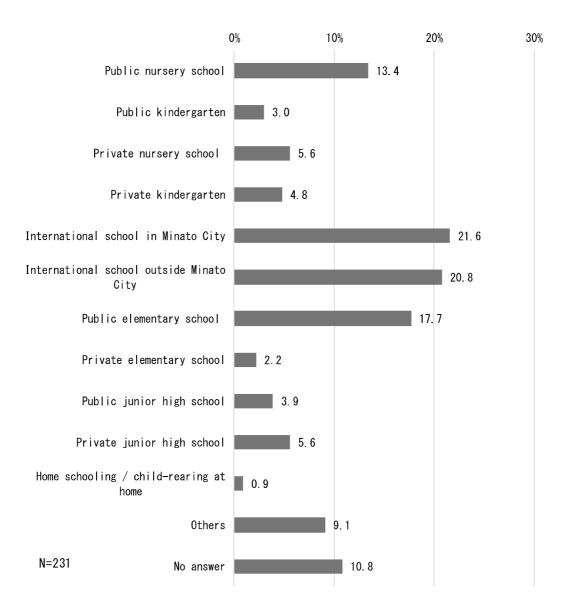
										(%)
The area you live in	Explanation s are given in English or interpretatio n is available	Explanation s are given in easy and simple Japanese	Programs enjoyable for children are included	Free samples of emergency supplies are provided	Leaflets on disaster prevention are distributed and materials are exhibited	disaster	programs to learn disaster	Programs in which participants cooperate with each other	I have no desire to join	No answer
Total (N=616)	35.6	25.5	17.9	34.1	27.6	20.8	25.6	16.2	20.3	1.6
Shiba area (N=138)	26.1	25.4	12.3	34. 8	26.8	18.8	26.8	16.7	17.4	1.4
Azabu area (N=203)	46.8	25.1	22.2	36.9	31.0	20.7	24.6	16.7	21.7	1.0
Akasaka area (N=83)	41.0	25.3	14.5	32.5	27.7	24.1	21.7	20.5	20.5	0.0
Takanawa area (N=89)	30.3	28.1	21.3	29.2	24. 7	20. 2	28. 1	12.4	16.9	3.4
Shibaura Konan area (N=100)	27.0	25.0	16.0	34.0	25.0	22.0	28.0	15.0	24.0	2.0

5. Education This section is for respondents who live with their children only.

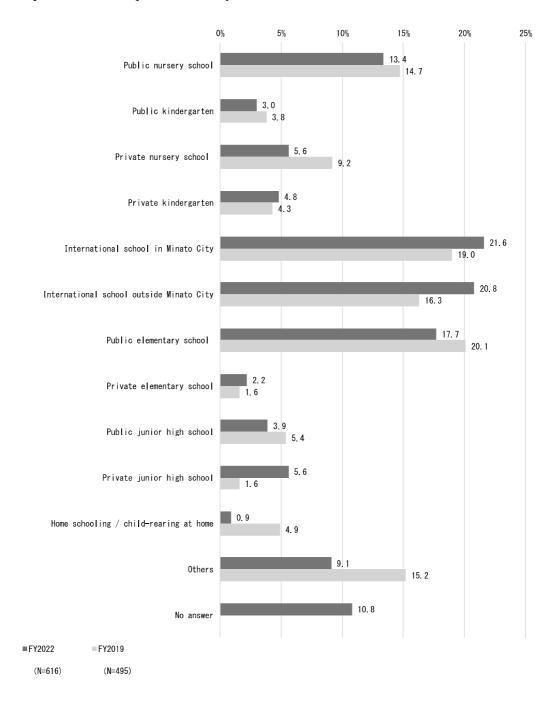
Q24 What educational facilities do your children go to? (Circle once for each child)
--

"International school in Minato City" accounted for the highest percentage at 21.6%, followed by "International school outside Minato City" at 20.8%, "Public elementary schools" at 17.7%, and "Public nursery schools" at 13.4%.

Compared to the previous survey, "International school outside Minato City" increased by 4.5 points from 16.3% to 20.8% (this survey), "Private junior high schools" increased by 4 points from 1.6% to 5.6% (this survey), "Homeschooling / child-rearing at home" decreased 4 points from 4.9% to 0.9% (this survey).



Comparison with the previous survey



Type of educational faci	lity your o	children a	attend x N	lationality	y or regio	n

(%)

Nationality	Public nursery school	Public kindergarte n	Private nursery school	Private kindergarte n	Internationa I school in Minato City	Internationa I school outside Minato City	Public elementary school
Total (N=231)	13.4	3.0	5.6	4.8	21.6	20.8	17. 7
North America (N=52)	9.6	1.9	3.8	3.8	28. 8	25.0	17.3
Republic of Korea/North Korea (N=18)	16.7	11.1	0.0	5.6	11.1	22. 2	22. 2
China/Taiwan (N=62)	19.4	3.2	11.3	4.8	12.9	19.4	24. 2
Europe (N=44)	11.4	2.3	4.5	6.8	20.5	22.7	13.6
Other Asian Oceanic Region (N=41)	12.2	2.4	2.4	0.0	22. 0	17.1	7.3
Others (N=16)	6.3	0.0	6.3	12.5	43.8	25.0	25. 0
Nationality	Private elementary school	Public junior high school	Private junior high school	Home schooling / child- rearing at home	Others	No answer	
Total (N=231)	2.2	3.9	5.6	0.9	9.1	10.8	
North America (N=52)	1.9	3.8	5.8	0.0	7.7	9.6	
Republic of Korea/North Korea (N=18)	11.1	0.0	5.6	0.0	11.1	0.0	
China/Taiwan (N=62)	0.0	4.8	4.8	1.6	9.7	1.6	
Europe (N=44)	4.5	2.3	11.4	2.3	11.4	15.9	
Other Asian Oceanic Region (N=41)	0.0	7.3	0.0	0.0	7.3	26.8	
Others (N=16)	0.0	0.0	6.3	0.0	6.3	6.3	1

Type of educational facility your children attend x Residency status
--

							(%)
Residency status in Japan	Public nursery school	Public kindergarte n	Private nursery school	Private kindergarte n	Internationa I school in Minato City	Internationa I school outside Minato City	Public elementary school
Total (N=231)	13.4	3.0	5.6	4.8	21.6	20.8	17.7
Permanent Resident (N=91)	19.8	3.3	4.4	3.3	12.1	19.8	25.3
Dependent (N=40)	5.0	7.5	5.0	7.5	40.0	22.5	7.5
Engineer/Specialist in Technologies/Humanities/International Services (N=23)	21.7	0.0	17.4	0.0	17.4	13.0	8.7
Special Permanent Resident (N=2)	50.0	0.0	0.0	0.0	0.0	0.0	50. 0
Management (N=13)	23.1	0.0	7.7	0.0	23.1	38.5	23.1
Spouse or Child of Japanese National (N=9)	0.0	0.0	0.0	11.1	0.0	22.2	22. 2
Intra-company Transferee (N=7)	0.0	14.3	0.0	0.0	42.9	0.0	14.3
Designated Activities (N=7)	0.0	0.0	14. 3	0.0	14. 3	0.0	0.0
Student (N=0)	0.0	0.0	0.0	0.0	0.0	0.0	0.0
Long-Term resident (N=9)	0.0	0.0	0.0	0.0	0.0	22.2	22. 2
Highlyskilled professional (N=16)	0.0	0.0	0.0	18.8	50.0	25.0	6.3
Special fields Worker (N=2)	0.0	0.0	0.0	50.0	50.0	0.0	50.0
Specified skilled worker (N=1)	0.0	0.0	0.0	0.0	0.0	0.0	0.0
Spouse or Child of Permanent Resident (N=5)	20.0	0.0	0.0	0.0	40.0	60.0	20.0
Others (N=6)	16.7	0.0	16.7	0.0	16.7	33.3	16.7
Residency status in Japan	Private elementary school	Public junior high school	Private junior high school	Home schooling / child- rearing at home	Others	No answer	
Total (N=231)	2.2	3.9	5.6	0.9	9.1	10.8	
Permanent Resident (N=91)	2.2	7.7	4.4	1.1	6.6	6.6	
Dependent (N=40)	2.5	0.0	7.5	2.5	7.5	5.0	1
Engineer/Specialist in Technologies/Humanities/International Services (N=23)	0.0	0.0	0.0	0.0	17.4	21.7	1
Special Permanent Resident (N=2)							
	0.0	0.0	0.0	0.0	50.0	0.0	1
Management (N=13)	0.0	0.0	0.0	0.0	50.0 0.0		
						0.0	
Management (N=13)	0.0	0.0	15.4	0.0	0.0	0.0	
Management (N=13) Spouse or Child of Japanese National (N=9)	0.0 11.1	0.0	15. 4 22. 2	0.0 0.0	0.0	0.0 0.0 33.3	-
Management (N=13) Spouse or Child of Japanese National (N=9) Intra-company Transferee (N=7) Designated Activities (N=7)	0.0 11.1 0.0	0.0 0.0 0.0	15. 4 22. 2 14. 3	0.0 0.0 0.0 0.0	0.0 11.1 0.0	0.0 0.0 33.3 14.3	
Management (N=13) Spouse or Child of Japanese National (N=9) Intra-company Transferee (N=7) Designated Activities (N=7) Student (N=0)	0.0 11.1 0.0 0.0	0.0 0.0 0.0 0.0	15.4 22.2 14.3 0.0	0.0 0.0 0.0	0.0 11.1 0.0 14.3	0.0 0.0 33.3 14.3 57.1	
Management (N=13) Spouse or Child of Japanese National (N=9) Intra-company Transferee (N=7) Designated Activities (N=7) Student (N=0) Long-Term resident (N=9)	0.0 11.1 0.0 0.0 0.0 11.1	0.0 0.0 0.0 0.0 0.0 22.2	15. 4 22. 2 14. 3 0. 0 0. 0 11. 1	0.0 0.0 0.0 0.0 0.0 0.0	0.0 11.1 0.0 14.3 0.0 11.1	0.0 0.0 33.3 14.3 57.1 0.0 33.3	
Management (N=13) Spouse or Child of Japanese National (N=9) Intra-company Transferee (N=7) Designated Activities (N=7) Student (N=0) Long-Term resident (N=9) Highly skilled professional (N=16)	0.0 11.1 0.0 0.0 0.0 11.1 0.0	0.0 0.0 0.0 0.0 0.0 22.2 0.0	15. 4 22. 2 14. 3 0. 0 0. 0 11. 1 0. 0	0.0 0.0 0.0 0.0 0.0 0.0 0.0	0.0 11.1 0.0 14.3 0.0 11.1 12.5	0.0 0.0 33.3 14.3 57.1 0.0 33.3 0.0	- - - - -
Management (N=13) Spouse or Child of Japanese National (N=9) Intra-company Transferee (N=7) Designated Activities (N=7) Student (N=0) Long-Term resident (N=9) Highly skilled professional (N=16) Special fields Worker (N=2)	0.0 11.1 0.0 0.0 0.0 11.1 0.0 0.0	0.0 0.0 0.0 0.0 0.0 22.2 0.0 0.0	15. 4 22. 2 14. 3 0. 0 0. 0 11. 1 0. 0 0. 0	0.0 0.0 0.0 0.0 0.0 0.0 0.0 0.0 0.0	0.0 11.1 0.0 14.3 0.0 11.1 12.5 0.0	0.0 0.0 33.3 14.3 57.1 0.0 33.3 0.0 0.0	
Management (N=13) Spouse or Child of Japanese National (N=9) Intra-company Transferee (N=7) Designated Activities (N=7) Student (N=0) Long-Term resident (N=9) Highly skilled professional (N=16)	0.0 11.1 0.0 0.0 0.0 11.1 0.0	0.0 0.0 0.0 0.0 0.0 22.2 0.0	15. 4 22. 2 14. 3 0. 0 0. 0 11. 1 0. 0	0.0 0.0 0.0 0.0 0.0 0.0 0.0	0.0 11.1 0.0 14.3 0.0 11.1 12.5	0.0 0.0 33.3 14.3 57.1 0.0 33.3 0.0	

Type of educational facility your children attend x Year	s of living in Japan
--	----------------------

	• •				U	•	
							(%)
Total number of years you have lived in Japan	Public nursery school	Public kindergarte n	Private nursery school	Private kindergarte n	Internationa I school in Minato City	Internationa I school outside Minato City	Public elementary school
Total (N=231)	13.4	3.0	5.6	4.8	21.6	20.8	17.7
Less than 1 year (N=22)	9.1	0.0	0.0	4.5	50.0	22.7	0.0
1 to 3 years (N=28)	0.0	0.0	14.3	10. 7	35.7	32.1	3.6
3 to 5 years (N=26)	3.8	0.0	7.7	0.0	30.8	19.2	15.4
5 to 10 years (N=43)	14.0	7.0	7.0	4.7	23.3	23.3	20.9
10 to 20 years (N=67)	22.4	3.0	4.5	3.0	9.0	14.9	28.4
20 years or more (N=42)	16.7	4.8	2. 4	4. 8	11.9	21.4	16.7
Total number of years you have lived in Japan	Private elementary school	Public junior high school	Private junior high school	Home schooling / child- rearing at home	Others	No answer	
Total (N=231)	2. 2	3.9	5.6	0.9	9.1	10.8	
Less than 1 year (N=22)	0.0	0.0	4. 5	0.0	13.6	4.5	
1 to 3 years (N=28)	0.0	0.0	0.0	0.0	14.3	10.7	
3 to 5 years (N=26)	3.8	3.8	3.8	3. 8	3.8	15.4	
5 to 10 years (N=43)	2.3	2.3	7.0	2.3	2.3	4.7	
10 to 20 years (N=67)	0.0	4.5	7.5	0.0	9.0	16.4	
20 years or more (N=42)	7.1	9.5	7.1	0.0	11.9	9.5	

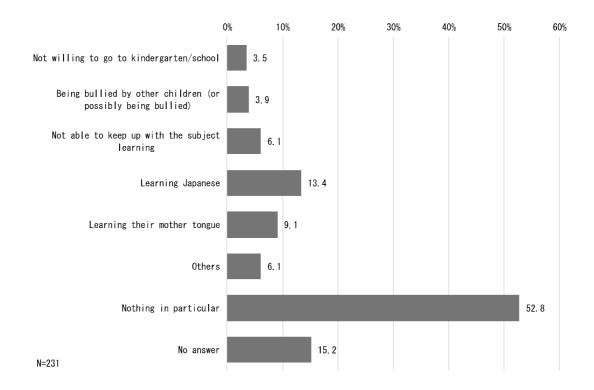
Type of educational facility your children attend x Area of residence

							(%)
The area you live in	Public nursery school	Public kindergarte n	Private nursery school	Private kindergarte n	Internationa I school in Minato City	Internationa I school outside Minato City	Public elementary school
Total (N=231)	13.4	3.0	5.6	4.8	21.6	20. 8	17.7
Shiba area (N=39)	25. 6	2.6	5.1	2.6	7.7	10.3	20.5
Azabu area (N=103)	7.8	1.9	6.8	3.9	30. 1	29. 1	13.6
Akasaka area (N=28)	14.3	7. 1	0.0	3.6	17. 9	14. 3	17.9
Takanawa area (N=30)	23. 3	3.3	6.7	13.3	23. 3	13.3	20.0
Shibaura Konan area (N=30)	3. 3	3. 3	6. 7	3. 3	13. 3	16. 7	26.7
The area you live in	Private elementary school	Public junior high school	Private junior high school	Home schooling / child- rearing at home	Others	No answer	
Total (N=231)	2.2	3.9	5.6	0.9	9.1	10.8	
Shiba area (N=39)	7.7	2.6	7.7	0.0	15.4	12.8	
Azabu area (N=103)	1.0	2.9	6.8	1.0	6.8	8.7	
Akasaka area (N=28)	0.0	3.6	0.0	0.0	10.7	21.4	
Takanawa area (N=30)	3.3	6. 7	3. 3	0.0	3. 3	6. 7	
Shibaura Konan area (N=30)	0.0	6.7	6.7	3.3	13.3	10.0	

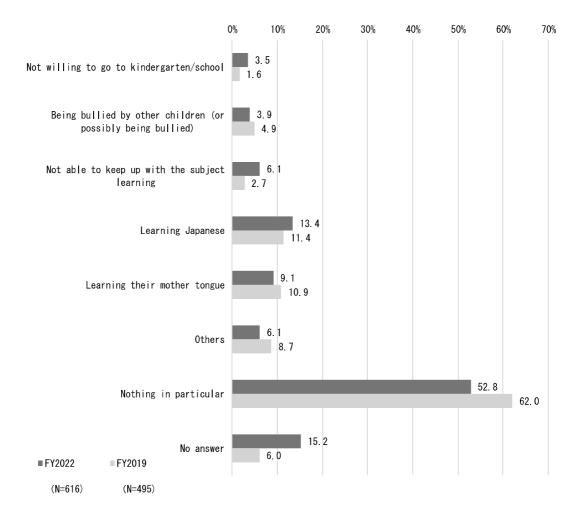
Q25 Are your children having any difficulties or problems at their nursery school, kindergarten, elementary or junior high school? (Circle all applicable answers)

Excluding "Nothing in particular," the most common response was "Learning Japanese" at 13.4%, followed by "Learning their mother tongue" at 9.1% and "Not able to keep yo with the subject learning" at 6.1%.

Compared to theprevious survey, "Not able to keep up with the subject learning" increased by 3.4 points from 2.7% to 6.1% (this survey), "Learning Japanese" increased by 2 points from 11.4% to 13.4% (this survey), and "Learning their mother tongue" decreased by 1.8 points from 10.9% to 9.1% (this survey).



Comparison with the previous survey



Difficulty or problem at educational facility x Nationality or region

								(%)
Nationality	Not willing to go to kindergarte n/school	other children (or	Not able to keep up with the subject learning	Learning Japanese	Learning their mother tongue	Others	Nothing in particular	No answer
Total (N=616)	3.5	3. 9	6.1	13.4	9.1	6.1	52.8	15.2
North America (N=104)	0.0	1.9	9.6	7.7	7.7	3.8	63.5	13.5
Republic of Korea/North Korea(N=76)	0.0	5.6	0.0	5.6	11.1	0.0	77.8	5.6
China/Taiwan(N=199)	8.1	6.5	6.5	19.4	12.9	6.5	46.8	3.2
Europe(N=105)	4.5	2.3	0.0	6.8	6.8	2.3	54. 5	27.3
Other Asian Oceanic RegionN=109)	0.0	2.4	7.3	19.5	7.3	12.2	34.1	29.3
Others (N=28)	6.3	6.3	12.5	18.8	6.3	12.5	62.5	6.3

Difficulty or problem at educational facility x Residency status

			-		-			(%)
Residency status in Japan	Not willing to go to kindergart en/school	children (or	Not able to keep up with the subject learning	Learning Japanese	Learning their mother tongue	Others	Nothing in particular	No answer
Total (N=231)	3.5	3. 9	6.1	13.4	9.1	6. 1	52.8	15.2
Permanent Resident (N=91)	1.1	3.3	5.5	9.9	12.1	6.6	56.0	12.1
Dependent (N=40)	5.0	5.0	2.5	22.5	2.5	2.5	57.5	10.0
Engineer/Specialist in Technologies/Humanities/International Services (N=23)	0.0	4.3	4.3	4.3	0.0	4.3	60.9	21.7
Special Permanent Resident (N=2)	0.0	0.0	0.0	0.0	0.0	0.0	50.0	50.0
Management (N=13)	15.4	7.7	15.4	0.0	23.1	7.7	46.2	0.0
Spouse or Child of Japanese National (N=9)	0.0	0.0	0.0	0.0	11.1	0.0	44.4	44.4
Intra-company Transferee (N=7)	14.3	0.0	28.6	71.4	14.3	0.0	14.3	14.3
Designated Activities (N=7)	14. 3	0.0	0.0	0.0	0.0	14. 3	14.3	57.1
Student (N=0)	0.0	0.0	0.0	0.0	0.0	0.0	0.0	0.0
Long-Term resident (N=9)	0.0	0.0	11.1	11.1	11.1	0.0	33.3	33.3
Highlyskilled professional (N=16)	0.0	6.3	0.0	25.0	12.5	12.5	62.5	0.0
Special fields Worker (N=2)	50.0	0.0	50.0	50.0	50.0	50.0	50.0	0.0
Specified skilled worker (N=1)	0.0	0.0	0.0	0.0	0.0	0.0	100.0	0.0
Spouse or Child of Permanent Resident (N=5)	0.0	20.0	0.0	0.0	0.0	0.0	80.0	0.0
Others (N=6)	0.0	0.0	16.7	16.7	0.0	16. 7	33.3	33.3

Difficulty or problem at educational facility x Years of living in Japan

			-		_	_		(%)
Total number of years you have lived in Japan	Not willing to go to kindergarte n/school	Being bullied by other children (or possibly being bullied)	Not able to keep up with the subject learning	Learning Japanese	Learning their mother tongue	Others	Nothing in particular	No answer
Total (N=231)	3.5	3.9	6.1	13.4	9.1	6.1	52. 8	15. 2
Less than 1 year (N=22)	0.0	4.5	4.5	18.2	13.6	9.1	54. 5	13.6
1 to 3 years (N=28)	10.7	0.0	7.1	14.3	10.7	10.7	53.6	14. 3
3 to 5 years (N=26)	0.0	3.8	7.7	30.8	7.7	3.8	42.3	15.4
5 to 10 years (N=43)	7.0	7.0	7.0	9.3	4.7	4. 7	58. 1	9. 3
10 to 20 years (N=67)	3. 0	3.0	6.0	13.4	10.4	3.0	50. 7	17. 9
20 years or more (N=42)	0.0	4.8	4.8	4.8	9.5	7.1	54. 8	19.0

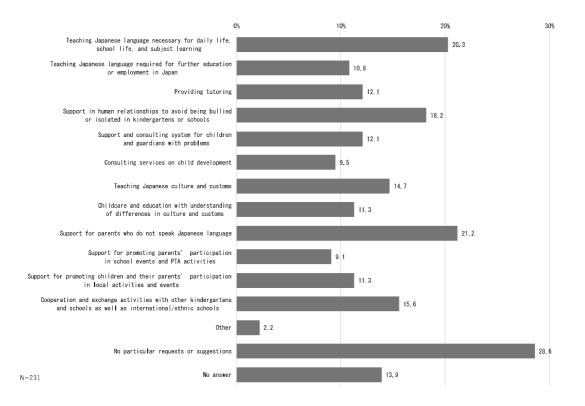
Difficulty or problem at educational facility x Area of residence

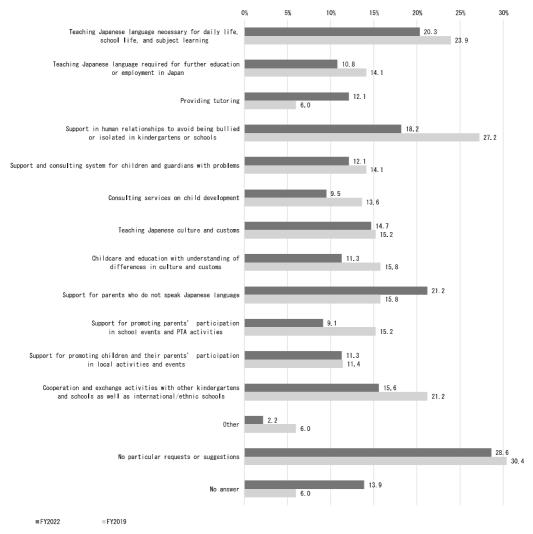
								(%)
The area you live in	Not willing to go to kindergarte n/school	Being bullied by other children (or possibly being bullied)	Not able to keep up with the subject learning	Learning Japanese	Learning their mother tongue	Others	Nothing in particular	No answer
Total (N=231)	3.5	3.9	6.1	13.4	9.1	6.1	52. 8	15. 2
Shiba area (N=39)	2.6	10. 3	7.7	12.8	17.9	7.7	28. 2	20. 5
Azabu area (N=103)	3.9	1.0	6.8	12.6	7.8	5.8	57.3	11.7
Akasaka area (N=28)	0.0	0.0	0.0	3.6	0.0	0.0	67.9	28.6
Takanawa area (N=30)	6.7	3.3	3.3	26.7	10.0	6.7	56. 7	10.0
Shibaura Konan area (N=30)	3.3	10.0	10.0	10.0	6.7	10.0	53.3	13.3

Q26 What kind of requests or suggestions do you have for nursery schools, kindergartens, elementary schools or junior high schools that your children go to? (Circle all applicable answers)

Excluding "No particular requests or suggestions," the most common response, at 21.2%, was "Support for parents who do not speak Japanese language (translation of documents and letters from kindergarten or schools, and interpretation services at interviews or school events)," followed by "Teaching the Japanese language required for further education or employment in Japan" at 20.3% and "Support in human relationships to avoid being bullied or isolated in kindergartens or schools" at 18.2%.

Compared to the previous survey, "Providing tutoring" increased by 6.1 points from 6.0% to 12.1% (this survey), "Support for parents who do not speak Japanese language (translation of documents and letters from kindergarten or schools, and interpretation services at interviews or school events" increased 5.4 points from 15.8% to 21.2% (this survey). "Support in human relationships to avoid being bullied or isolated in kindergartens or schools" decreased by 9 points from 27.2% to 18.2% (this survey).





35%

Comparison with the previous survey

(N=616) (N=495)

Request or suggestion for educational facility x Nationality or region

								(%)
Nationality	Teaching Japanese language necessary for daily life, school life, and subject learning	Teaching Japanese language required for further education or employmen t in Japan	Providing tutoring	Support in human relationship s to avoid being bullied or isolated in kindergarte ns or schools	Support and consulting system for children and guardians with problems	Consulting services on child developme nt	Teaching Japanese culture and customs	Childcare and education with understandi ng of differences in culture and customs
Total (N=231)	20.3	10.8	12.1	18.2	12.1	9.5	14.7	11.3
North America (N=52)	19. 2	13.5	15.4	13.5	7.7	7.7	21.2	7.7
Republic of Korea/North Korea (N=18)	5.6	0.0	5.6	22. 2	5.6	16.7	0.0	11.1
China/Taiwan (N=62)	17.7	8.1	11.3	24. 2	27.4	12.9	14.5	11.3
Europe (N=44)	18. 2	4.5	13.6	11.4	4. 5	4.5	11.4	15.9
Other Asian Oceanic Region (N=41)	31. 7	19.5	4.9	12. 2	7.3	9.8	14.6	7.3
Others (N=16)	25. 0	18.8	25.0	37. 5	6.3	6.3	18.8	18.8

Nationality	Support for parents who do not speak Japanese language (Translation of documents and jetters from kindergarten or schools, and interpretation services at interviews or school events)	Support for promoting parents' participation in school events and PTA activities	Support for promoting children and their parents' participation in local activities and events	Cooperation and exchange activities with other kindergartens and schools as w ell as international/e thnic schools	Other	No particular requests or suggestion s	No answer
Total (N=231)	21. 2	9.1	11.3	15.6	2. 2	28.6	13.9
North America (N=52)	25.0	9.6	13.5	17.3	1.9	40.4	11.5
Republic of Korea/North Korea (N=18)	16.7	5.6	0.0	11.1	0.0	38.9	5.6
China/Taiwan (N=62)	19.4	9.7	6.5	19.4	3.2	25.8	1.6
Europe (N=44)	18.2	9.1	11.4	11.4	0.0	31.8	25.0
Other Asian Oceanic Region (N=41)	22. 0	4.9	12.2	9.8	2.4	12.2	29.3
Others (N=16)	25.0	18.8	31.3	25.0	6.3	31.3	6.3

Request or suggestion for educational facility x Residency status

								(%)
Residency status in Japan	Teaching Japanese language necessary for daily life, school life, and subject learning	Teaching Japanese language required for further education or employmen t in Japan	Providing tutoring	Support in human relationship s to avoid being bullied or isolated in kindergarte ns or schools	Support and consulting system for children and guardians with problems	Consulting services on child developme nt	Teaching Japanese culture and customs	Childcare and education with understandi ng of differences in culture and customs
Total (N=231)	20.3	10.8	12.1	18.2	12.1	9.5	14.7	11.3
Permanent Resident (N=91)	17.6	13.2	14.3	19.8	13. 2	13.2	14.7	12.1
Dependent (N=40)	37.5	20.0	14.3	22.5	20.0	17.5	25.0	17.5
Engineer/Specialist in Technologies/Humanities/International Services (N=23)	26.1	4.3	8.7	17.4	13.0	0.0	17.4	4.3
Special Permanent Resident (N=2)	0.0	0.0	0.0	0.0	0.0	0.0	0.0	50.0
Management (N=13)	23.1	0.0	7.7	7.7	7.7	0.0	15.4	7.7
Spouse or Child of Japanese National (N=9)	0.0	0.0	0.0	11.1	0.0	0.0	0.0	11.1
Intra-company Transferee (N=7)	14.3	0.0	28.6	0.0	0.0	0.0	0.0	0.0
Designated Activities (N=7)	0.0	0.0	28.0	28.6	0.0	0.0	0.0	0.0
Student (N=0)	0.0	0.0	0.0	0.0	0.0	0.0	0.0	0.0
Long-Term resident (N=9)	0.0	0.0	11.1	11.1	11.1	11.1	22.2	0.0
Highly skilled professional (N=16)	31.3	18.8	6.3	12.5	12.5	0.0	12.5	6.3
Special fields Worker (N=2)	0.0	50.0	50.0	50.0	50.0	50.0	0.0	50.0
Specified skilled worker (N=1)	0.0	0.0	0.0	0.0	0.0	0.0	0.0	0.0
Spouse or Child of Permanent Resident (N=5)	0.0	0.0	20.0	20.0	0.0	0.0	40.0	20.0
Others (N=6)	16.7	0.0	16.7	33.3	0.0	16.7	0.0	16.7
Residency status in Japan	Support for parents who do not speak Japanese language (Transitetion of documents and letters from kindergarten or schools, and interpretation services at interviews or school events)	Support for promoting parents' participation in school events and PTA activities	Support for promoting children and their parents' participation in local activities and events	Cooperation and exchange activities with other kindergartens and schools as well as international/e thnic schools		suggestion s	No answer	
Total (N=231)	21.2	9.1	11.3	15.6	2.2	28.6	13.9	
Permanent Resident (N=91)	19.8							
Demendant (N=40)		5.5	8.8	17.6	2. 2	29.7	9.9	
Dependent (N=40)	30. 0	12.5	12.5	7.5	2.5	27.5	5.0	
Engineer/Specialist in Technologies/Humanities/International Services (N=23)	30.0 30.4	12.5 17.4	12.5 17.4	7.5 26.1	2.5 4.3	27.5 21.7	5.0 21.7	
$\label{eq:special} \begin{tabular}{lllllllllllllllllllllllllllllllllll$	30.0 30.4 50.0	12.5 17.4 0.0	12.5 17.4 0.0	7.5 26.1 0.0	2.5 4.3 0.0	27.5 21.7 0.0	5.0 21.7 50.0	
$\label{eq:special} \begin{tabular}{lllllllllllllllllllllllllllllllllll$	30.0 30.4 50.0 7.7	12.5 17.4 0.0 7.7	12.5 17.4 0.0 15.4	7.5 26.1 0.0 7.7	2.5 4.3 0.0 0.0	27.5 21.7 0.0 46.2	5.0 21.7 50.0 0.0	
EngineerSpecialiti in Technologies/Humanitee/International Services (N=23) Special Permanent Resident (N=2) Management (N=13) Spouse or Child of Japanese National (N=9)	30.0 30.4 50.0 7.7 22.2	12.5 17.4 0.0 7.7 11.1	12.5 17.4 0.0 15.4 11.1	7.5 26.1 0.0 7.7 22.2	2.5 4.3 0.0 0.0 0.0	27.5 21.7 0.0 46.2 22.2	5.0 21.7 50.0 0.0 44.4	
EngineerSpecifiet in Technologies/Humanities/Informational Services (N=22) Special Permanent Resident (N=22) Management (N=13) Spouse or Child of Japanese National (N=9) Intra-company Transferee (N=7)	30.0 30.4 50.0 7.7 22.2 42.9	12.5 17.4 0.0 7.7 11.1 14.3	12.5 17.4 0.0 15.4 11.1 28.6	7.5 26.1 0.0 7.7 22.2 28.6	2.5 4.3 0.0 0.0 0.0 0.0 0.0	27.5 21.7 0.0 46.2 22.2 14.3	5.0 21.7 50.0 0.0 44.4 28.6	
EngineerSpecifiet in Technologies/Humanitee/Informational Services (N=23) Special Permanent Resident (N=22) Management (N=13) Spouse or Child of Japanese National (N=9) Intra-company Transferee (N=7) Designated Activities (N=7)	30.0 30.4 50.0 7.7 22.2 42.9 0.0	12.5 17.4 0.0 7.7 11.1 14.3 0.0	12.5 17.4 0.0 15.4 11.1 28.6 0.0	7.5 26.1 0.0 7.7 22.2 28.6 0.0	2.5 4.3 0.0 0.0 0.0 0.0 0.0 0.0	27.5 21.7 0.0 46.2 22.2 14.3 14.3	5.0 21.7 50.0 0.0 44.4 28.6 57.1	
EngineerSpecialitie in Technologies/Humanities/International Services (N=23) Special Permanent Resident (N=22) Management (N=13) Spouse or Child of Japanese National (N=9) Intra-company Transferee (N=7) Designated Activities (N=7) Student (N=0)	30.0 30.4 50.0 7.7 22.2 42.9 0.0 0.0	12.5 17.4 0.0 7.7 11.1 14.3 0.0 0.0	12.5 17.4 0.0 15.4 11.1 28.6 0.0 0.0	7.5 26.1 0.0 7.7 22.2 28.6 0.0 0.0	2.5 4.3 0.0 0.0 0.0 0.0 0.0 0.0 0.0	27.5 21.7 0.0 46.2 22.2 14.3 14.3 0.0	5.0 21.7 50.0 0.0 44.4 28.6 57.1 0.0	
ErgneetSpecifikt in Technologies/Humanities/Informational Services (N=23) Special Permanent Resident (N=2) Management (N=13) Spouse or Child of Japanese National (N=9) Intra-company Transferee (N=7) Designated Activities (N=7) Student (N=0) Long-Term resident (N=9)	30. 0 30. 4 50. 0 7. 7 22. 2 42. 9 0. 0 0. 0 0. 0	12.5 17.4 0.0 7.7 11.1 14.3 0.0 0.0 0.0	12.5 17.4 0.0 15.4 11.1 28.6 0.0 0.0 0.0	7.5 26.1 0.0 7.7 22.2 28.6 0.0 0.0 11.1	2.5 4.3 0.0 0.0 0.0 0.0 0.0 0.0 0.0 0.0 0.0	27.5 21.7 0.0 46.2 22.2 14.3 14.3 0.0 33.3	5.0 21.7 50.0 0.0 44.4 28.6 57.1 0.0 33.3	
ErgneetSpecifikt in Technologies/Humanities/Informational Services (N=22) Special Permanent Resident (N=22) Management (N=13) Spouse or Child of Japanese National (N=9) Intra-company Transferee (N=7) Designated Activities (N=7) Student (N=0) Long-Term resident (N=9) Highly skilled professional (N=16)	30.0 30.4 50.0 7.7 22.2 42.9 0.0 0.0 0.10 0.0 0.12.5 50.0	12.5 17.4 0.0 7.7 11.1 14.3 0.0 0.0 0.0 0.0 12.5	12.5 17.4 0.0 15.4 11.1 28.6 0.0 0.0 0.0 0.0 0.0 0.0	7.5 26.1 0.0 7.7 22.2 28.6 0.0 0.0 11.1	2.5 4.3 0.0 0.0 0.0 0.0 0.0 0.0 0.0 0.0 0.0	27.5 21.7 0.0 46.2 22.2 14.3 14.3 0.0 33.3 37.5	5.0 21.7 50.0 0.0 44.4 28.6 57.1 0.0 33.3 0.0	
EngineerSpecial Formanent Resident (N=2) Special Permanent Resident (N=2) Management (N=13) Spouse or Child of Japanese National (N=9) Intra-company Transferee (N=7) Designated Activities (N=7) Student (N=0) Long-Term resident (N=9) Highly skilled professional (N=16) Special fields Worker (N=2)	30.0 30.4 50.0 7.7 22.2 42.9 0.0 0.0 0.0 0.0 0.0 0.0 0.0 0.0 0.0 0.0 0.0 0.0 0.0 0.0	12.5 17.4 0.0 7.7 11.1 14.3 0.0 0.0 0.0 0.0 0.0 12.5 50.0	12.5 17.4 0.0 15.4 11.1 28.6 0.0 0.0 0.0 0.0 0.0 0.0 0.0 0.0 0.0 0	7.5 26.1 0.0 7.7 22.2 28.6 0.0 0.0 0.0 11.1 0.0 0.0	2.5 4.3 0.0 0.0 0.0 0.0 0.0 0.0 0.0 0.0 0.0 0	27.5 21.7 0.0 46.2 22.2 14.3 14.3 0.0 33.3 37.5 50.0	5.0 21.7 50.0 0.0 44.4 28.6 57.1 0.0 33.3 0.0 0.0	
EngineerSpecial Learning Parameter/International Services (N=20) Special Permanent Resident (N=2) Management (N=13) Spouse or Child of Japanese National (N=9) Intra-company Transferee (N=7) Designated Activities (N=7) Student (N=0) Long-Term resident (N=9) Highly skilled professional (N=16) Special fields Worker (N=2) Specified skilled worker (N=1)	30.0 30.4 50.0 7.7 22.2 42.9 0.0 0.0 0.0 0.0 0.0 0.0 0.0 0.0 0.0 0.0 0.0 0.0 0.0 0.0 0.0 0.0 0.0 0.0	12.5 17.4 0.0 7.7 11.1 14.3 0.0 0.0 0.0 0.0 0.0 0.0 0.0 0.0 0.0 0	12.5 17.4 0.0 15.4 11.1 28.6 0.0 0.0 0.0 0.0 0.0 6.3 50.0	7.5 26.1 0.0 7.7 22.2 28.6 0.0 0.0 0.0 11.1 0.0 0.0 10.0	2.5 4.3 0.0 0.0 0.0 0.0 0.0 0.0 0.0 0.0 0.0 0	27.5 21.7 0.0 46.2 22.2 14.3 14.3 0.0 33.3 37.5 50.0 0.0	5.0 21.7 50.0 0.0 44.4 28.6 57.1 0.0 33.3 0.0 0.0 0.0 0.0	
Ergner@specifiet in Ternologies/Humanities/Informational Services (N+20) Special Permanent Resident (N=2) Management (N=13) Spouse or Child of Japanese National (N=9) Intra-company Transferee (N=7) Designated Activities (N=7) Student (N=0) Long-Term resident (N=9) Highly skilled professional (N=16) Special fields Worker (N=2)	30.0 30.4 50.0 7.7 22.2 42.9 0.0 0.0 0.0 0.0 0.0 0.0 0.0 0.0 0.0 0.0 0.0 0.0 0.0 0.0	12.5 17.4 0.0 7.7 11.1 14.3 0.0 0.0 0.0 0.0 0.0 12.5 50.0	12.5 17.4 0.0 15.4 11.1 28.6 0.0 0.0 0.0 0.0 0.0 0.0 0.0 0.0 0.0 0	7.5 26.1 0.0 7.7 22.2 28.6 0.0 0.0 0.0 11.1 0.0 0.0	2.5 4.3 0.0 0.0 0.0 0.0 0.0 0.0 0.0 0.0 0.0 0	27.5 21.7 0.0 46.2 22.2 14.3 14.3 0.0 33.3 37.5 50.0	5.0 21.7 50.0 0.0 44.4 28.6 57.1 0.0 33.3 0.0 0.0	

Request or suggestion for educational facility x Years of living in Japan

			5		U	1		(%)
Total number of years you have lived in Japan	Teaching Japanese Ianguage necessary for daily life, school life, and subject Iearning	Teaching Japanese language required for further education or employmen t in Japan	Providing tutoring	Support in human relationship s to avoid being bullied or isolated in kindergarte ns or schools	Support and consulting system for children and guardians with problems	Consulting services on child developme nt	Teaching Japanese culture and customs	Childcare and education with understandi ng of differences in culture and customs
Total (N=231)	20.3	10.8	12.1	18.2	12.1	9.5	14. 7	11.3
Less than 1 year (N=22)	36.4	4.5	0.0	18.2	9.1	4. 5	22. 7	9.1
1 to 3 years (N=28)	21.4	10.7	10.7	10.7	7.1	3.6	14. 3	7.1
3 to 5 years (N=26)	26.9	11.5	15.4	19.2	7.7	3. 8	11.5	3.8
5 to 10 years (N=43)	25.6	9.3	16.3	27.9	20. 9	18.6	20. 9	16.3
10 to 20 years (N=67)	13.4	13.4	14.9	16.4	13.4	11.9	14. 9	10.4
20 years or more (N=42)	14.3	11.9	9.5	11.9	9.5	4.8	7.1	16.7
Total number of years you have lived in Japan	Support for parents who do not speak Japanese Language (Translation of documents and letters from kindergarten or schools, and interpretation services at interviews or school events)	Support for promoting parents' participation in school events and PTA activities	Support for promoting children and their parents' participation in local activities and events	Cooperation and exchange activities with other kindergartens and schools as well as international/e thnic schools	Other	No particular requests or suggestion s	No answer	
Total (N=231)	21.2	9.1	11.3	15.6	2.2	28.6	13.9	
Less than 1 year (N=22)	4.5	9.1	13.6	4.5	0.0	36.4	9.1	
1 to 3 years (N=28)	17.9	7.1	10.7	3.6	7.1	35. 7	14. 3	
3 to 5 years (N=26)	19.2	11.5	19.2	34.6	0.0	26.9	15.4	
5 to 10 years (N=43)	25.6	11.6	9.3	18.6	2.3	23. 3	4.7	
10 to 20 years (N=67)	23. 9	7.5	6.0	13.4	1.5	28.4	19.4	ļ
20 years or more (N=42)	23.8	7.1	16.7	16.7	2.4	28.6	16.7]

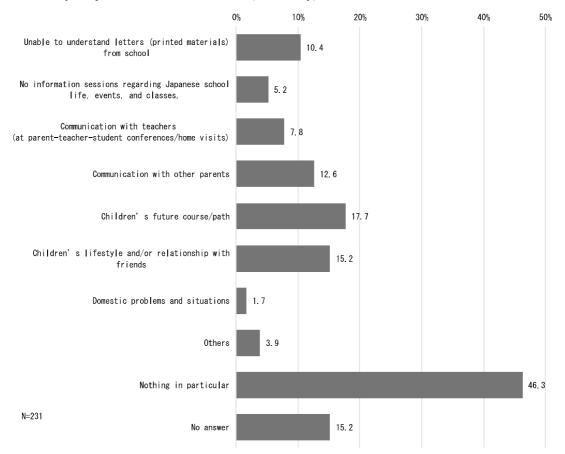
Request or suggestion for educational facility x Area of residence

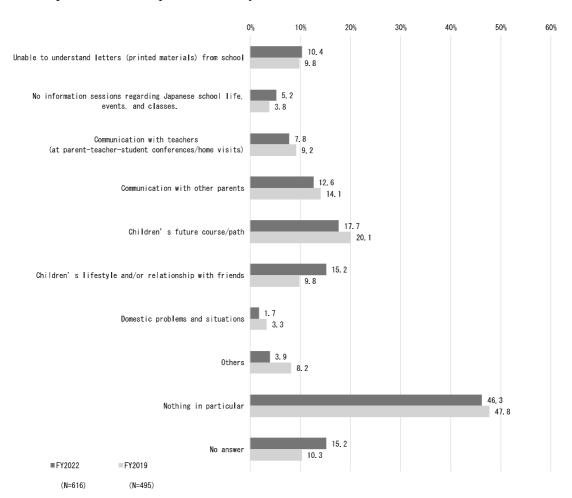
			-					(%)
The area you live in	Teaching Japanese language necessary for daily life, school life, and subject learning	Teaching Japanese language required for further education or employmen t in Japan	Providing tutoring	s to avoid being bullied or isolated in	Support and consulting system for children and guardians with problems	Consulting services on child developme nt	Teaching Japanese culture and customs	Childcare and education with understandi ng of differences in culture and customs
Total (N=231)	20.3	10.8	12.1	18.2	12.1	9.5	14. 7	11.3
Shiba area (N=39)	23. 1	7.7	10.3	23.1	20.5	7.7	25. 6	17.9
Azabu area (N=103)	23. 3	10.7	14.6	14.6	7.8	7.8	16.5	10. 7
Akasaka area (N=28)	14. 3	14.3	10.7	10.7	3.6	10.7	10. 7	7.1
Takanawa area (N=30)	10. 0	16.7	13.3	16.7	16.7	13.3	3.3	10. 0
Shibaura Konan area (N=30)	20. 0	6.7	6.7	33.3	16.7	13.3	10.0	10.0
The area you live in	Support for parents who do not speak Japanese language (Translation of documents and letters from kindergarten or schools, and interpretation services at interviews or school events)	Support for promoting parents' participation in school events and PTA activities	Support for promoting children and their parents' participation in local activities and events	Cooperation and exchange activities with other kindergartens and schools as w ell as international/e thnic schools	Other	No particular requests or suggestion s	No answer	
Total (N=231)	21. 2	9.1	11.3	15.6	2.2	28.6	13. 9	
Shiba area (N=39)	23. 1	7.7	17.9	23.1	2.6	17.9	17.9	
Azabu area (N=103)	21.4	9.7	11.7	11.7	0.0	35.0	10.7	
Akasaka area (N=28)	21.4	7.1	10.7	21.4	0.0	25.0	28.6	
Takanawa area (N=30)	20. 0	6.7	6.7	16.7	10.0	26. 7	6.7	
Shibaura Konan area (N=30)	20. 0	13.3	6.7	13.3	3.3	26. 7	13.3	

Q27 Do you have any problems or concerns as a parent? (Circle all applicable answers)

Excluding "Nothing in particular," the most common response, at 17.7%, was "Children's future course/path," followed by "Children's lifestyle and/or relationship with friends" at 15.2% and "communication with other parents" at 12.6%.

Compared to the previous survey, "Children's lifestyle and/or relationship with friends" increased by 5.4 points from 9.8% to 15.2% (this survey), "No information sessions regarding Japanese school life, events and classes" increased by 1.4 points from 3.8% to 5.2% (this survey), and "Children's future course/path" decreased by 2.4 points from 20.1% to 17.7% (this survey).





Comparison with the previous survey

Problem or concern as a parent x Nationality or region

										(%)
Nationality	Unable to understand letters (printed materials) from school	sessions regarding Japanese school life,	Communic ation with teachers (at parent- teacher- student conference s/home visits)	Communic ation with other parents	Children's future course/path	Children's lifestyle and/or relationship with friends	Domestic problems and situations	Others	Nothing in particular	No answer
Total (N=231)	10.4	5.2	7.8	12.6	17.7	15.2	1.7	3.9	46.3	15.2
North America (N=52)	9.6	3.8	5.8	15.4	15.4	11.5	1.9	7.7	48.1	13.5
Republic of Korea/North Korea (N=18)	5.6	5.6	0.0	0.0	16.7	16.7	5.6	0.0	66.7	5.6
China/Taiwan (N=62)	8.1	8.1	16.1	25.8	24.2	22.6	1.6	1.6	43.5	3.2
Europe (N=44)	15.9	4.5	4.5	2.3	15.9	6.8	0.0	4.5	45.5	25.0
Other Asian Oceanic Region (N=41)	12.2	4.9	4.9	7.3	9.8	12.2	2.4	4.9	39.0	31.7
Others (N=16)	6.3	0.0	6.3	6.3	25.0	25.0	0.0	0.0	56.3	6.3

Problem or concern as a parent x Residency status

				2						(%)
Residencystatus in Japan	Unable to understand letters (printed materials) from school	No information sessions regarding Japanese school life, events, and classes.	Communic ation with teachers (at parent- teacher- student conference s/home visits)	Communic ation with other parents	Children's future course/path	litestyle and/or	Domestic problems and situations	Others	Nothing in particular	No answer
Total (N=231)	10.4	5.2	7.8	12.6	17.7	15.2	1.7	3.9	46.3	15.2
Permanent Resident (N=91)	9.9	6.6	8.8	14.3	22.0	16.5	1.1	5.5	46.2	9.9
Dependent (N=40)	17.5	5.0	7.5	12.5	7.5	12.5	2.5	5.0	60.0	10.0
Engineer/Specialist in Technologies/Humanities/International Services (N=23)	13.0	0.0	13.0	13.0	17.4	13.0	4.3	0.0	34.8	21.7
Special Permanent Resident (N=2)	0.0	0.0	0.0	0.0	0.0	0.0	0.0	0.0	50.0	50.0
Management (N=13)	15.4	15.4	15.4	7.7	23.1	15.4	0.0	0.0	61.5	0.0
Spouse or Child of Japanese National (N=9)	11.1	0.0	0.0	0.0	11.1	0.0	0.0	0.0	33.3	44.4
Intra-company Transferee (N=7)	0.0	14.3	28.6	42.9	28.6	14.3	0.0	0.0	0.0	42.9
Designated Activities (N=7)	0.0	0.0	0.0	0.0	0.0	0.0	0.0	14.3	28.6	57.1
Student (N=0)	0.0	0.0	0.0	0.0	0.0	0.0	0.0	0.0	0.0	0.0
Long-Term resident (N=9)	11.1	0.0	0.0	11.1	22.2	11.1	11.1	0.0	22.2	33.3
Highlyskilled professional (N=16)	6.3	6.3	0.0	6.3	18.8	18.8	0.0	6.3	62.5	0.0
Special fields Worker (N=2)	0.0	0.0	0.0	0.0	50.0	50. 0	0.0	0.0	50.0	0.0
Specified skilled worker (N=1)	0.0	0.0	0.0	0.0	0.0	0.0	0.0	0.0	100.0	0.0
Spouse or Child of Permanent Resident (N=5)	0.0	0.0	0.0	0.0	0.0	20.0	0.0	0.0	80.0	0.0
Others (N=6)	0.0	0.0	0.0	33. 3	33.3	50.0	0.0	0.0	16.7	33.3

Problem or concern as a parent x Years of living in Japan

										(%)
Total number of years you have lived in Japan	Unable to understand letters (printed	regarding Japanese school life,	Communic ation with teachers (at parent- teacher- student conference s/home visits)	ation with	Children's future course/path	lifestyle and/or	Domestic problems and situations	Others	Nothing in particular	No answer
Total (N=231)	10.4	5. 2	7.8	12.6	17.7	15. 2	1.7	3. 9	46.3	15. 2
Less than 1 year (N=22)	9.1	0.0	9.1	9.1	0.0	4.5	0.0	0.0	72. 7	9.1
1 to 3 years (N=28)	10.7	3.6	3.6	0.0	14.3	17. 9	7.1	10. 7	50.0	14. 3
3 to 5 years (N=26)	3.8	11.5	11.5	26.9	15.4	19.2	3.8	0.0	46.2	19.2
5 to 10 years (N=43)	14.0	2.3	14.0	18.6	18.6	18.6	0.0	2.3	44.2	11.6
10 to 20 years (N=67)	10.4	6.0	7.5	13.4	26.9	16.4	1.5	3. 0	38.8	17.9
20 years or more (N=42)	9.5	7.1	0.0	4.8	14.3	9.5	0.0	4.8	47.6	16.7