CAZABU

Community Information Paper

Vol.32 September 2015

Issued by Azabu Regional City Office Edited by The Azabu Editing Office 5-16-45 Roppongi, Minato City, Tokyo 106-8515 Tel: 03-5114-8812 (rep.) Fax: 03-3583-3782

Please contact Minato Call (City Information Service) for inquiries regarding Residents' Life Support. Tel: 03-5472-3710

A community information paper created and edited by Azabu residents

A Great Survivor of a Gingko Tree, in the Azabusan Zenpuku-ji **Temple**

Visiting the tree in early summer, 70 years after the Great Yamanote Air Raid

In the fresh green season of late spring, the big gingko tree commonly known as "Sakasa Icho" (The Upside-Down Gingko Tree) located on the premises of Azabusan Zenpuku-ji Temple, was covered with fresh green leaves again this year. The tree was terribly damaged in the Great Yamanote Air Raid* on May 25, 1945 (the 20th year of Showa), 70 years ago. However, in the 70 years since then, this tree has continued to vigorously bud every year.

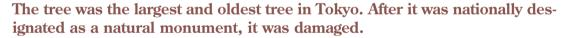
* The Great Yamanote Air Raid

For two hours from 10:22pm on May 25, 1945, B29 bombers sustained an air raid on the middle and west areas of Tokyo. Most of the urban area burned down as a result of this air raid. According to the archives of that time, about 303 persons were killed or injured, and the fire in Azabu Ward destroyed 7,654 houses.



The Legendary "Sakasa Icho" (The Upside-Down Gingko Tree) in Azabu

In the town of Azabu where new and old coexist, the most representative of the old side is the ancient Azabusan Zenpuku-ji Temple (established in 824, the first year of the Tencho Era), and the oldest living thing is "Sakasa Icho" (The Upside-Down Gingko Tree) on the premises of the temple. Old gingko trees frequently have branches growing downward (also called "Chichine" (roots like women's breasts) or "Kikon" (aerial root)). Because these roots have a unique shape like stalactites hanging from the ceiling of limestone caves, this tree came to be called "Sakasa Icho" (Photo 11). On the other hand, there is a legend that this gingko tree was grown from a cane that "Shinran Shonin (holy priest Shinran)", thrust into the ground. Therefore, this tree is also called "Cane Gingko Tree". It is estimated that this tree could be about 800 years old. Gingko trees are gymnosperms, with both male and female trees. This tree is a "Male" tree that doesn't produce seeds (gingko), so it must be the oldest "man" in Tokyo.



This tree was nationally designated as one of the "Natural Monuments of Historic Sites and Places of Scenic Beauty" in October 1926. According to records from that time, "the girth is 9.09m and height is 19.7m. The shape of the tree is magnificent and graceful... this is the biggest living tree in the city (notes and quote: in Tokyo City). This tree is about 750 years old (the age of the tree)... it must be the oldest tree in the city". However, 19 years later, on May 25, 1945, "the height and the graceful shape of the tree" were both lost. Viewed from the right under the tree, you can see that the upper half of the main trunk was lost in the fire (Photo 2). However, because countless branches were growing toward the sky, the difference in "tree height" is less than what we might have expected when viewed from a distance.


The Vigorous Survival Power of the Big Tree Silently Tells Local History

When looking at the big tree close up, it has a multifaceted surface, giving us an impression of complex topography. It looks like there is a whole forest in one tree. In addition to the strange shapes of the branches growing downward, part of the trunk has a big hollow in it which looks like a cave (Photo 3). Another plant (perhaps a hemp palm) is parasitically growing on it




"Sakasa Icho" designated nationally as a Natural Monu

(Source: Investigation Report for the Natural Monuments of Historic Sites and Places of Scenic Beauty in Tokyo Prefecture)







References

Small Art


"Ginkgo: The Tree That Time Forgot" by Peter Crane, and published by Kawade Shobo Shinsha

Gingko Tree

Introduced in 1949 (the 24th year of the Showa Era), and designed by Teizo Kasori

19, Azabudai) if you ask at the counter.





(Photo 4). Going around to the east side of the trunk, there's a black burnt section; scars left from the war. (Photo 5) In particular, there was a section so carbonized that we cannot recognize it as a part of a living thing (Photo 6). It seems that this old tree has stopped in time

Generally speaking, gingko trees are known as useful trees for fire prevention, as this tree proves. Even though the main part is burned away, the tree continues to grow and new branches grow quickly. This is a vigorous survivor. After the damage in the war, without any special "life-prolonging treatment" by humans, this tree has survived until now under its own power. When a fire prevention water tank was setup on the premises in Zenpuku-ji Temple, it was confirmed that the underground roots of the tree went to a depth of 10m. This tree is on a biological clock on a totally different in scale from ours; literally immeasurable.

"Natural and Cultural History of Ginkgo" by Toshiyuki Nagata, and published by SHOKABO Co., Ltd. "Investigation Report for the Natural Monuments of Historic Sites and Places of Scenic Beauty in Tokyo Prefecture"

"Great Tokyo Air Raids - War Damage Documentation, Table of Contents Volumes No. 2 and No. 3" (Tokyo Great Air-

and silently bears witness to the heat, sound, vibrations, and smells


experienced 70 years ago. A witness to history.

Cooperation by Azabusan Zenpuku-ji Temple

edited by Tokyo Prefectural Government (Tokyo Prefecture)

This can be stamped only at the Azabu Post Office (1-6-





Sogo-Syokuhin Co., Ltd. executive adviser

Mr. Eizo Wakatsuki (103 years old)

Still active even over 100 years old

There are about 60,000 people over 100 years old in Japan, out of whom 108 (as of May 1, 2015) are living in Minato City. However, the number of these people who still have jobs and regularly go to their offices would be fewer.

This time, the interviewee, 103-year-old Mr. Eizo Wakatsuki, is still active and goes to his office in Tsukiji three days a week. We asked him about his memory of Azabu before the war and his secret for a long life.

His Young Days in Roppongi, Military Town

Mr. Wakatsuki was born in Kofu City in Yamanashi Prefecture in 1911 (the 44th year of the Meiji Era). Planning to become a lawyer, he entered the Faculty of Law at Meiji University. After graduating in 1935 (the 10th year of the Showa Era), he joined the Army as a military cadet (in the Accounting Department) and started military life in a dormitory as a member of the 1st Infantry Regiment in what is now Tokyo Midtown. In 1936, young officers tried to carry out a coup d'état, the so-called "February 26th Incident", which failed. The young officers who joined the attempt were put to death. Some friends of Mr. Wakatsuki, who lived in the same room as him, were

In addition to the 1st Infantry Regiment, the building of the 3rd Infantry Regiment, was located in the area, currently the National Art Center, until the end of the War. This was referred to as the "one and only modern building (built of reinforced concrete) in Japan", and Roppongi was the town where many





servicemen were seen hanging around. Seishido, located on a corner of the Roppongi intersection, was the only special bookshop for military books in Tokyo. Yamawaki Girls' High School (moved to Tango-cho, Akasaka - at present Akasaka 4-chome – in November 1935) was located next to the 1st Infantry Regiment building. During breaks, many schoolgirls in their sailorcollared uniforms watched the military exercises from the second floor of the school building.

In front of the 3rd Infantry Regiment building area entrance (currently on the north side of the Museum Street), there was a Western style food restaurant called "Ryudoken" (which later moved to Nishi-azabu 1-chome). This restaurant was always crowded with officers, particularly on Sundays. Mr. Wakatsuki told us that he was a big fan of the curry & rice and fried pork cutlets in this restaurant, and went there often.

At the end of the war, Mr. Wakatsuki was in Tokyo. In 1948, he got a job at Tsukiji Fish Market through a recommendation from his friend. At the time, the Tokyo Metropolitan Government managed the Market. Afterward, he



Looking the Seishido Bookshop from the opposite side of the Roppongi inter-section ("1930 Nippon Chiri Fuzoku Taikei" published by Seibundo Shinkosha Publishing Co., Ltd.)



moved to a wholesale company in the market and ever since, for more than half a century, he has been watching over this market, "The Kitchen of Tokyo". His services have been highly appreciated and he was granted a Yellow Ribbon Medal in 1996.

Training both in Letters and Arms

Three days a week, he goes to the office of the company he has served as an advisor, and still keeps a watchful eye on the company management. When I asked about the secret of long life, he answered, "This year, I became 60 years old, but it took 103 years". He told us that he has always had an easygoing lifestyle. However, his lifestyle looks quite strict, far from easygoing. He stopped smoking when he was 60 years old and does not drink alcohol. He eats up every dish served for him and laughs often. In addition to physical exercise every morning, he does not miss 50 practice

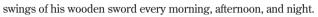


選現役 戦十年

Tankas composed when he was 102 years old (on the right side) and 103 years old (on the

left). He made a good showing of his whole active life

Certification of Recognition for Yellow Ribbon Medal: He went to court



Swinging his wooden sword 50 times every morning, afternoon, and night: His solid muscle is the proof of his whole active life.

He told me that his hobby was to follow economic trends, and he reads three economic newspapers carefully cover to cover. When he finds any interesting news, he writes it down on a memo pad he keeps close at hand. Also, he composes 'tanka' (original Japanese style poems), and writes them down in a large notebook just like a diary. When I asked him to show some of his recent poems from among the ten notebooks he has, he read them loudly but a little selfconsciously.

Sokai no Chikazuku Tabini Intai wo Omoedo Hikenu Shougai Geneki

(Whenever the time for the stockholders' general meeting comes close, the word "retirement" comes to mind, but I cannot retire because I plan on being in active service my whole life).

Omoikiya Hyakuyon-sai mo Shikono Kan Kouun Ryusui Kazeno Fukumama

(When I think back on everything, 104 years of life is just a short time. Not knowing the future, and not becoming too attached to anything, I wish my life to go in any direction the wind blows.)

He composed these two tankas with his mind swaving between retirement and active service after the settlement and before the stockholders' general meeting this spring.

Strong Family Ties are also the Secret to Longevity

He has lived alone since his wife passed away 10 years ago.

His oldest son and his wife live nearby and take care of him, including making his meals. However, he cleans his rooms and washes his clothes himself. In his notebook, he has written tankas thanking his oldest son's wife, who willingly takes care of him as if she were his own daughter.

Roware wo Itawarikureshi Korekoso-

He records anything he finds interesting in his hand-made memo pad. (You take care of me, although I am very old. It is my secret of long life. Thank you, Hiroko).

Roware wo Itawari Sasaeru Konohitowo, Tsumani Erabishi Hideo

(She takes care of and supports me, despite my age. You chose her to be your wife. Thank you, Hideo.)

He also does not forget to express his gratitude to his son. He told us that he would keep these two tankas secret while he is alive, with a charming

Although we believe that he is a serious and honest man, we were surprised to find this page in the abovementioned notebook.

In January 2015 Singing when I have nothing to do

Akasaka Kouta (Akasaka Ballad)

Lyrics by Romantic Hyakusan

♪ Miyako Akasaka Hito mo shigoroni, Hitotsugi-dori Hito no nami Tsuki mo Tayutou SAKAS no Yoruni, Akasaka Odori Mai no Sode

(In Akasaka City, at the time the lamps are turned on, there are waves of people in Hitotsugi-dori Street. In the night around Akasaka SAKAS with the moon swaying, we can see waving sleeves in the lines of Akasaka folk dancers)

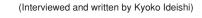
♪ Minako Akasaka Nogizaka Atari, Mukashi Gunto no Ryudo-cho Ima wa Takumi no Hananoka Kisou Triangle Bijutsukan

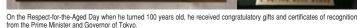
(In Akasaka City, around Nogizaka Slope, there is a town called "Ryudo-cho" that used to be a military town. Now, it is an art town where brilliant artists compete with each other in the triangle area with three

♪ Minato Akasaka Neon no Kagede Dare wo Matsuyara Yo wa Fukeru Konya Iouka Akirameyouka, Hanakin Yoru no Roppongi

(In Akasaka City, in the shade of neon light, I don't know who you are waiting for. Night goes on. Tonight, should I tell her I love her, or should I give her up? A Friday night in Roppongi.)

Staying involved in society, basking in the love of his family, not forgetting his sense of humor, and living every day to the fullest, he is an admirable person. It was energizing just being with him.






The Azabu Future Photo Studio Torii-zaka Slope (2)

More Homes of Famous People -

Following the previous edition, we look back at the houses of famous people closely associated with the history and culture of the Edo, Meiji, Taisho and Showa Eras who once lived in the Toriizaka area through valuable photos and profiles of these figures.

Home of the Sanjo Family

This house, which once belonged to Prince Sanjo, was located across from the present-day site of Toyo Eiwa Jogakuin. Prince Sanetomi Sanjo became the chief minister after the Meiji Restoration and was appointed as Minister of the Interior following the inauguration of the parliamentary cabinet. He passed away on February 18, 1891 in his main house in Azabu Ichibei- 2011: The premises of the Prince cho. After that, Kinyoshi Sanjo, who be-ment of the Bank of Japan at the became the head of the family following the ginning of the Showa era. It is presdeath of Sanetomi Sanjo, moved the main ently the site of the Torii-zaka branch house to its 1 Torii-zaka-cho address.



- Through the Meiji, Taisho and Showa Eras -

Home of the Yamao Family

Yozo Yamao, who provided Toyo Eiwa Jogakuin with the land on which it currently stands, came from the Choshu Domain (present day Yamaguchi Prefecture) and lived from the final days of the Tokugawa Shogunate to the Taisho Era. He learned the art of navigation in Edo, and studied various engineering sciences in London and Glasgow together with Hirobumi Itoh, Kaoru Inoue, Masaru Inoue and Kinsuke Endo in 1863 before his return to Japan in 1868. Following his return, he held a succession of engineering-related posts in the government, and was appointed as the first Chief of

the Cabinet Legislation Bureau after the inauguration of the parliamentary cabinet system.






011: Only a part of the original wall remains. A condominium building ocupies most of the site

Unfortunately, no photo exists showing the Yamao family home. A company office was later constructed on the site Source: "Modern Architecture Guidebook," issued by Kajima Institute Publishing Co., Ltd.

The Kawasaki Family Home, with a Three-Storied Pagoda

The home of Kinzaburo Kawasaki was located at 2-1 Torii-zaka. He served as an executive director of the former Chivoda Mutual Life Insurance Co., Ltd., and then of Chiyoda Fire and Marine Insurance Co., Ltd. This land was owned by an organization called "Teitokukai," which later became Kawasaki Teitoku & Co., Ltd. It is said that there was once a pagoda on the premises of the Kawasaki family home. In this photo the pagoda can be seen behind the new construction of the Toyo Eiwa Jogakko (presently Toyo Eiwa Jogakuin) building.



1932: The three-storied pagoda visible at the back of the photo was located on the premises of the Kawasaki family home. In the foreground, the construction of the Toyo Eiwa Jogakko building is underway Picture provided by Toyo

2010: The pagoda no longer exists, but the front right-hand wall (of the former Sanjo family home) remain

.

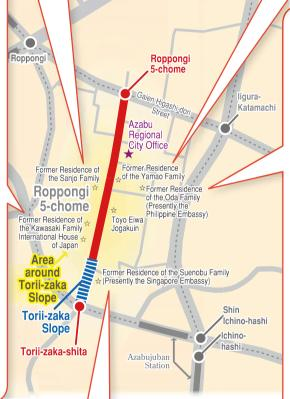
1

•

• •

•

.



Home of the Oda Family, with an Astronomical Observatory

To the east of the Yamao family home, in the land alongside Nagasaka-cho (presently 6 and 7-1 Higashi-Torii-zaka-cho), originally stood the home of Morinosuke Mitsui. A member of one of the eleven Mitsui families, Morinosuke Mitsui's house-

hold was known as the Nagasakacho Mitsui family. However, the home of Ryoji Oda was constructed on this site at the end of Taisho Era. as Morinosuke Mitsui had by then moved to his new 1 Nagasaka address. As soon as Ryoji Oda obtained the land he constructed a Western-style house with an astronomical observatory, designed by the American architect James McDonald Gardiner in 1924.



1932: The round building visible at the center was an as tronomical observatory located on the premises of the



2010: The present Embassy of the Repub-



1983: The Oda family home, together with the astrono cal observatory, was once used as the Embassy building Picture provided by Mr. Hiroshi Koyama

Home of Michinari Suenobu, **Designed by Josiah Conder**

Before the war Michinari Suenobu owned what is now the site of the Embassy of the Republic of Singapore. He was the top executive member of the Mitsubishi Group, and later served as the chairman of the former Tokyo Marine & Fire Insurance Co., Ltd. He asked the famous English architect Josiah Conder to design a two-storied Western-style house for him, and constructed it in 1907. The home of the Suenobu family was a half-timbered (*1) design, just like Josiah Conder's own house. located in Mikawadai-machi.



The home of the Suenobu family in its prime. Source: "JOSIAH CONDER, issued by Kenchiku Gahou Inc



2010: The Embassy of the Re public of Singapore is presently located on this site.

Josiah Conder's Own Home, Formerly Located in Mikawadai

Conder designed the former home of Hisaya Iwasaki in Ikenohata, Taito City, which still stands as an important government-designated cultural property. He also designed the Ueno Museum and the Rokumeikan and Mitsui Club buildings, and is praised as the father of modern architecture in Japan. In May 1904, Conder obtained a plot of more than 800 tsubos (about 2,640m²) in Mikawadai (close to

Mikawadai Park, at what is currently Roppongi 4-chome) and constructed a half-timbered (*1) Western-style building and an additional Japanesestyle house. Over the next 10 years, starting with his own home, he would create a variety of gorgeous and elegant house designs.



Source: "JOSIAH CONDER." issued by Kenchiku Gahou Inc

*1: Half Timbered: This architectural technique for the construction of wooden houses (also called half-timber framing) employs exposed timber pillars as part of the walls, and was used mainly in northern Europe. The technique was frequently used in houses in England from the 15th to 17th centuries. The wooden framework, including the pillars, beams, diagonal bracing (diagonal beams), puncheons and windowsills, is not hidden, and is instead integral to the external decorative design. The buildings are finished using mortar, bricks and stone between the frameworks.

About the Azabu Future Photo Studio?

Since 2009, the Azabu Regional City Office has been implementing Azabu Future Photo Studio activities in an endeavor to capture changes to the cityscape of Azabu, working together with local residents and businesses to collect old photographs of the Azabu region, as well as taking photographs at fixed-point locations

Through the collection and preservation of Azabu region materials, these activities are aimed at preserving and passing down to future generations historical and cultural resources that are familiar to long-time local residents, as well as further expanding their utilization. At the same time, the project aims to make the history and culture of the town known to even more people, contributing to the deepening of their affection for the town.

The Azabu Future **Photo Studio is** looking for old photographs.

If you have any old photographs of the Azabu region that you feel should be preserved and passed on with a view to the future, please contact the Azabu Regional City Office. For details, please contact the Community Policy Subsection, Collaboration Project Section, Azabu Regional City Office. Tel: 03-5114-8812



Republic of Haiti

Area: 27.750 km² (Approx. 1/3 of the area of Hokkaido)

Population: 10,510,000 people (as of 2015: Economic Commission for

Latin America and the Caribbean: ECLAC)

Capital City: Port-au-Prince

Head of State: President Michel Joseph MARTELLY (Inaugurated in

May 2011 for a five year term)

Legislature: Bicameral System (Upper House (30 seats) and Lower

House (99 seats))

From the Ministry of Foreign Affaires website: http://www.mofa.go.jp/mofa/area/haiti/



Judith EXAVIER CHARGE D'AFFAIRES AD INTERIM

Article Collaboration: Embassy of the Republic of Haiti

Visiting Embassies ®
From the "World" of Azabu



The national flag of Haiti has changed many times with the political changes. The current national flag was decided on in 1986. Red repres mulatto (mixed blood of white and black persons), blue represents black persons and the central emblem represents their fight for freedom and independence. "A freedom hat" is located on the top of the palm tree and drums, wind instruments and trumpets are arranged as war trophies, and cannons and cannon balls to the right and left. The letters written at the roo of the palm tree mean, "Unity gives us the Power

Haiti's energetic national character converts "Negative" to "Positive"!

The Republic of Haiti (hereinafter called "Haiti") is located in the west of Hispaniola Island in the Caribbean Sea. The area of this country is small, about 1/3 of the area of Hokkaido in Japan. The Dominican Republic is in the east of this country. Ms. Judith Exavier, Charge d'Affaires ad interim (hereinafter called "Ambassador"), appeared in a bright orange dress and white jacket, exactly matching the image of a cheerful and passionate Caribbean Sea. She is tall and slender. In the interview, she told us about Haiti open-heartedly and with great passion.

The Great Earthquake of 2010, and the 300,000 victims

One year before the Great East Japan Earthquake in 2011, a great earthquake registering a magnitude of 7 hit Haiti on January 13, 2010. The seismic center was the area close to the capital, Port-au-Prince. The exact number of victims is unknown. It was said 220,000 to 300,000 people perished. Also, about 3 million people, 1/3 of the population of Haiti, were left impoverished from the disaster caused by the great earthquake. At that time, the Ambassador was in New York working for the United Nations (UN). From the following month, she started visiting refugee camps in her mother country and accepted interviews from journalists from foreign countries. While taking care of her relatives who had narrowly escaped death, she spent many days making every effort to collect funds for the reconstruction through her cultivated personal connections.

She not only aimed at recovery from the cruel situation created by the great earthquake, but also continued to act as a driving force for the idea of a "Much Better Haiti". In October of a year of violent change, she was assigned to be the Charge d'Affairs



A painting by a Haitian painter, Denis Rousseau His paintings reflecting the colorful workings of nature in Haiti, are well known worldwide

ad interim for the Embassy of Haiti in Japan.

When she was asked what "her dream for the future" was, she answered that she would like to be "the President" of Haiti.

The Ambassador was born in the capital, Port-au-Prince, and grew up in a good family in which both her mother and father had great success as a politician and an industrialist. After graduating senior high school, she entered law school. However, she moved to the US and entered the university and graduate school in the US because of the instability of the political situation in Haiti. After studying human rights, development studies and international relations, she worked for UNICEF and the UN. Her arrival at this new post at this time was the first diplomatic appointment of the current President Michel Joseph Martelly Administration. After coming to Japan, she studies politics in a doctoral course in graduate school when she can find a spare moment in her extremely busy schedule. At the same time, she does not forget to have time to enjoy her music appreciation, cooking and dance hobbies. She manages to perfectly play her role and carry out her mission as a well-chosen diplomat, while at the same time she enjoys her life. Her attitude re-

She told us with a big smile that when she was asked what "her dream for the future" was, she answered that she would like to be the "the President" of Haiti". She added that her teacher was amazed at such an answer from her.

"Women's Empowerment": is it the National **Character of Haiti?**

Like the Ambassador, the level of women's social progress is high in Haiti and many positive images of women can be seen. For the Ambassador, the best role model in the world is her mother. She believes that she can do anything if she tries and she does not lose heart in any time of trouble. She never says "No". The Ambassador has inherited this mental strength from

Generally speaking, 65% of women are engaged in an occupation and 40% are the heads of a family. It is clearly a different situation, in that more women generally support the family budget in Haiti, compared to Japan. It is amazing even to us.

"There are many men in Haiti who imagine they are enjoying



their lives by always drinking alcohol and staring at the beautiful sea", she explained humorously. Haiti is an island nation like Japan where the sea is very beautiful and the weather is hot. She told us that there are many men who love drinking. However, her explanation made us feel the "open-mindedness" and "passion" of Haiti rather than giving us the impression that men in Haiti work less hard than women.

No Compulsory Education in Haiti: Going to school is expensive.

In Haiti, there is no compulsory education system. Receiving an education is still "extravagant" for them. The literacy rate is less than 50%, and the present situation is that 50% of the people live on less than 2 dollars a day. Under the current President Michel Joseph Martelly Administration, they clearly recognize the importance of education. A national policy of providing a basic education for free for three years and providing educational materials, uniforms and lunches once a day, has been promoted for five successive years. 1.4 million people have used these services and the situation has been improving step by step.

Recovering Haiti

Five years have passed since the great earthquake and some new hotels have been constructed. Haiti has recovered to the point that it can accept one million visitors. It has a world famous beautiful coastline, continuously blue skies, ladies with colorful dresses and natural essential oil fragrances. The sightseeing spot recommended by the Ambassador is surely "the coastline in Abaca Bay in Jacmel, a famous resort town in the south of Haiti".

The Ambassador herself was very attractive, and always spoke positively. We got the impression that the harsh realities we'd heard of in Haiti, as a disaster-stricken country, could be swept by her passion. We honestly felt that we would like to v Haiti sometime soon. This interview was very fruitful and gave



A drum used in the music performances such as for Haitian music "Kompa" Haitian people love singing and dancing



The highlight of Haitian women's clothing is the colorful textiles



Abaca Bay on the coastline in the south of Haiti



Permanent Edition

Please Obtain the Necessary Information Regarding Disaster Measures in the Region.

There may be no point in time at which we have experienced more national disasters than we are currently. In urban districts like Azabu, in particular, we are anxious about the damage that can be caused by earthquakes, unexpectedly strong rain or typhoons. We should prepare for such damage as much as possible, and on a routine basis. In addition to preparation at home, it is important for us to understand disaster measures within the district. We interviewed a staff member at the Azabu Regional City Office about places of refuge and emergency public facilities.

1. Check the Evacuation Procedure

For example, when an earthquake with a seismic intensity of 5 or more hits the region, it is very important to protect yourself: make sure that fires are out (gas stoves, etc.), and confirm the safety of your family members. If you feel worried about remaining at home, go to a specified Local Meeting Place. In the Azabu region there are about 40 regional meeting places, including parks, schools and temple grounds, for each town association or residents' association. Confirmation of safety, mutual aid and information exchange will be available there. After confirming that there is no damage to your house, you can return home.

If it is difficult for you to remain in your home because of damage to your building, Resident Evacuation Site (Local Disaster Preparedness Center) will be opened in schools or at Iki-iki Plaza. Daily necessities such as food will be distributed here, and you'll be able to stay for several days. Also, a special Welfare Evacuation Site will be opened for handicapped people or the aged, for whom staying in the Resident Evacuation Site (Local Disaster Preparedness Center) would be problematic. Related information can be accessed on the Minato City Website.

Arisugawano-miya Memorial Park has been specified as a Wide-Area Evacuation Site for the Azabu region. The location will provide particularly safe shelter in the case of a spreading fire. Food and other daily necessities will not be distributed there.

* If you do not know where your town-association meeting place or regional meeting place is, check the disaster prevention map described in Item 2, or contact the Azabu Regional City Office directly.

2. Possession of the Azabu Area Disaster Prevention Map is a Must

The "2013 Revised Edition Minato City Azabu Area Disaster Prevention Map" was prepared by The Azabu Regional City Office and distributed to all households by post in April 2013. Information about places of refuge, procedures in case of an earthquake, a flow chart for evacuation and basic first aid instruction are all provided in this map. Store it in an accessible place where all family members can easily find it.



3. Emergency Public Facilities You Will Need to Know About

Manhole Toilets

Some homes may have prepared emergency portable toilets. However, a total of 110 manhole toilets will also be prepared at 18 locations in the Azabu area, including the Resident Evacuation Center. These toilets are

directly connected to the sewer system, with no need for maintenance. When a disaster hits. these manhole covers will be opened and temporary toilets will be set up over them. Minato City employees will come to assemble them.







The manhole diameter is small, only 20cm, in order to prevent small children from falling in. The cover cannot be opened without the use of a special tool. The level of comfort of the toilet is more than adequate, and very stable. (In front of Azabu Nursery School).

Cooking Stove Bench

Usually they are used as normal benches. However, in times of disaster, these benches can have their seats re-

moved, and firewood or charcoal fires can be started under them for cooking. They are located in Mikawadai Park and ligura Park in the Azabu area.





More cooking stove benches are required. (In Mikawadai Park)

Emergency Wells

Usually local wells are not used, and the cover is locked in order to prevent vandalism. In times of disaster, a Minato City staff member will unlock the cover and potable water will be accessible. In the Azabu area,

local wells are located in Mikawadai Park, Kogai Park, Mamiana Park and Nishi-azabu 2-chome Children's Park.



t is recommended that you confirm the location of your nearest emergency wel [] (Left: In Mikawadai Park, Right: In Kogai Park)

Azabu Disaster Prevention Map Sandbags In the event of overflowing rivers due to a heavy rain, sandbags are useful for pro-Nogizaka Station tecting your house and garage from flooding. Sandbags are sold at home-centers and can also be rented from Minato City. They are stored in 8 places throughout the Azabu region, including in the parks and green spaces along the Furukawa River Aovama Cemetery and in the Azabu Regional City Office. If you are anxious about flooding, please Roppongi-itchome Station make an inquiry. Roppongi Station Nishi-azabu Iki-iki Plaza Azabu Elementary School Roppongi Junior High School Azabu Civic Center Shiba Park Keio University Former likura Elementary Schoo Nanzan Koryo Junior High School Elementary School _ Kogai likura Iki-iki Plaza Akabanebashi Station Nursing Home / "Azabu Keifukuen" Arisugawa-no-miya Memorial Park Minami-azabu Iki-iki Plaza Minami-azabu Senior Citizens' Home Care Service Center Azabu Kids-to-Teens Hall Arisu Iki-iki Plaza Shiba Park Nursing Home "Arisu-Higashimachi Elementary School and Keio University no-mori Kinoko Honmura Elementary School Nursing Home "Rakuwa Villa Minami-Senior Citizens' Health Facility Senior Citizens' Health Facility "Rakuwa "Renaissance Azabu

Furukawa River

For inquiries about disaster prevention, please contact the Azabu Regional City Office. Tel: 03-5114-8802

Villa Sarasa'

Regional City Office) **Wide-Area Evacuation Site** Resident Evacuation Site (Local Disaster Preparedness Center) **Welfare Evacuation Site Local Meeting Place Manhole Toilets**

Cooking Stove Bench

Emergency Well Sandbags

A sandbag is heavy

Interviewees:

Mr. Ryo Matsumura, Disaster Prevention Subsection, Disaster Prevention Section, Disaster Prevention & Crisis Management Department

Mr. Junpei Tsuzuki, Public Works Subsection, Collaboration Project Section Mr. Kazumasa Yamaguchi, Collaboration Project Subsection, Collaboration Project Section

(As of July 1, 2015)

Hiromichi Shugio

in Full Dress

The "Beauty of Japan" becomes the "Beauty of the World"

The casual beauty of everyday lives of ordinary townspeople is expressed in art like ukiyo-e (colored woodblock prints in the Edo period). The compositions and colors of such ukiyo-e prints had significant impact on several important impressionist painters, including Claude Monet and Vincent van Gogh, and other painters influenced by Japonism. They say that the paintings of such impressionists were collected even more in the US than in France. This page shows the story of a "samurai" in the Meiji and Taisho Eras, who was active in the US at that time, and played an important part getting the beauty of Japanese ceramics, kakemono (scrolls), as well as ukiyo-e", accepted around the world. He was also involved in international expositions and exhibitions overseas and national industrial exhibitions in Japan, desiring industrial development with the creation of the Beauty of Japan, and the establishment of a national museum.

Hiromichi Shugio (Shigyo) (1853 – 1927)

Hiromichi Shugio was born in 1853 to the samurai family of the Saga Domain. He was recommended by the administration of the Saga Domain, and entered Daigaku Nanko (Tokyo Imperial University). After studying in the US, he served in the Ministry of Foreign Affairs of Japan and worked in the Japanese Consulate in Xiamen in the Empire of China. In 1877, he was appointed as the first branch manager of Mitsui Co., Ltd. in Hong Kong. In 1880, he changed jobs and started working for Kiryu Kosho Kaisha's New York Branch, appointed as branch manager later on. This company was established to export and promote Japanese crafts. In 1883, he was involved in the Boston World Exposition business in the US as the acting chairman of the exhibiters. Afterward, he participated in many fairs and exhibitions. Kiryu Kosho Kaisha could not meet consumer demand in Europe, and as a result dissolved in 1891.

In 1897, Shugio opened a fine art shop "Sanshodo" on 5th Avenue in New York.

While he was running business, in 1880, he joined "The Tile Club", "The Century Association" and "The Aldine Club" where printers, sculptors, musicians, architects, and artists in New York, gathered together; and "The Japan Society, London", and "The Caxton Club" that dispersed fine art. In 1889, he organized an ukiyo-e exhibition at "The Grolier Club", held for the first time in the US. At a special sale of ukiyo-e prints in 1896, he gave commentaries for each work of ukiyo-e artists including Harunobu Suzuki in the catalogue, with which he developed something new in the ukiyo-e business.

He associated with many US artists in such clubs, and seemed to be influenced by the spirit of artists pursuing ultimate beauty. He had a life-long interest in fine art, from simple craft products to ukiyo-e, ceramics, and kakemono (scrolls). At the same time he was involved in the World Exposition, exhibitions, and fairs through his business, and promoted his business for Japan's industrial development and to promote the beauty of Japan, in particular

His interest in beauty is understandable as he himself was a collector of ukiyo-e. He belonged to the Japan Ukiyo-e Association, and was later listed as "Maegashira" (senior grade) in the "East Side" in the ranking list of refined aficionados of ukiyo-e of all ages and countries (similar to ranks in sumo wrestling).

After that, he expressed his views on ukiyo-e in "The Art of Japan" in English in 1915, which was an excellent text.

He wrote "The creation of this ukivo-e was the result of our common people's protest against the old aristocratic art, and we might say that it was the artistic declaration of independence in Japan. It has done more toward educating our people and in spreading the artistic taste among them by illustrating our histories, novels, poems, romances, books of travel, and it has at the same time helped in improving our art of color printing, which gave to us the means and pleasure of enjoying our pictures in a cheaper form". Perhaps, in such ukiyo-e art, painters of the impressionist school felt the attractive freshness by intuition and found

Speaking of ukiyo-e, the ukiyo-e collection of Frank Lloyd Wright (1867 - 1959) who designed the former Imperial Hotel building, is very famous. He asked Shugio to collect many ukiyo-e prints. These ukiyo-e prints are now owned by the Museum of Fine Arts Boston in its collection.

According to Shugio's letter to Shigenobu Okuma (1838 - 1922) left in Waseda University. he was living in the house addressed 1-5, Iigura-machi, Azabu-ku (present Azabudai 1-chome) from about 1898 to his later years. Based on the fact that Shugio was a close friend of Frank Lloyd Wright and that Toson Shimazaki (1872 - 1943) wrote that there was a house designed by Wright, located near Gangizaka slope and on the same side of Taishido, in his essay, "Iigura Fukin" (Around Iigura area) in 1930, it is reported that the building (built in 1921) separate from the main building in Shugio Family House premises, was surely designed by Wright. I visited IIgura-machi myself, but unfortunately, I could not find any photos of those days.

Shugio was also a collector of classic books. He made some ownership stamps. He also made a Western-style bookplate to be attached to the rear side of the cover. The bookplate is the same as the ownership stamp. However, the history of bookplate goes back to the 15th century and perhaps it means "Exlibris" (from the book owned by ~), in Latin.

The features of bookplate are that names, some favorite words, and a brief can be written on it. They can be made of copper, wood, and stone, and have high artistic value. Shugio has a Japanese style bookplate with falling Sakurafubuki' that means shower of cherry blos-

Bookplate with "Shower of Cherry Blossoms" Size: About 3cm x 3cm







Seal Impressions of and "Shugio Zosho

Shugio seems a rather witty person to have used the distinctive bookplate feature for an ownership stamp. Around 1898, he was living in ligura-machi and decided to use letters from the phrase "Shouka Suiryu Dokoro" (a place with water running under pine trees) for his ownership stamp, perhaps in reference to his house being at the middle of a slope from three directions: From the front, liguramamianacho and Gangizaka Ue, and in the rear the verdant Nishikubo Hachiman Shrine. If correct, Shugio was also a humorist. A classic book collection in Waseda University Library, which was owned by Shugio, has a "Shouka Suiryu Dokoro" or "Shoka Suiryu Dokoro Zosho" ownership mark.

World Expositions in Various Countries

Around 1890, W. E. Griffis (1843 - 1928), E. F. Fenollosa (1853 - 1908), a philosopher, P. L. Hearn (1850 - 1904), Japan researcher, and E. S. Morse (1838 - 1925), a zoologist, all of whom lectured at one time or another at the Tokyo Imperial University, wrote articles about daily life and fine art in Japan for US magazines. This helped to foster the development of interest in Japan

Around this time, the craft products export business was growing. Two important companies, Samurai Shokai in Yokohama and Yamanaka Shokai, an antiques dealer in Kyoto, started an export business to the US. Bunkyo Matsuki also became well known for ukiyo-e and Morimura-gumi for ceramics sales. Also, Kiryu Kosho Kaisha started their world export business, and Tadamasa Hayashi started a vigorous antique dealership in Paris. Later, they were told that they were responsible for the flow of Japanese art out from Japan. Shugio was involved in various expositions, exhibitions, and fairs in and out of Japan through his busi-

Hiromichi Shugio was first appointed as a juror for the Industry and Fine Art Section of the 3rd National Industrial Exhibition in 1890. He was then appointed as a secretary and manager of the Foreign Affairs Section. Following that, he became an official of the Sonin rank, and a senior official in the 5th National Industrial Exhibition. He was again later appointed as a juror for the Taisho Exhibition. Between 1893 and 1915, Shugio served as a juror for fine art in the "World's Columbian Exposition". At the same time, he accepted the request of the US organizer to be an international juror for pictures and woodblock printing. He was appointed as a secretary for the "Universal Exposition in Paris"; a secretary for the "Louisiana Purchase Exposition, St. Louis in 1904"; a chief councilor for metal-works, ceramics, and Japanese lacquered works in the Fine Art Section for the Japan British Exhibition in London; and a councilor in the "Panama-Pacific International Exposition" in San Francisco in 1915. In this exhibition in San Francisco, he was also asked to be a juror for the art and sculpture section by the US organizer.

While Shugio was involved in many expositions and exhibitions, in 1890 he wrote "Fragmentary Notes on Japanese Ceramics" in English for "The Curio" magazine in the US. He also compiled and edited the catalogue for Western watercolor drawings and oil paintings, and a Japanese ceramics collection for an American art collector in 1893. In the catalogue, he wrote "Nippon Tojiki Joron" (Introduction of Japanese Ceramics), which then gained popularity. In 1910, he also wrote "Japanese Art and Artists of Today (II): Ceramic Artists" in the British "The Studio" magazine, with photos of a large pot. Shugio came from Saga Prefecture, famous for ceramics, so he made great efforts to promote ceramics. Also, around 1899, he completed seven volumes of "Japanese Art Folio" where he included descriptions of artists, art works and their owners and photos of the kakemomo (scrolls), including "Mouko Zu" (drawing of a wild tiger) by Oukyo Maruyama, and more. Afterward he sold them at art book special sales in "The Caxton Club". He successfully spread the beauty of Japan in the

In Japan, he focused on the importance of design, and explained in "Zuan Fukyu no Hoho" (Methods for spreading Design Creation) in 1902 that it would be better to teach design for fine art and craft products as early as elementary or junior high school, so that future designers can easily respond to demand for art and products

Shugio recalled his efforts at various World Exhibitions including "the World's Columbian Exposition", "the Universal Exposition in Paris", "the Louisiana Purchase Exposition, St. Louis in 1904", and "the Japan British Exhibition in London", and how world exhibitions help to develop economies the local cities as well as promote friendship. He did research on how to help exhibition visitors understand the essence of civilization in Japan through the Japanese exhibits. He also found ways for Japanese to have confidence in their art and culture, so that exhibits could be advantageous to both Japanese exhibiters and visitors. He did so in the hope that these exhibitions could be good chances for business development. When the Japan Exposition was still in the planning stage, Shugio suggested that "a museum ought to be constructed for permanent use, and it should be converted to a National Museum when the exposition closes".

Shugio desired the spread and preservation of Japanese art in and out of Japan, and was decorated with the Fifth Class Order of the Sacred Treasure.

Hiromichi Shugio did not say what happened in his business to any of his family members. He was a reticent and quiet character, and loved his cat most of all. He was always helpful to others his whole life long, mindful of one of Saga Hagakure's vows: "Dai-Ji Hi-Shin" (the spirit of encouragement and consideration).

(Titles omitted)

References

"Shugio Hiromichi Nenpu" (Hiromichi Shugio's Chronological Record) edited by Ippei Shigyo, revised and enlarged in 2012,

Miyako Hada "America no Japonism - Nichibei Bunka Koryu no Ayumi to Shirarezaru Ijin: Shugio Hiromichi" (Japonism in America - History of Japan-America Cultural Exchange and Unknown Great Person, Hiromichi Shugio) The 2nd Hatakeyama Open Simposium Report published by Society for the Study of Japonism

Hiromichi Shugio "A10110074800", owned by Japan Center for Asian Historical Records, National Archives of Japan

The Art of Japan by H.Shugio in ChapterXX p95-p101 Vol.1 Catalogue Deluxe of The Department of Fine Arts Panama-Pacific International Exposition edited by John E.D.Trask & J.Nilsen Laurvik 1915

"Nihon Saisho no Geijututeki Shohyo" (Japan's First Artistic Bookplate)" Book No. 3 in the Volume No. 55, written by Cliff Parfit and published by THE NIPPON KOSHO TSUSHIN

"Nihon ni okeru Zoshohyo no Reimei-ki: Watashi to Zoshohyo" (The Dawn of Bookplates in Japan: Me and Bookplate) written by Shiho Katsuragi

Japan Exlibris Journal Book No. 24

Japan for Frank Lloyd Wright by Masami Tanigawa, published by Kobunsha Co., Ltd

"ligura Fukin" (Around ligura) written by Toson Shimazaki in the Complete Works of Toson Shimazaki, Volume No. 11 Chikuma

Note by H. Shugio in Catalogue of An Exhibition of Japanese Prints The Grolier Club 1896 Official Catalogue of Foreign Exhibition Boston compiled by C.N. Norton, Secretary 1883

Fragmentary Notes on Japanese Ceramics by H. Shugio in The Curio Sept.& Dec.1887

Catalogue of Collection of Oil painting and Water-color drawings by American and European artists and of Oriental Art Objects belonging to T E. Waggaman compiled & edited by H. Shugio 1893

Japanese Art and Artists of Today[II]: Ceramics Artists by H. Shugio in The No.210 Sept.1910 "Zuan Fukyu no Hoho" (methods for spreading design creation) in "Design (2)" written by Hiromichi Shugio in February 1902

"Hakuran-kai wo Doki toshite, Hatten seru Jitsurei" (Actual Example of Development of Exhibitions as an Inducement) by Hiro-michi Shugio, published by Jitsugyo no Nihon Sha Ltd., No. 7 in Volume No. 17

"Nihon Dai Hakurankai ni taisuru Kibo" (Hope for Japan Exposition) Shin Jidai No. 1 in Volume No. 1 in January 1908 Preface by Marques Shigenobu Okuma owned by "Hagakure: Kirishima Rongosho", published by Hagakure Memorial Press

Materials/Cooperation

Sosyu Shigyo, Director of Memorial Gallery of Toshima Yasumasa and President of BIOTEC Co., Ltd.

Mr. Toru Kobayashi, President of the ligura-machi Town Association, guided me around ligura-machi.

Yumiko Fusegi, Management Chief of Memorial Gallery of Toshima Yasumasa

Misaki Abe, Curetor of Memorial Gallery of Toshima Yasumasa Mr. Sosyu Shigyo is a grandson of Hiromichi Shugio, who told me all about Hiromichi Shugio's personal character, the chronological record, the bookplates, and more. He provided me with invaluable materials that were very helpful.



Mr. Sosyu Shigyo, Director of Memorial Gallery of Toshima Yasumasa



2015 Minato City Disaster Preparedness Drills will be conducted (Azabu Site).

- Raising Awareness / Building Up "Self-Help" and "Community Cooperation"! -

Date and Time Oct. 18 (Sun), 2015; 9:30 a.m. – 11:30a.m. (will proceed in light rain)

Site

Minato City Roppongi Junior High School Ground and Gymnasium

* Participants will receive a commemorative disaster preparedness-related gift (limited number available).

Main **Drills**

Disaster Preparedness Drill Tour for Foreign Residents

In order to raise self-help awareness for foreign nationals living in the Azabu District, a disaster preparedness drill tour accompanied by English-language interpreters and Ward offices staff members will be conducted (advance application required).

Lifeline Operators' Disaster Preparedness Exhibition

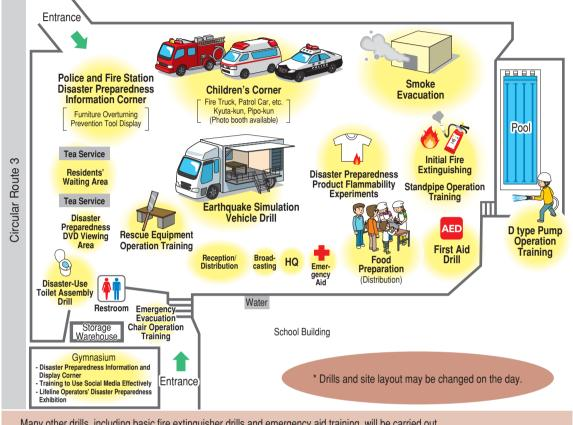
Lifeline operators and private enterprises are invited to share various exhibits related to disaster prevention and goods for public awareness.

Training to Use Social Media Effectively

This training is for how to properly use social media, such as

After how to register and operate the service is explained, the participants will mainly practice sending out confirmed information. Training will also be held on how to use the Minato Disaster Prevention App. In this fiscal year, drills conducted on the school grounds will be accessible through Twitter.





Many other drills, including basic fire extinguisher drills and emergency aid training, will be carried out. In disasters like earthquakes, "self-help" for survival and "community cooperation" are essential. We strongly recommend that you participate in these Minato City Disaster Preparedness Drills to gain the necessary knowledge and enhance individual disaster preparedness awareness for a future large earthquake that could directly hit the Tokyo area

Inquiries: Collaboration Project Subsection, Collaboration Project Section, Azabu Regional City Office

Tel: 03-5114-8802

Disaster Preparedness Drill Tour for Foreign Residents

"If a large earthquake hits our area, what should I do?" "I want to know how I can regularly prepare to minimize damage!" In order to alleviate these concerns about natural disasters, a guided tour with English-language interpreters will be provided for those with limited Japanese language ability during the Minato City Disaster Preparedness Drills (AZABU site). Foreign nationals are invited to come and share information and knowledge about disaster preparedness with other Azabu residents, so that everyone can be prepared for an emergency.

Contents (planned) Earthquake Simulation Vehicle Drill, Smoke Evacuation, Emergency Aid, Basic Fire Extinguishing, Food Preparation (tasting included), Rescue Equipment Operation Training, Disaster Preparedness Information Corner, etc.

* Participants will receive a commemorative disaster preparedness-related gift.

Admission Free (Advance application is required)

Application Deadline Oct. 6 (Tue), 2015

How to Apply Please call or fax, providing the following information: (1) your name: (2) your address; (3) your telephone number; (4) Japanese level; (5) any other special notes

Tel: Minato Call (City Information Service): 03-5472-3710 (English language service provided)

Telephone Acceptable Time Period: (9:00am to 17:00pm)

Fax: 03-3583-3782 Azabu Regional City Office (Applications in English are acceptable).

Earthquake Preparedness Workshop for International Families

The Minato City Gender Equality Center "Libra" will present Earthquake Preparedness Workshop for foreign nationals. This will be a great opportunity to learn together with your family how to be prepared to respond to earthquakes. Workshop will be conducted in English by members of WaNavi Japan. http://jp.wanavi.org/

Eligibility: People who live, work or study in Minato City and their family

Date and Time: October 29 (Thu), 2015 10:00am-0:30pm

Site: Gender Equality Center "Libra", 2F Minato Park Shibaura, 1-16-1 Shibaura

Admission: Free

Capacity: 25 people (application required)

Overview: 7 steps to empower yourself: 1. Know How to React To Earthquakes, 2. Acquire Earthquake Literacy, 3. Collect Information, 4. Get Connected with Your Loved Ones, 5. Understand Hazards and Evacuation Shelters/Areas in Your Neighborhood, 6. Earthquake Proof Your Home, 7. Prepare Your Emergency Kit

Application and Inquiries: (via email only)

Gender Equality Center libra@career-rise.co.jp

To apply the workshop, send email to us with the title "10/29 EPW" and following details: your name, address, phone number, nationality, other applicants' name and children's age (if any).



Information from the Azabu Police Station

Beware of Benefit Remittance Fraud!

Local governments will continue to provide "Temporary Welfare Benefits" (Simple Benefit Payment Measures) and "Temporary Welfare Benefits and Temporary Special Benefits for Households with Children" in FY2015 as well (Period of time as of yet undetermined).

As a result, there is a danger of becoming a victim of "remittance fraud," or of receiving "suspicions telephone calls soliciting personal information." Please be careful.

- No staff member of any government or municipal office, such as a city office, will ever ask you to use an ATM to pay for benefits (refunds).
- No staff member of any government or municipal office, such as a city office, will ever ask you for the bank transfer of a commission fee, etc.
- No staff member of any government or municipal office, such as a city office, will ever ask you your personal information, including household structure or bank account numbers, etc., for the purpose of benefit or pension payment.
- * Should you receive any telephone calls regarding "benefit payment procedure through ATM" or "personal information investigation" from a person who introduces themselves as a staff member of government or municipal offices, such as a city office, report it to the police without delay.

Inquiries: Crime Prevention Measures Office, Azabu Police Station Tel: 03-3479-0110, ex. 2162



"Azabu dori Ave." was selected as the nickname for rokyo wiunicipal Road No. 415 (stretching from Roppongi Itchome to Minami-azabu 2-chome on the Tokyo Municipal Road Takanawa-Azabu line) by the "Council for Nicknaming Tokyo Municipal Road No. 415 'Azabu dori Ave.".

The "Council for Nicknaming Tokyo Municipal Road No. 415 'Azabu dori Ave." consists of 15 town associations located along the road, as well as 4 local store associations, City Assembly members and Metropolitan Assembly members.



Unveiling ceremony

The road signs have been set up at three locations, including the Azabujuban Avenue sidewalk entrance (1-1 Azabujuban, Minato City), as of March 30 (Mon), 2015. Taking this as an opportunity, the Council organized and held an unveiling ceremony. The Mayor of Minato City attended as a guest.

Inquiries: Community Development Support Subsection, Collaboration Project Section, Azabu Regional City Office Tel: 03-5114-8815

Information from Azabu Regional City Office



Eleven Regional Projects are Being Conducted Based on the Minato City Basic Plan/Azabu Regional Plan (FY2015–FY2020)

An International Resident-Oriented Cultural City: Safe, Livable and Peaceful (Aiming for an "AZABU" That Connects Both Regions and the World)

What is the Azabu Regional Plan?

The Azabu Regional Plan has an initial halfterm of three years. Its activities are to be undertaken independently by the Azabu Area, and are designed with a focus on local projects. The Plan incorporates measures for resolving local issues and further enhancing the appeal of the Azabu area while optimizing the district's special features.



Local Projects

These projects are to be formulated as part of a three-year plan based on the issues and special characteristics of the district. with the objectives of the projects made clear.

Minato City Basic Plan/Azabu Regional Basic Plan (FY2015–FY2020)

1 The Roppongi Safety and Peace of Mind Project (Collaboration Project Section)

This project is has been established in order to keep everyone informed and to spread awareness of the local rules,

the "Roppongi Charter for Safety and Peace of Mind," developed with the cooperation and collaboration of local town associations, residents' associations, store associations and businesses.

	FY2015	FY2016	FY2017	Total
Operating Cost (Unit: 1,000 yen)	2,294	3,710	3,400	9,404

2 Disaster Mitigation Network Project (City Development Coordination Subsection)

The supporting and fostering of the construction of a network aimed at enabling smooth collaboration between businesses, disaster-prevention residents' organizations and the administration, etc.

	FY2015	FY2016	FY2017	Total
Operating Cost (Unit: 1,000 yen)	3,003	3,140	3,140	9,283

3 Everyone Ekotto Project (City Development Coordination Subsection)

Creating opportunities to "See," "Learn" and "Experience" in cooperation with businesses and regional organizations, etc., so that children in the region can develop a love for nature and wildlife.

	FY2015	FY2016	FY2017	Total
Operating Cost (Unit: 1,000 yen)	605	820	820	2,245

4 The Azabu Future Photo Studio (Collaboration Project Section)

In addition to collecting old photos of the Azabu area, the Studio also takes photos at fixed locations in order to preserve and disseminate the history and culture of the Azabu area through panel exhibitions and the Internet.

	FY2015	FY2016	FY2017	Total
Operating Cost (Unit: 1,000 yen)	4,056	4,680	4,900	13,636

5 Azabu International Fureai Project (Collaboration Project Section)

Conducting a variety of meetings with foreigners living in or visiting the Azabu region in collaboration with Embassies, Universities, Colleges and related organizations in the area in order to enhance the attractiveness of Azabu.

	FY2015	FY2016	FY2017	Total
Operating Cost (Unit: 1,000 yen)	3,394	3,400	3,400	10,194

6 Azabu Festival (General Administration Section)

Creating opportunities for people living in the city to get involved in the community by holding local festivals and events in cooperation with residents.

	FY2015	FY2016	FY2017	Total
Operating Cost (Unit: 1,000 yen)	6,994	7,000	7,000	20,994

7 Azabu Regional Power Revitalization Project (Collaboration Project Section) New Project

Promoting attractive community development through human resources. We foster the development of children

as our future leaders. Relationships in the com-FY2015 FY2016 FY2017 Total munity are reinforced through inter-generational **Operating Cost** exchanges between children and the elderly and 3,418 4,340 4,340 12.098 (Unit: 1,000 yen) information sharing with various organizations.

8 Area Exchange Project (General Administration Section)

Collaborative projects with nearby cities continue to be conducted by Azabu area people through indirect support. In addition, more opportunities are being made available for Minato

)-		FY2015	FY2016	FY2017	Total
e)- (Operating Cost (Unit: 1,000 yen)	2,914	4,500	4,500	11,914

citizens who have fewer chances to participate in community activities to join in exchange activities developed by people in the district. Exchange events using residents' collaboration spaces and local fairs are also being planned in cooperation with Minato citizens.

9 Regional Salon (Chocotto Tachiyori Cafe) (Residents Support Section)

Providing a place where the elderly can meet together and continue to learn so that they don't become isolated despite having lived in the area for a long time. The Salon contributes to an ac-

	FY2015	FY2016	FY2017	Total
Operating Cost (Unit: 1,000 yen)	3,401	3,432	3,432	10,265

tive lifestyle and peace of mind. In addition, local volunteers are encouraged to participate and a framework to assist local people in supporting each other has also been established.

10 Toy Library (General Administration Section)

In order to provide and distribute high-quality toys for infants as a part of the child-rearing support project, a toy rental service has been created. Lectures on child rearing, selecting toys for your children and other topics are also held.

	FY2015	FY2016	FY2017	Total
Operating Cost (Unit: 1,000 yen)	494	494	494	1,482

11 Azabu Master Club (Collaboration Project Section)

Developing a resource of people able to take charge of activities for the enhancement of the attractiveness of the

Azabu area. The discovery and support of such people is an ongoing part of this project. Furthermore, we provide them with assistance so that they may develop further voluntary activities.

	FY2015	FY2016	FY2017	Total
Operating Cost (Unit: 1,000 yen)	7,092	7,223	7,223	21,538

Inquiries: Community Policy Subsection, Collaboration Project Section, Azabu Regional City Office Tel: 03-5114-8812

Information from the Metropolitan Tax Office

Payment by Credit Card is Now Accepted for Fixed Assets Tax and City Planning Tax! (Within 23 Wards)

The number of tax items that can be paid by credit card has increased since 2015. Fixed Assets Tax and City Planning Tax can now also be paid by credit card. Access the dedicated web site("Metropolitan Tax Payment by Credit Card") using your PC or mobile phone in order to pay these taxes. This web site is very convenient because you can access the site in order to pay your taxes home or away without worrying about the time.

For more information, access the "Payment by Credit Card" web site (https://zei.tokyo)

Notification about the Relief Measure for Fixed Assets Tax and City Planning Tax in FY 2015 (Within the 23 Wards)

- 1. Reduction measure lowering the upper charge limit of the Fixed Assets Tax/City Planning Tax for commercial areas. etc.
- 2. Tax Exemption from Fixed Assets Tax/City Planning Tax for small plots of non-residential land
- 3. Relief Measure for the City Planning Tax for small residential land will continue through FY2015. For more information, refer to our web site, or contact the office listed below

Inquiries (exclusively about real estate in Minato Ward): Fixes Asset Section, Minato Metropolitan Taxation Office Tel:03-5549-3800 (Rep.)

Information from the Azabu Fire Station

Have You Taken Any Measures for Preventing the Collapse or Sudden Shifting of Furniture During an Earthquake?

In Tokyo, thirty-two cases of fire occurred following the Great East Japan Earthquake. Many of them were caused by falling or shifting furniture. Fallen furniture can cause injury, fires, or people becoming trapped in buildings.

Take furniture-tipping prevention measures, such as attaching your furniture to walls, floors, etc., or carefully arrange the furniture in your home or office in order to avoid injury.

Examples of how fires have been started in the past

- A bookshelf tipped over, causing a book to fall onto an electric stove.
- A desk lamp fell onto a mat, also causing a fire.

Evacuation obstacles

Fallen furniture, etc., can block evacuation routes. Should this happen, you would be unable to escape your home or office. If a fire broke out nearby, what would happen?

For more information, access the Tokyo Fire Department web site. Inquiries: Chiiki Bosai Section, Azabu Fire Station Tel: 03-3470-0119



Please send us your comments or requests regarding



Please send your application with your address, name, occupation (school name), telephone number, and the reason why you are interested (in Japanese or English, format and number of letters are not limited), and deliver directly, mail, or fax to the following address: Collaboration Project Section, Azabu Regional City Office, 5-16-45, Roppongi, Minato City, Tokyo (106-8515).

● Tel: 03-5114-8802 ● Fax: 03-3583-3782

We Are **Looking For Editorial** Staff

You can also access this newsletter from the Minato City web site.



AZABU

●Locations of the Newsletter: Roppong 1 chome, Roppongi, Hiroo and Azabu Juban subway stations, Minato City Community Bus (Chii Bus), Minato Library, Azabu Library, Mina-mi-Azabu Iki-Iki Plaza, Nishi-Azabu, Iki-Iki Plaza, Iigura Iki-Iki Plaza, Azabu Civic Center, Azabu Regional City Office, etc.

tographs from this newsletter is prohibited

Chief Aki Tanaka Sub Chief Yukiko Takavanagi Kyoko Ideishi Staff Yoshie Osawa Kumiko Omura

Keiko Orito

Yasuhiro Tanaka

Shusuke Terac Ryozo Yamashita Hisayoshi Watanahe

Editor's Note

I participated in the data collection for the creation of "Disaster Measures in the Region." First, the staff at the Azabu Regional City Office gave me an explanation of the "Disaster Prevention Map." Their explanation related to the "2013 Revised Edition" of the map, and I had only an old edition. Therefore, at least initially, I was unable to understand their explanations clearly. We then left the City Office in order to observe the assembly of the various disaster facilities. I noticed the round iron manhole covers embedded in the road and the iron benches. I was very surprised to see these benches, which looked at first just like ordinary park benches, be converted into disaster facilities under the hands of the Minato City staff members. I would like to express my gratitude for the efforts of the staff members and their devotion.

The original article is written in Japanese

"Minato Call" information service.

Minato call is a city information service about services provided by City Hall, facility guide, event information, etc., available from 7:00am to 11:00pm everyday.

* English speakers are also available.

Minato Call:

Tel: 03-5472-3710 Fax: 03-5777-8752 E-mail: info@minato.call-center.jp

